

6 February 2024

### ASX ANNOUNCEMENT

## THETA GOLD MINES PRESENTATION – CAPE TOWN MINING CONVENTION - INDABA 2024

Theta Gold Mines Limited ("**Theta Gold**" or the "**Company**") (ASX: TGM) hereby attaches a Presentation which was provided by Theta Gold's Chairman, Bill Guy at the 121 Mining Investment Conference on 5 and 6 February 2024 as part of the 2024 Indaba Mining Conference held in Cape Town, South Africa.

### [ENDS]

This announcement was approved for release by Theta Gold Mines Limited's Board.

For more information, please visit <u>www.thetagoldmines.com</u>or contact: Bill Guy, Chairman Theta Gold Mines Limited T: + 61 2 8046 7584 E: billg@thetagoldmines.com

### **Investor Relations**

Australia: Ben Jarvis, Six Degrees Investor Relations: +61 (0) 413 150 448

Webpage: www.thetagoldmines.com

https://twitter.com/ThetaGoldMines

https://www.linkedin.com/company/thetagoldmines/

### ABOUT THETA GOLD MINES LIMITED

Theta Gold Mines Limited (ASX: TGM | OTCQB: TGMGF) is a gold development company that holds a range of prospective gold assets in a world-renowned South African gold mining region. These assets include several surface and near-surface high-grade gold projects which provide cost advantages relative to other gold producers in the region.

Theta Gold's core project is located next to the historical gold mining town of Pilgrim's Rest, in Mpumalanga Province, some 370km northeast of Johannesburg by road or 95km north of Nelspruit (Capital City of Mpumalanga Province).

Following small scale production from 2011 – 2015, the Company is currently focussing on the construction and financing of a new gold processing plant within its approved footprint at the TGME plant. The company has completed a FS in July 2022 for the first four mines Beta, CDM, Frankfort and Rietfontein (TGME Underground Project). The Base Case LOM plan will comprise a 12.9-year mining operation starting in 2023 and delivering production of 1.24 million ounces of contained gold.

The estimated development capital or peak funding requirement is USD77 million (AUD102 million), with the Project forecast to generate a pre-tax NPV10% of USD324 million (AUD432 million) and pretax Internal Rate of Return (IRR) of 65% at the forecast gold price of averaging USD1,642/oz over the LOM. The Company aims to build a solid production platform to over next 5 years to 160kozpa based primarily around shallow, open-pit or adit-entry shallow underground hard rock mining sources. Theta Gold has access to over 43 historical mines and prospect areas that can be accessed and explored, with over 6.7Moz of historical production recorded.

Theta Gold holds 100% issued capital of its South African subsidiary, Theta Gold SA (Pty) Ltd ("TGSA"). TGSA holds a 74% shareholding in both Transvaal Gold Mining Estates Limited ("TGME") and Sabie Mines (Pty) Ltd ("Sabie Mines"). The balance of shareholding is held by Black Economic Empowerment ("BEE") entities. The South African Mining Charter requires a minimum of 26% meaningful economic participation by the historically disadvantaged South Africans ("HDSAs"). The BEE shareholding in TGME and Sabie Mines is comprised of a combination of local community trusts, an employee trust and a strategic entrepreneurial partner.





FS to recover 1.08Moz Au over 12.9 years LOM at TGME underground mine.



# THETA GOLDMINES LIMITED INDABA PRESENTATION February 2024

# Disclaimer



## FORWARD LOOKING AND CAUTIONARY STATEMENTS

This presentation may refer to the intention of Theta Gold Mines regarding estimates or future events which could be considered forward looking statements. Forward looking statements are typically preceded by words such as "Forecast", "Planned", "Expected", "Intends", "Potential", "Conceptual", "Believes", "Anticipates", "Predicted", "Estimated" or similar expressions. Forward looking statements, opinions and estimates included in this announcement are based on assumptions and contingencies which are subject to change without notice, and may be influenced by such factors including but not limited to funding availability, market-related forces (commodity prices, exchange rates, stock market indices and the like) and political, environmental or economic events (including government or community issues, land owners, global or systemic events). Forward looking statements are provided as a general reflection of the intention of the Company as at the date of release of the document, however are subject to change without notice, and at any time. Future events are subject to risks and uncertainties, and as such results. performance and achievements may in fact differ from those referred to in this announcement. Mining, by its nature, and related activities including mineral exploration, are subject to a large number of variables and risks, many of which cannot be adequately addressed, or be expected to be assessed, in this document. Work contained within or referenced in this report may contain incorrect statements, errors, miscalculations, omissions and other mistakes. For this reason, any conclusions, inferences, judgments, opinions, recommendations or other interpretations either contained in this announcement, or referencing this announcement, cannot be relied upon. There can be no assurance that future results or events will be consistent with any such opinions, forecasts or estimates. The Company believes it has a reasonable basis for making the forward looking statements contained in this document, with respect to any production targets, resource statements or financial estimates, however further work to define Mineral Resources or Reserves, technical studies including feasibilities, and related investigations are required prior to commencement of mining. No liability is accepted for any loss, cost or damage suffered or incurred by the reliance on the sufficiency or completeness of the information, opinions or beliefs contained in this announcement.

The Feasibility Study referred to in this announcement is based on technical and economic assessments to support the estimation of Ore Reserves. There is no assurance that the intended development referred to will proceed as described, and will rely on access to future funding to implement. Theta Gold Mines believes it has reasonable grounds the results of the Feasibility Study. At this stage there is no guarantee that funding will be available, and investors are to be aware of any potential dilution of existing issued capital. The production targets and forward looking statements referred to are based on information available to the Company at the time of release, and should not be solely relied upon by investors when making investment decisions. Theta Gold cautions that mining and exploration are high risk, and subject to change based on new information or interpretation, commodity prices or foreign exchange rates. Actual results may differ materially from the results or production targets contained in this release. Further evaluation is required prior to a decision to conduct mining being made. The estimated Mineral Resources quoted in this release have been prepared by Competent Persons as required under the JORC Code (2012). Material assumptions and

other important information are contained in this release. The Company confirms that all material assumptions underpinning the production target, or the forecast financial information derived from the production target continue to apply and have not materially changed from that released in the definitive Feasibility Study released to ASX on 27 July 2022.

### NOTE BUSINESS ARRANGEMENT

Theta Gold Mines holds 100% issued capital of its South African subsidiary Theta Gold SA (Ptv) Ltd ("TGSA"). TGSA holds a 74% shareholding in both Transvaal Gold Mining Estates Limited ("TGME") and Sabie Mines (Pty) Ltd ("Sabie Mines"). TGME holds the various exploration and mining permits. The balance of shareholding is held by Black Economic Empowerment ("BEE") entities. The South African Mining Charter requires a minimum of 26% meaningful economic participation by the historically disadvantaged South Africans ("HDSAs"). The BEE shareholding in TGME and Sabie Mines is comprised of a combination of local community trusts, an employee trust and a strategic entrepreneurial partner.

## DISCLAIMER AND COMPETENT PERSONS STATEMENT

### DISCLAIMER

This announcement or presentation has been prepared by and issued by Theta Gold Mines Limited (ASX:TGM) to assist in informing interested parties about the Company and should not be considered as an offer or invitation to subscribe for or purchase any securities in the Company or as an inducement to make an offer or invitation with respect to those securities. No agreement to subscribe for securities in the Company will be entered into on the basis of this announcement.

This announcement or presentation may contain forward looking statements. Whilst Theta Gold Mines has no reason to believe that any such statements and projections are either false, misleading or incorrect, it does not warrant or guarantee such statements. Nothing contained in this announcement constitutes investment, legal, tax or other advice. This overview of Theta Gold Mines does not purport to be all inclusive or to contain all information which its recipients may require in order to make an informed assessment of the Company's prospects. Before making an investment decision, you should consult your professional adviser, and perform your own analysis prior to making any investment decision. To the maximum extent permitted by law, the Company makes no representation and gives no assurance, guarantee or warranty, express or implied, as to, and take no responsibility and assume no liability for. the authenticity, validity, accuracy, suitability or completeness of, or any errors in or omissions, from any information, statement or opinion contained in this announcement. This announcement contains information, ideas and analysis which are proprietary to Theta Gold.

### **COMPETENT PERSONS STATEMENT**

The information in this report relating to mineral resources and ore reserves is based on, and fairly reflects, the information and supporting documentation compiled by Mr Uwe Engelmann (BSc (Zoo. & Bot.), BSc Hons (Geol.), Pr.Sci.Nat. No. 400058/08, MGSSA), a director of Minxcon (Pty) Ltd and a member of the South African Council for Natural Scientific Professions and Mr Daniel van Heerden (B.Ing (Mining M.Com (Business Management), member of Engineering Council of South Africa (Pr.Eng. Reg. No. 20050318)), a director of Minxcon (Pty) Ltd and a fellow of the South African Institute of Mining and Metallurgy (FSAIMM Reg. No. 37309).

The original reports titled "Theta Gold Increases Mineral Resource to over 6Moz" dated 16 May 2019, "Optimised Mine Schedule for Theta Open Pit Starter Project Delivers Significant Improvements" dated 20 April 2020 and "Initial Maiden Underground Mining Reserve 419,000 oz Gold" dated 8 April 2021 were released to the Australian Securities Exchange (ASX) on those dates.

The Company confirms that all material assumptions underpinning the production target, or the forecast financial information derived from the production target continue to apply and have not materially changed from those previously released to ASX in a Feasibility Study dated 27 July 2022.

The Company confirms that:

- announcements: and

**AUTHORISATION** 

This announcement was authorised for release by the Board of Theta Gold Mines Limited.



• it is not aware of any new information or data that materially affects the information included in the ASX

 all material assumptions and technical parameters underpinning the estimates in the ASX announcements continue to apply and have not materially changed.

# **Snapshot**



Note 1. Refer ASX Release dated 27 July 2022, "Theta Gold's TGME Gold Project Confirms NPV10% of AU\$432 Million"



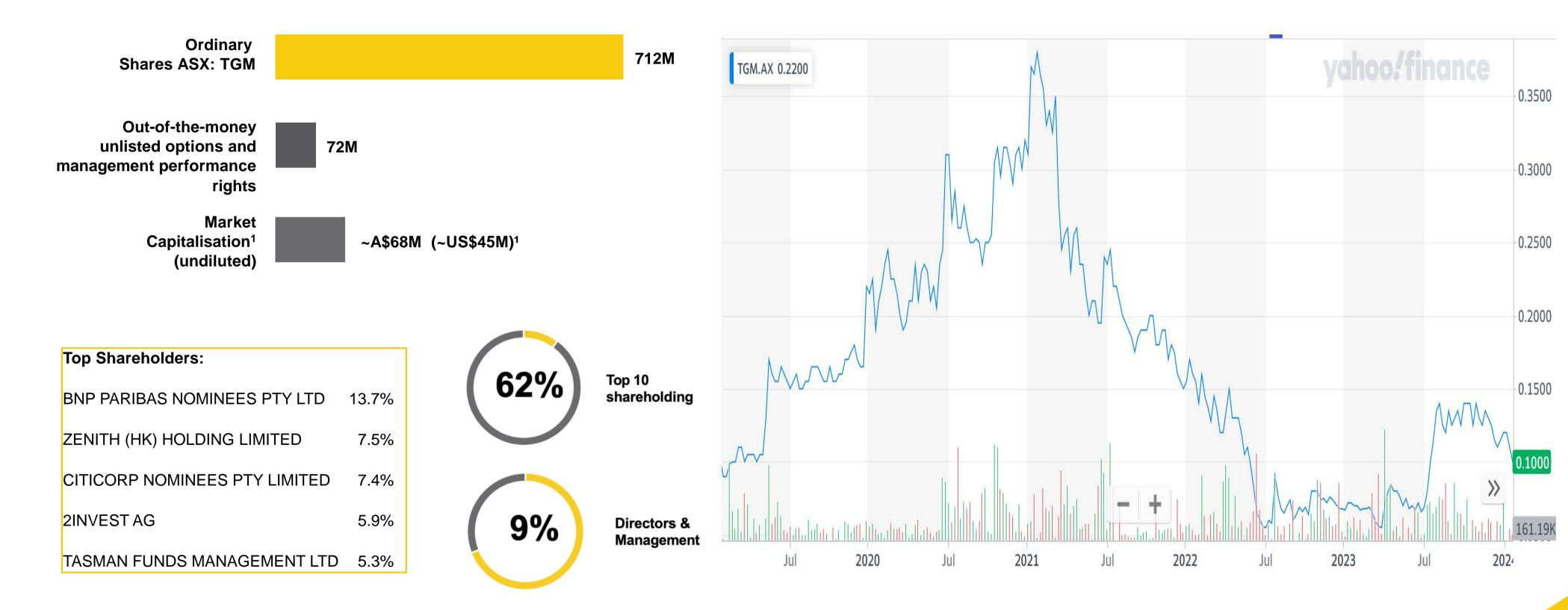
## **Reviving South Africa's first gold rush**

**334 (A\$1,112) (Bottom quartile amo** 

tions, lobbied

**Community Forums, Loca** 

# **ASX Listing**



Note: <sup>1</sup> As of 2 February 2024, using the last closing price of \$0.095 on 2 February 2024 and RBA Exchange rate of 0.6597 (AUD:USD)



## **Theta Gold expected Catalysis 2024**

- **Execution Plan Theta Underground Project** lacksquare
- **Permitting completion for Mining Right 83 (EIA)** ullet
- Completion of Sprott Streaming due diligence  $\rightarrow$  Binding Streaming Agreement
- **Commercial Bulk Sampling Metallurgical Results**  $\bullet$
- Early Cashflow Options
- Project Fully Funded
- **Final Investment Decision (FID)** ullet
- **Construction Commencement**  $\bullet$

Note: First gold produced timing will be subject to securing funding and obtaining all necessary regulatory permitting approvals. DFFE -Forestry permits for the continuation of miming are in progress – refer to ASX Release dated 18 July 202





# Theta Gold Mines – Definitive Feasibility Study

- The company's growth strategy is developed on scaling up production from 4 historic underground mines:
  - Beta, Rietfontein, Frankfort, and CDM
- As detailed in the recently released DFS
  - TGM aims to produce 1.1Moz over 12.9yr based on current Mining Inventory
  - Underground production of 540ktpa (45kt/mth)
  - **Processing 80-100koz p.a. within 3yrs**
  - Expand to 160koz p.a. within 5yrs
  - Average gold recovery of 87%
- By adopting modern mining and treatment project can achieve AISC ~USD 900+/oz
- This places it amongst the lowest cost gold producers in South Africa

✓ Note 1 Refer to 27 July 2022 ASX release Theta Gold's TGME Project DFS confirms NPV of AU\$432 Million



## DEVELOPMENT DRILL RIG

### LONG HOLE DRILL RIG

LHD







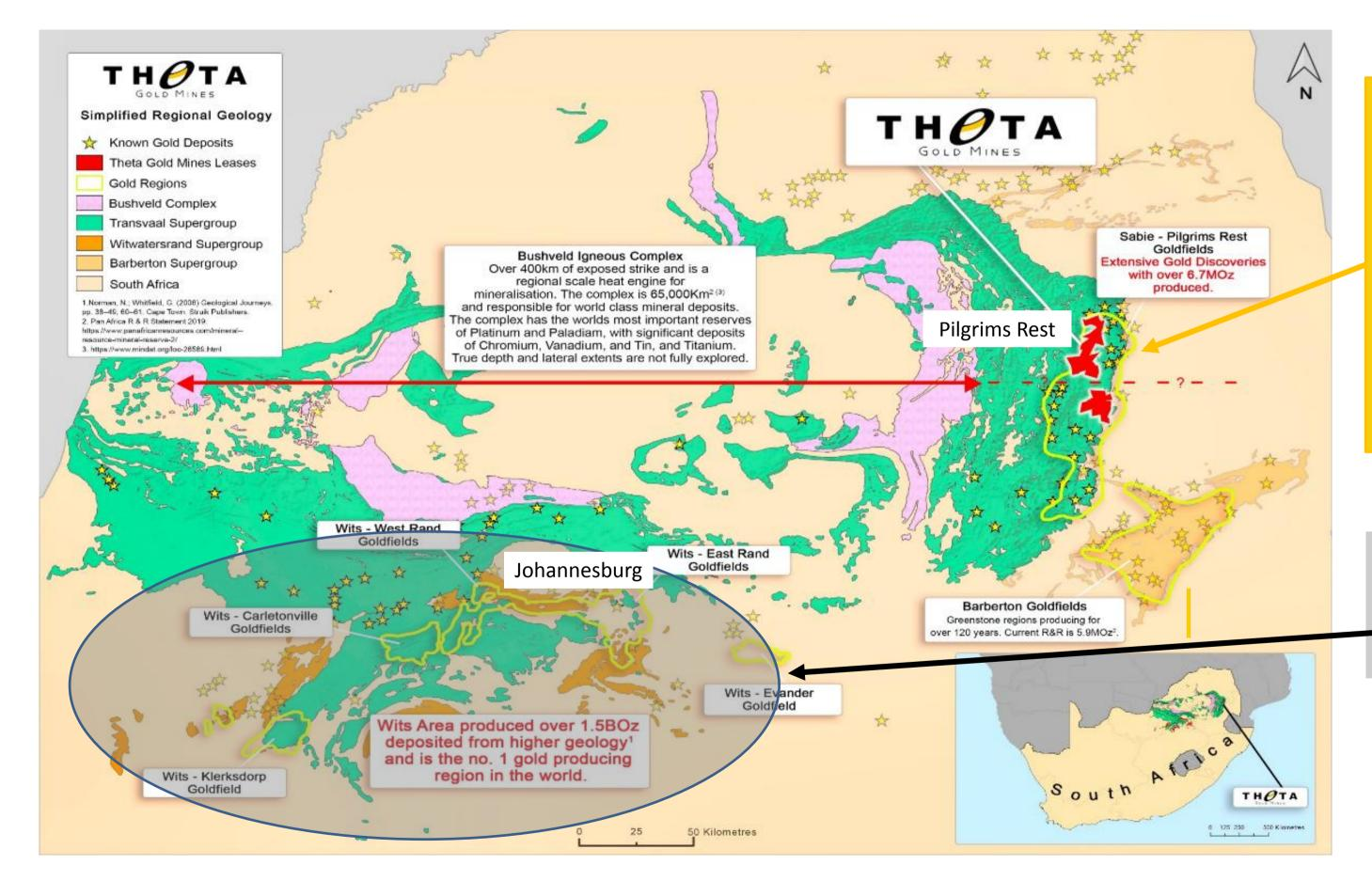


# **Theta Gold Highlights**

- High Growth Gold Investment Opportunity
  - Existing Historic Goldfield Multiple pre-developed, shallow, high grade historic gold mines ready to be brought back into production
  - Large, Growing Resource 6.1 Moz gold resource @ 4.17g/t and continuously growing, with more than 40 other existing pre-developed shallow underground mines not yet reflected in the stated resource (Underground 4.5 Mt reef grade 14.68 - 15.93g/t)
  - **Low Capital Start-up** < US\$107m capital required to reach >90koz/a within 2 years  $\bullet$
  - **Organic Growth** Self-funded expansion to >160koz within 5 years  $\bullet$
  - Lowest-Cost Quartile Producer Forecasted operating cost half the current gold price (<US\$900/oz) to become the lowest cost producer in South Africa and Australia
  - Competent Execution Team Executive team that have successfully developed and optimised many mines in South Africa and other developing countries
  - **Execution-Ready** FS completed with full front-end engineering designs (FEED)<sup>1</sup> ready for execution<sup>2</sup>
  - **Funding** Non-binding funding Term Sheet executed with Sprott Streaming and Royalty Corporation for up to US\$70m stream funding arrangement to bring the TGME Gold Project into production.
- Refer to ASX Release dated 20 June 2022 "TGME Underground Gold Update"
- Refer to ASX Release dated 27 July 2022 " Theta's TGME Project Definitive FS Confirms NPV10% of A\$432 million at US\$1,642 oz Gold price"
- 3. Refer to ASX Release dated 19 October 2022 "Theta Gold executes a A\$110m (US\$70m) non-binding funding Term Sheet with Sprott for its TGME Gold Project"



## South Africa's "Newest" Gold Field





The Transvaal Gold System sits geological on the eastern side of Bushveld Complex the largest layered igneous intrusion on earth. Our goldfield already produced ~7Moz Au since 1870s.

Theta have generated and delivered one of the largest undeveloped gold resources 6.1Moz on the ASX, a "NEW" kid on the block.

SA host the 3rd largest gold reserves in the world, mostly within this Witwatersrand gold field region (~6,000T Au)

# Key FS Takeaways<sup>1</sup>

Theta Gold Mines Limited, controls Eastern Transvaal Gold Fields, the where South Africa's gold mining industry began almost 130 years ago.

**Project Life of Mine schedule** contained Gold 1.24Moz to recover 1.08Moz.

<sup>1F</sup>Feasibility figures to refer to ASX Release dated 27 July 2022 "FS Confirms NPV<sub>10%</sub> of A\$432 million at US\$1642/oz Gold Price

<sup>2</sup>TGM is currently in discussion with debt financiers and has engaged an experienced debt advisory to assist in the negotiation of term-sheets for funding of the Project. Further equity raises are also planned to fund working capital and part of the project capital if required, which may lead to dilution to existing shareholders.

<sup>3</sup>First gold produced timing will be subject to securing funding

NVESTOR PRESENTATION | ASX : TGM | OTCQB : TGMGF

**Project Life** 12.9 years

**Payback Period** Start of Project -31 Months Start of Mining – **18 Months** 

**Pre-Tax NPV 10%** US\$324m @ Avg USD/oz \$1,642 **IRR of 65%** 

Underground ore mined 6.46Mt @ 5.95g/t Au for 1.24Moz of contained gold



**Peak Funding Requirements US\$ 77M<sup>2</sup>** 

**Metallurgical** Recovery 87%

AISC US\$788oz (Year 1-4) US\$847/oz (LOM)



**First Gold Pour<sup>3</sup>** 

Incorporating only 4 of more than 40 previously developed mines

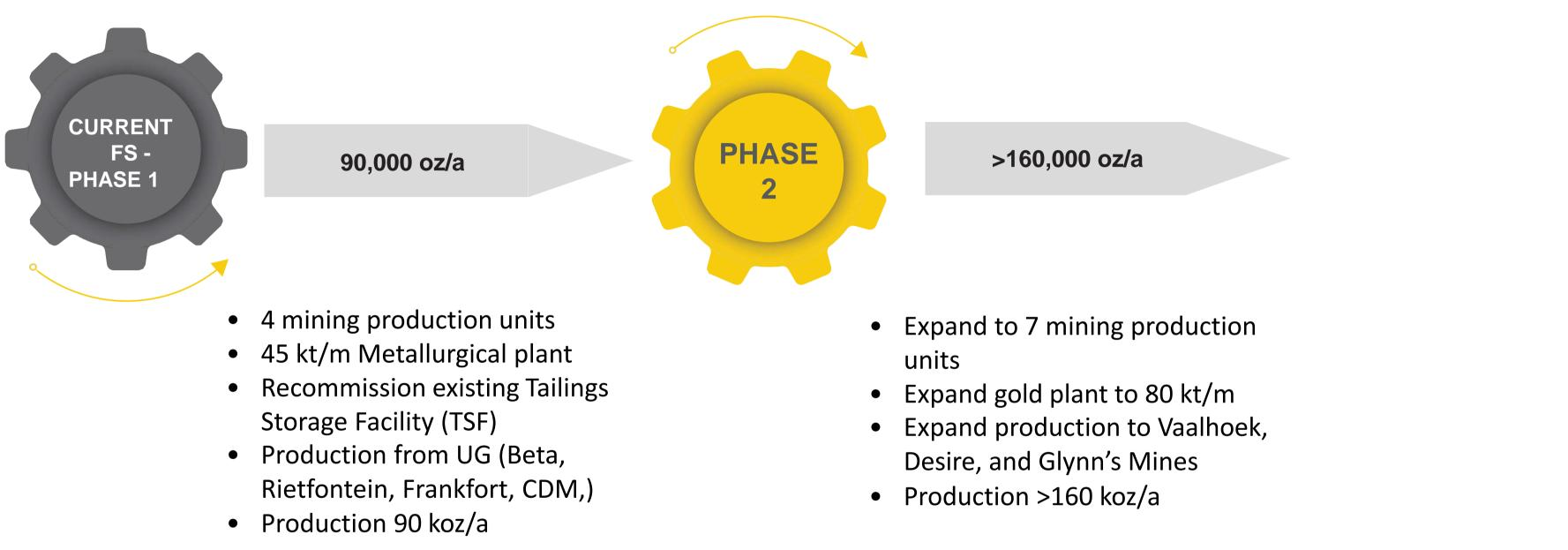
# **Getting Ready for Construction/Production - Deliverables**

- Initial startup Feasibility Study (FS) completed in July 2022<sup>1</sup> to produce 1.24Moz Gold with a FS Life of  ${}^{\bullet}$ Mine of 12.9 years.
- Streaming funding non-binding Term Sheet executed with Sprott Streaming for US\$70m (A\$110m)<sup>2</sup>, due diligence now in progress.
- Strong support from stakeholders, including local NGOs, farmers, neighboring enterprises, government departments, final Environmental Impact Assessment and Water Use License pending.
- Very significant ESG Initiatives and Coverage:
  - Environmental offsets offered with a portion of project cashflow to fund the improvement of the township, local river and general landscape, and
  - A project designed to have a very small surface footprint already existing plant zoning, existing  ${\bullet}$ TSF, designed for future underground tailings deposition, and Regular Community Forums and the long needed local jobs creations as we will be the only
  - commercial mining operator within the local area.

1. Refer to ASX Release dated 27 July 2022 "Theta's TGME Project Definitive FS Confirms NPV10% of A\$432 million at US\$1,642 oz Gold price" 2. Refer to ASX Release dated 19 October 2022 "Theta Gold executes a A\$110m (US\$70m) non-binding funding Term Sheet with Sprott for its TGME Gold Project"



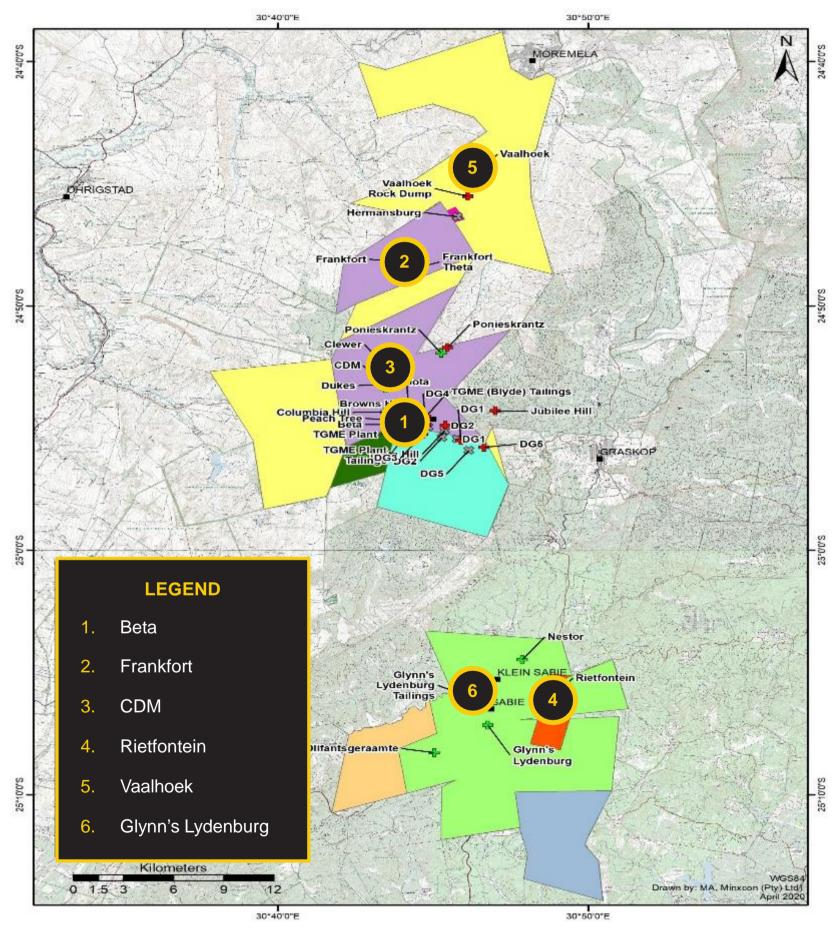
# Strategy to build up to >160,000oz/a Au production profile within 5 years (only 6 of >40 pre-developed mines) T H



## Assess other >40 old mines, expand reserves through on-reef exploration, development and drilling on operating mines and new exploration targets



## **6 UG Mines targeted first out of potential > 40**



**Permitting the next** phase of Mines

> **Exploration** Program

- Underground sampling
- Surface drilling

Note: Subject to exploration success



## **Solid Growth Potential**



## **Pre-construction**

- Surface footprint
- Underground rehabilitation
- **Operational** readiness

**Commercial Bulk** Sampling

• 3 000 tons

**Ore Reserves** 

• JORC update

# **Snapshot – Reviving South Africa's first gold rush**

- Provincial location with a small population
- The local people, our stakeholders, lobbied government for the Project
- ESG Environmental offsets and Small Footprint, Community Forums, Local Jobs created
- First four Mines to generate over ½ Billion USD Free Cash post Tax
- High margin low-cost project AISC US\$834 (A\$1,112) (Bottom quartile among gold producers)
- Gold Discovery costs less than US\$12 per ounce
- 43 Historical Mines 620km2 of Goldfield
- Kilometers of extended gold reefs

South Africa's gold mining industry began 130 years ago, and we're bringing this large, rich, shallow, predeveloped goldfield back to life.





# **APPENDICES**

# **Sprott Streaming Funding Term Sheet**

- **NON-BINDING TERM SHEET EXECUTED WITH SPROTT STREAMING** US\$70m (A\$110m)
  - Stream funding Term Sheet signed with Sprott Streaming and Royalty Corporation.
- Use of Funds Stream funding is to be used for pre-development, development capital and operating expenditure to bring the initial stage TGME Gold Project into production and reach positive cash flows.
- About Sprott Streaming Sprott Streaming originates streams and royalties on a global basis to provide catalyst financing to advance projects to production. It's parent company Sprott Inc. Toronto, New York, California, and Connecticut and is dual-listed on both NYSE and TSX.
- Key Terms Sprott Streaming to provide US\$70m cash in return for a gold stream on Theta's TGME Gold Project to deliver to Sprott Streaming up to 100,000 ounces of gold over its Life-of-Mine (LOM), for which Sprott Streaming will pay Theta 10% of the gold price per ounce delivered under the stream. Any funds advance prior to production will incur interest payable semi-annually at 9.5% per annum which can be repaid in either cash or script (at 10% discount to 5 day VWAP). Furthermore, Theta may buyback 50% of the Stream for a pre-agreed price, and after full delivery of the balance, the Stream will be fixed to 2% of production ongoing.
- **Condition Precedents** Under the Term Sheet, conditions precedent to closing includes the completion of a technical, legal, environmental and social due diligence, definitive documentation and final regulatory permits and approvals.

1. Refer to ASX Release dated 19 October 2022 "THETA GOLD EXECUTES A A\$110M (US\$ 70M) NON-BINDING FUNDING TERM SHEET WITH SPROTT STREAMING FOR ITS TGME GOLD PROJECT"





# **Project Economics at Various Gold Prices – Base Case (AUD)**

Project Economics at gold price	Unit	Forecast (USD1,642/ oz Avg)	USD1,500/oz	USD1,600/oz	USD1,800/oz	USD2,000/oz	USD2,200/oz
NPV @ 10% (real) Pre-tax	AUDm	432	339	405	536	669	802
NPV @ 10% (real) Post-tax	AUDm	292	232	274	359	447	533
IRR (%) Pre-tax	%	65%	57%	64%	77%	90%	102%
IRR (%) Post-tax	%	57%	50%	56%	67%	78%	87%
AISC	AUD/oz	1,112	1,096	1,107	1,129	1,149	1,167
EBITDA annual average	AUDm	92	77	87	107	128	148
EBIT annual average	AUDm	80	66	76	96	116	136
Free Cash Flow (Pre-tax)	AUDm	956	768	897	1,158	1,421	1,686
Free Cash Flow (Post-tax)	AUDm	678	550	638	814	996	1,175
Development Capital – Peak Funding	AUDm	102	102	102	102	102	102
Capital Sustaining	AUDm	49	49	49	49	49	49
Payback post-tax	Months	31	33	31	28	25	24
Capital Efficiency (Pre-Tax NPV/Dev Capital	%	422%	332%	395%	524%	653%	783%
Capital Efficiency (Post-Tax NPV/Dev Capital	%	285%	226%	268%	351%	437%	521%

## Note: Converted to AUD from using AUD:USD exchange rate of 1.333

INVESTOR PRESENTATION ASX : TGM



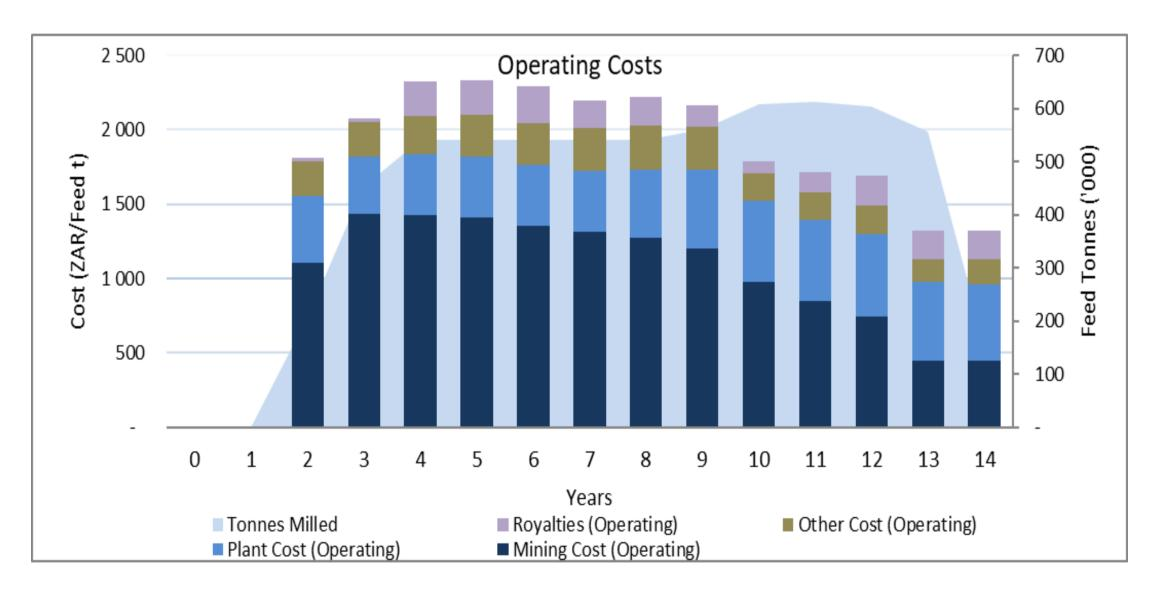
# FS Project Economics at Various Gold Prices – Base Case (USD)

Project Economics at gold price	Unit	Base Forecast (USD1,642/oz LoM Avg)		USD1,600/o	z USD1,800/oz	USD2,000/oz	USD2,200/oz
NPV @ 10% (Pre-tax)	USDm	324	255	304	402	501	601
NPV @ 10% (Post-tax)	USDm	219	174	206	269	335	400
IRR (Pre-tax)	%	65%	57%	64%	77%	90%	102%
IRR (Post-tax)	%	57%	50%	56%	67%	78%	87%
All-in Sustaining Costs (AISC)	USD/oz	834	822	831	847	862	876
EBITDA annual average	USDm	69	58	66	81	96	111
EBIT annual average	USDm	60	49	57	72	87	102
Free Cash Flow (Pre-tax)	USDm	717	576	673	869	1 066	1 264
Free Cash Flow (Post-tax)	USDm	508	412	478	611	747	881
Average Payback Period (from Start of Mining)	Months	31	33	31	28	25	24
Peak Funding Requirement	USDm	77	77	77	77	77	77
Sustaining Capital	USDm	37	37	37	37	37	37
Capital Efficiency (Pre-Tax NPV/Dev Capital*)	%	422%	332%	395%	524%	653%	783%
Capital Efficiency (Post-Tax NPV/Dev Capital*)	%	285%	226%	268%	351%	437%	521%



# **FS - Operating Costs in Dollar per Ton (Project over LoM)**

Operational Cost	AUD/Milled tonne	USD/Milled tonne
Mine Cost	96	72
Plant Costs	41	31
Other Costs	20	15
Royalties	15	11
Adjusted Operating Costs	172	128
Renewals and Replacements	8	6
Reclamation	3	2
Off-mine Overheads	4	3
All-in Sustaining Costs (AISC)	187	139



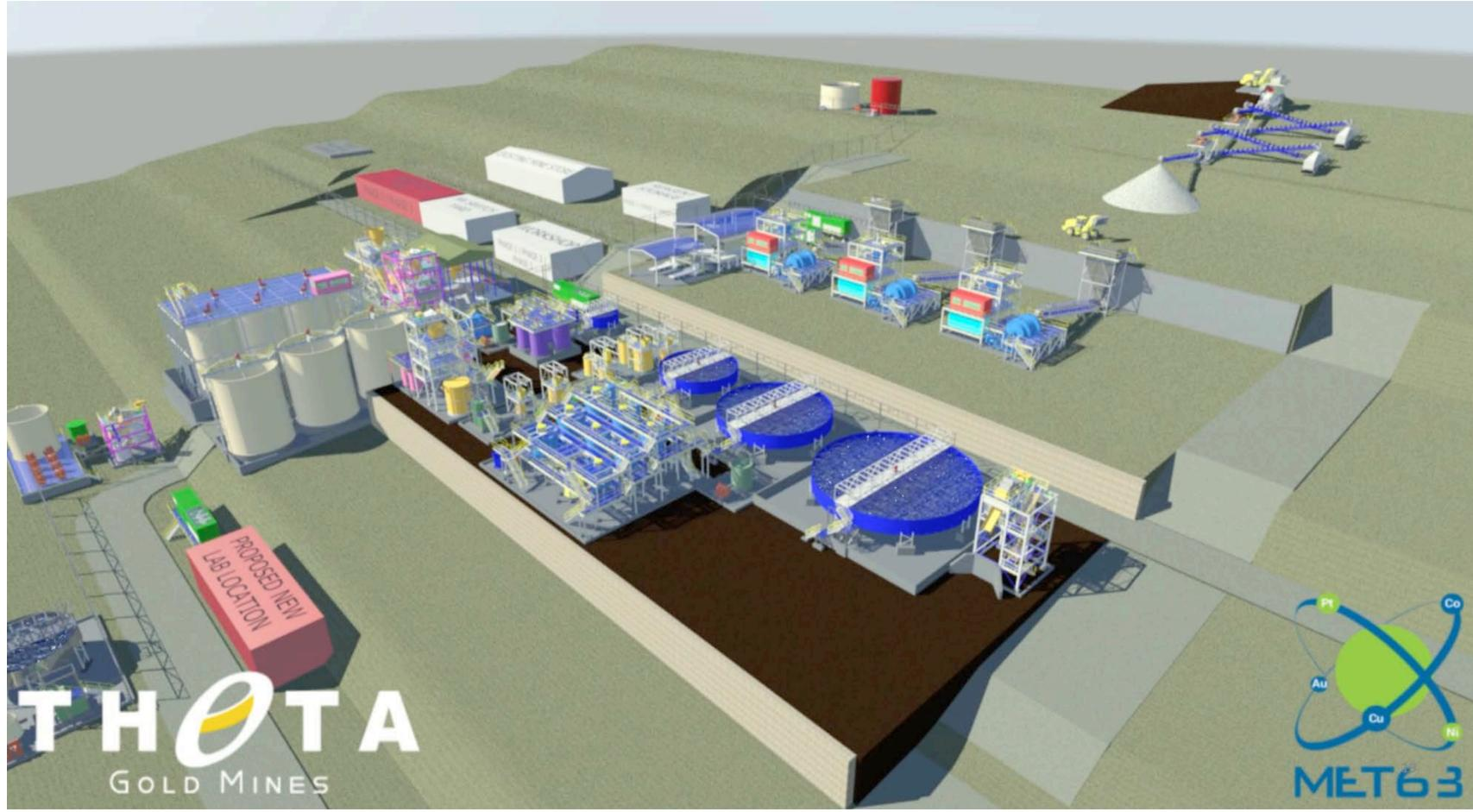
Average AUD:USD conversion rate for Adjusted Operating Costs is 1.333 Average AUD:USD conversion rate for All-in Sustaining Costs (AISC) is 1.333 Average ZAR:USD conversion rate for Adjusted Operating Costs is 15.52 Average ZAR:USD conversion rate for All-in Sustaining Costs (ASIC) is 15.50



• Adjusted Operating Costs against the milled tonnes per year

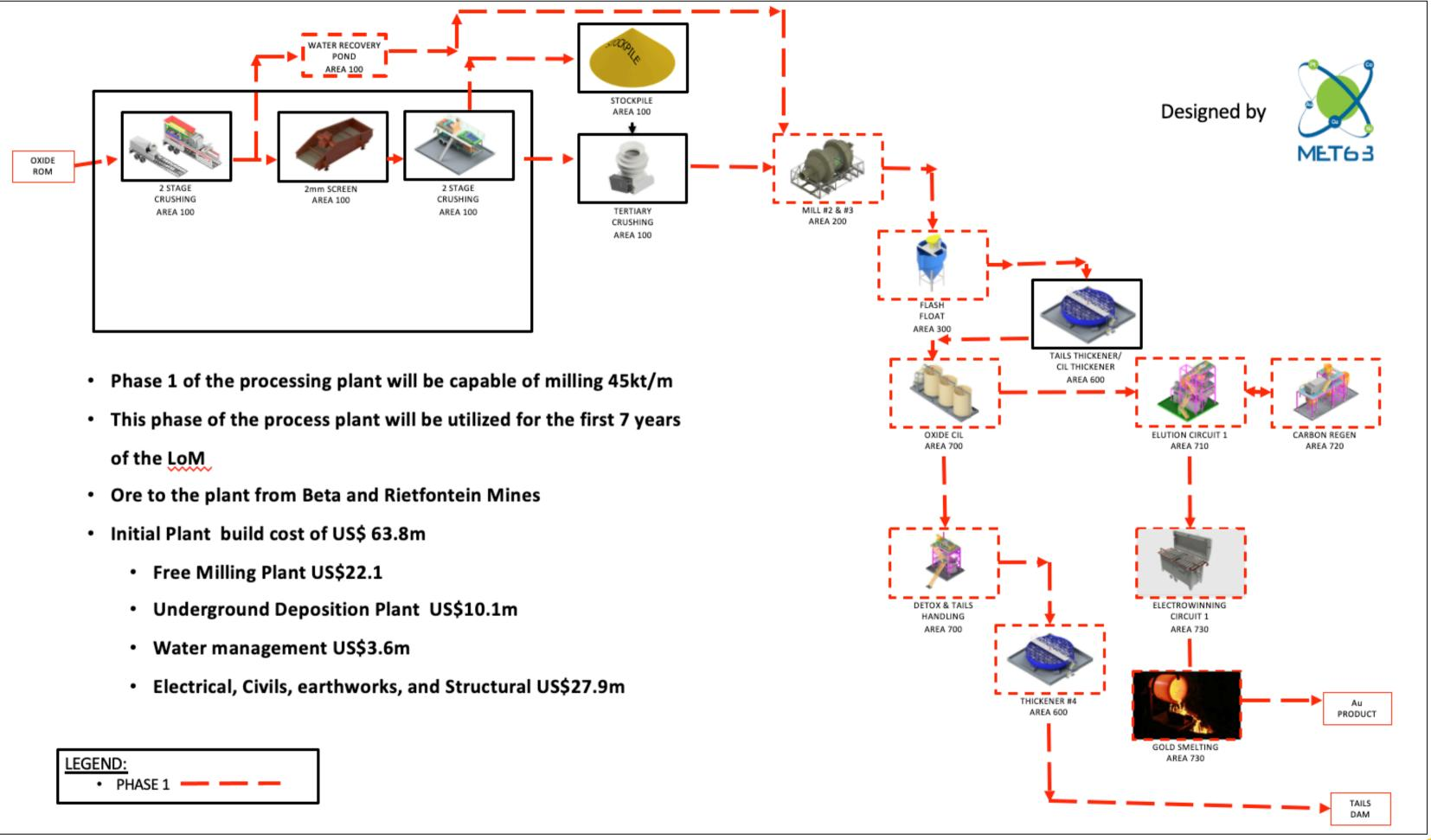
• The increase in feed tonnes in years 9 to 12 is due to Frankfort mine being mined, and the tonnes reflected are prior to the Density Media Separation.

# FS - Phase 1 Plant Rendering





# **FS - Free Milling Ore Process Plant**



LEGEN	ID:		
•	PHASE 1	 	-



# FS - Process Selection and Metallurgical Test Work

Individual Mine Metallurgical Test Work	% of 1.24M Oz into Mine Schedule	Test Work Recovery	DFS Recovery Used	Comments
Beta	60.4%	87-95%	88%	<ul> <li>Beta showed to be amenable to conventional CIL processing with 86-95% recoveries</li> </ul>
Rietfontein	27.3%	88-93%	90%	<ul> <li>Rietfontein showed to be amenable to conventional</li> </ul>
Frankfort	7.4%	61-82%	69%	<ul> <li>82% CIL recovery of sulphide flotation</li> <li>61% CIL recovery on sulphide float tails</li> </ul>
CDM	4.9%	93-95%	88%	<ul> <li>Dukes from CDM orebody indicated total recoveries of 93% and higher with combined flotation and CIL processing</li> </ul>

- Additional Metallurgical test work is currently ongoing on all the Mines with the objective to improve on the current recovery grades. ullet
- Average gold recovery rate is 87.1%. •



# **Timeline To Production**

Task Description	Q2, Year 1	Q3, Year 1	Q4, Year 1	Q1, Year 2	Q2 Year 2	Q3, Year 2	Q4, Year 2	Q1, Year 3	Q2, Year 3
Definitive Feasibility Study									
Environmental and Water Approvals		$\sim$							
Gold Plant Construction / Commissioning									
Tailings Dam Upgrading									
Electrical Power Lines									
Surface Dam Construction									
Water Management Construction									
Backfill Plant Construction			\$ 						
Surface Infrastructure Beta Mine									
Development at Beta Mine									
Rock Waste Dump Construction									
Stoping at Beta Mine			<u>.</u>						
First Gold from Beta Mine			<u>.</u>						

Note: Plant construction and commissioning subject to securing funding for project and permitting approvals.

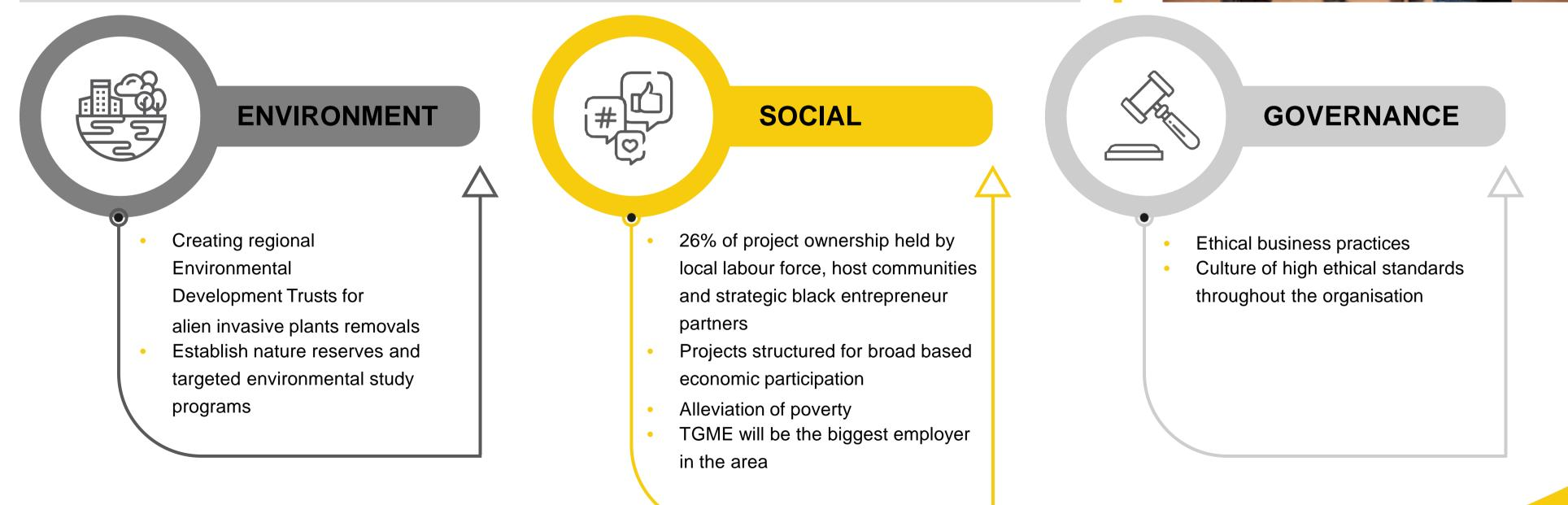


# **Environmental, Social & Governance (ESG)**

## **ESG IS INTEGRAL TO THE DEVELOPMENT STRATEGY AND IS BASED ON:**

- Holistic risk management •
- Zero harm approach to health and safety •
- Environmental stewardship

- Conservation of biodiversity
- **Responsible production practices** •
- Positive impact on host communities •
- Transparent stakeholder engagement and reporting







# **Combined Minerals Resource Statement (~6.1Moz)**

		Combined Mineral Resource								
Resource Classification	Type of Operation	Tonnage Gold Grade		Gold Co	ontent					
		Mt	g/t	Kg	koz					
	Underground	0.091	5.37	489	15.7					
Measured	Open pit									
	Tailings									
Total Measured		0.091	5.37	489	15.7					
	Underground	4.774	6.21	29 661	953.7					
Indicated	Open Pit	8.109	2.14	17 364	558.2					
	Tailings	5.244	0.83	4 373	140.6					
Total Indicated		18.128	2.84	51 398	1652.5					
	Underground	21.452	5.22	111 880	3597.0					
lo forma el	Open pit	4.907	5.11	25 057	805.6					
Inferred	Tailings	0.023	0.57	13	0.4					
	Rock Dump	0.885	1.20	1 059	34.0					
Total Inferred		27.267	5.06	138 009	4 437.0					
Grand Total		45.485	4.17	189 896	6 105.2					

### Notes:

- 1. UG Mineral Resources are reported at a cut-off of 160 cm.g/t, open pit at 0.5 g/t and 0.35 g/t, tailings and rock dumps at 0.35 g/t.
- 2. Fault losses of 5% for Measured and Indicated, 10% for Inferred Mineral Resources.
- Gold price used for the cut-off calculations is USD1,500/oz. З.
- Mineral Resources are stated as inclusive of Ore Reserves. 4.
- Mineral Resources are reported as total Mineral Resources and are not attributed. 5.



## **Total Mineral Resources of the 4 Mines included in the DFS - Combined as of 1 February 2021**

Mineral Resource	Mine	Reef	Reef Grade	Stope Grade	Reef Width	Stope width	Content	Reef Tonnes	Stope Tonnes	Au Cont	tent
Classification			g/t	g/t	cm	cm	cm.g/t	Mt	Mt	kg	koz
Measured	Frankfort	Bevetts	7.13	5.37	73	103	520	0.069	0.091	489	15.7
Total Measured			7.13	5.37	73	103	520	0.069	0.091	489	15.7
Indicated	Frankfort	Bevetts	7.86	5.13	58	96	452	0.243	0.373	1,912	61.5
	CDM	Rho	13.19	3.80	23	90	307	0.258	0.895	3,401	109.4
	Beta	Beta	21.66	6.58	23	90	499	0.716	2.357	15,506	498.5
	Rietfontein	Rietfontein	14.57	8.20	52	92	755	0.517	0.919	7,534	242.2
Total Indicated			16.35	6.24	30	91	540	1.734	4.543	28,352	912
Total Measured & Ind	licated		16.00	6.22	32	92	540	1.803	4.634	28,841	927

Mineral Resource	UG Mine	Reef	Reef Grade	Stope Grade	Reef Width	Stope width	h Content Rec	Reef Tonnes	Stope Tonnes	Au Content	
Classification			g/t	g/t	cm	cm	cm.g/t	Mt	Mt	kg	koz
Inferred	Frankfort	Bevetts	7.41	4.27	48	93	356	0.343	0.596	2,543	81.8
	CDM	Rho	10.06	3.02	24	90	244	0.544	1.811	5,472	175.9
	Beta	Beta	16.51	5.43	25	90	414	1.107	3.367	18,285	587.9
	Rietfontein	Rietfontein	14.06	8.52	57	94	803	1.190	1.962	16,721	537.6
Total Inferred			13.51	5.56	39	92	524	3.184	7.736	43,022	1,383.2

Notes:-

- 1. Mineral Resource cut-off of 160 cm.g/t applied.
- 2. Fault losses of 5% for Measured and Indicated, 10% for Inferred Mineral Resources.
- 3. Gold price used for the cut-off calculations is USD1,500/oz.
- 4. cm.g/t and g/t figures will not back calculate due to variable densities in reef and waste rock.
- 5. Mineral Resources are stated as inclusive of Ore Reserves.
- 6. Mineral Resources are reported as total Mineral Resources and are not attributed.



# Mineral Resource Statement – Underground Only (~4.5Moz)

Mineral Resource Classification	Mine	Reef	Reef Grade	Stope Grade	Reef Width	Stope width	Content	Reef Tonnes	Stope Tonnes	Au Conter	nt
Classification			g/t	g/t	cm	cm	cm.g/t	Mt	Mt	kg	koz
Measured	Frankfort	Bevetts	7.13	5.37	73	103	520	0.069	0.091	489	15.7
Total Measured			7.13	5.37	73	103	520	0.069	0.091	489	15.7
	Frankfort	Bevetts	7.86	5.13	58	96	452	0.243	0.373	1,912	61.5
	CDM	Rho	13.19	3.80	23	90	307	0.258	0.895	3,401	109.4
Indicated	Beta	Beta	21.66	6.58	23	90	499	0.716	2.357	15,506	498.5
Indicated	Rietfontein	Rietfontein	14.57	8.20	52	92	755	0.517	0.919	7,534	242.2
	Vaalhoek	Vaalhoek	13.90	6.34	36	90	499	0.064	0.140	887	28.5
	Olifantsgeraamte	Olifantsgeraamte	16.97	4.62	25	90	416	0.026	0.091	422	13.6
Total Indicated			16.26	6.21	36	91	591	1.824	4.774	29,661	953.7
Total Measured & Indicate	d		15.93	6.20	38	91	600	1.893	4.865	30,150	969.4

Mineral Resource Classification	UG Mine	Reef	Reef Grade	Stope Grade	Reef Width	Stope width	Content	Reef Tonnes	Stope Tonnes	Au Co	ontent
Classification			g/t	g/t	cm	cm	cm.g/t	Mt	Mt	kg	koz
	Frankfort	Bevetts	7.41	4.27	48	93	356	0.343	0.596	2,543	81.8
	CDM	Rho	10.06	3.02	24	90	244	0.544	1.811	5,472	175.9
	Beta	Beta	16.51	5.43	25	90	414	1.107	3.367	18,285	587.9
	Rietfontein	Rietfontein	14.06	8.52	57	94	803	1.190	1.962	16,721	537.6
	Olifantsgeraamte	Olifantsgeraamte	18.33	4.68	23	90	422	0.059	0.248	1,162	37.3
Inferred	Vaalhoek	Vaalhoek	16.28	4.77	22	90	361	0.873	2.980	14,209	456.8
	Vaalhoek	Thelma Leaders	12.18	9.47	96	123	1166	0.023	0.030	284	9.1
	Glynns Lydenburg	Glynns	15.87	5.19	25	90	397	3.218	9.833	51,078	1 642.2
	Ponieskrantz*	Portuguese	13.26	3.99	22	90	287	0.064	0.213	849	27.3
	Frankfort Theta*	Theta	7.22	3.24	34	90	244	0.099	0.220	714	23.0
	Nestor*	Sandstone	5.54	2.92	41	90	225	0.101	0.193	562	18.1
Total Inferred			14.68	5.22	31	91	458	7.622	21.452	111,880	3,597.0

### Notes:

1. Mineral Resource cut-off of 160 cm.g/t applied.

- 2. Fault losses of 5% for Measured and Indicated, 10% for Inferred Mineral Resources.
- 3. Gold price used for the cut-off calculations is USD1,500/oz.
- 4. cm.g/t and g/t figures will not back calculate due to variable densities in reef and waste rock.
- 5. Mineral Resources are stated as inclusive of Ore Reserves.
- 6. Mineral Resources are reported as total Mineral Resources and are not attributed.



# Mineral Resource Statement – Open Pit Only (~1.4Moz)

Mineral Resource Classification	Open Pit Mine	Reef	Reef Grade	Reef Width	Content	Reef Tonnes	Au Conte	ent
		Neel	g/t	cm	cm.g/t	Mt	kg	koz
	Hermansburg	Eluvial	1.79	0	0	0.505	905	29.1
	DG1	Eluvial	2.24	0	0	0.640	1 432	46.0
	DG2	Eluvial	0.66	0	0	1.586	1 041	33.5
	Vaalhoek	Vaalhoek	17.25	33	574	0.111	1920	61.7
	Theta & Browns Hill	Shale	1.02	200	204	0.397	404	13.0
	Theta & Browns Hill	Bevett's	1.08	223	241	0.856	925	29.7
Indicated	Theta & Browns Hill	Upper Theta	2.41	100	241	0.651	1571	50.5
	Theta & Browns Hill	Lower Theta	3.79	100	379	0.839	3178	102.2
	Theta & Browns Hill	Beta	2.51	100	251	0.373	938	30.1
	lota	Bevett's	2.98	114	340	0.108	323	10.4
	lota	Upper Rho	2.33	402	937	0.897	2090	67.2
	lota	Lower Rho	2.51	520	1306	0.981	2464	79.2
	lota	Upper Theta	1.06	114	121	0.163	173	5.6
Total Indicated			2.14	168	360	8.109	17 364	558.2

Mineral Resource Classification	Open Pit Mine	Reef	Reef Grade	Reef Width	Content	Reef Tonnes	Au Content	
		Neel	g/t	cm	cm.g/t	Mt	kg	koz
Inferred	Hermansburg	Eluvial	0.88	0	0	0.110	97	3.1
	DG1	Eluvial	0.00	0	0	0.000	0	0.0
	DG2	Eluvial	0.00	0	0	0.000	0	0.0
	Vaalhoek	Vaalhoek	20.32	43	880	0.213	4 319	138.9
	Vaalhoek	Thelma Leaders	14.25	97	1 388	0.293	4 172	134.1
	Theta & Browns Hill	Shale	1.12	215	240	0.600	668	21.5
	Theta & Browns Hill	Bevett's	1.17	217	254	0.451	528	17.0
	Theta & Browns Hill	Upper Theta	1.86	100	186	0.948	1762	56.6
	Theta & Browns Hill	Lower Theta	8.06	100	806	1.384	11153	358.6
	Theta & Browns Hill	Beta	2.17	100	217	0.778	1686	54.2
	lota	Upper Rho	5.12	134	687	0.131	673	21.6
Total Inferred			5.11	121	617	4.907	25 057	805.6

- Notes: 1. Mineral Resource cut-off of 0.5 g/t and 0.35 g/t applied.
- 2. Fault losses of 5% for Measured and Indicated, 10% for Inferred Mineral Resources.
- 3. Gold price used for the cut-off calculations is USD1,500/oz.
- 4. Vaalhoek, Theta Hill, Browns Hill and lota Mineral Resources stated utilising pit optimisation.
- 5. Mineral Resources are stated as inclusive of Ore Reserves.
- 6. Mineral Resources are reported as total Mineral Resources and are not attributed.



## **Board of Directors**

Brett Tang

Richie Yang NED (Corporate Finance) Bryon Dumpleton NED (Resource Geology) NED (Funds Mgmt)

# Senior management & Local Board

Chief Operating Officer (Mining Engineer) Jacques du Triou SA Director (Law) Terence Mokale Puseletso Matete SA Director (ESG) Brent Hofman **Company Secretary & Financial Controller (AUS)** 

## Main Contact Emails

South Africa – Jacques du Triou - Jacquesdt@tgme.co.za Australia – Brent Hofman- Brenth@thetagoldmines.com



TICKER: TGM (TRADE INAUS

# **Registered and Principal Office**

Level 35, International Tower One 100 Barangaroo Avenue Barangaroo, Sydney, NSW 2000

Telephone: 02 8046 7584 Email: info@thetagoldmines.com Website: www.thetagoldmines.com

# HEATA GOLD MINES

WW.THETAGOLDMINES.COM