

stanmorecoal

DEC 16 QUARTERLY PRESENTATION30 January 2017



IMPORTANT INFORMATION

This document has been prepared by Stanmore Coal Limited ("Stanmore Coal") for the purpose of providing a company and technical overview to interested analysts/investors. None of Stanmore Coal, nor any of its related bodies corporate, their respective directors, partners, employees or advisers or any other person ("Relevant Parties") makes any representations or warranty to, or takes responsibility for, the accuracy. reliability or completeness of the information contained in this document, to the recipient of this document ("Recipient"), and nothing contained in it is, or may be relied upon as, a promise or representation. whether as to the past or future.

The information in this document does not purport to be complete nor does it contain all the information that would be required in a disclosure statement or prospectus prepared in accordance with the Corporations Act 2001 (Commonwealth). It should be read in conjunction with Stanmore's other periodic and continuous disclosure announcements lodged with the Australian Securities Exchange, which are available at www.asx.com.au.

This document is not a recommendation to acquire Stanmore

Coal shares and has been prepared without taking into account the objectives, financial situation or needs of individuals. Before making an investment decision prospective investors should consider the appropriateness of the information having regard to their own objectives. financial situation and needs and seek appropriate advice, including financial. legal and taxation advice appropriate to their jurisdiction. Except to the extent prohibited by law, the Relevant Parties disclaim all liability that may otherwise arise due to any of this information being inaccurate or incomplete. By obtaining this document, the Recipient releases the Relevant Parties from liability to the Recipient for any loss or damage that it may suffer or incur arising directly or indirectly out of or in connection with any use of or reliance on any of this information, whether such liability arises in contract, tort (including negligence) or otherwise.

This document contains certain "forward-looking statements". The words "forecast", "estimate", "like", "anticipate", "project", "opinion", "should", "could", "may", "target" and other similar expressions are intended to identify forward looking statements.

Indications of, and guidance on, future earnings and financial position and performance are also forward-looking statements. You are cautioned not to place undue reliance on forward looking statements.

Although due care and attention has been used in the preparation of forward looking statements, such statements, opinions and estimates are based on assumptions and contingencies that are subject to change without notice, as are statements about market and industry trends, which are based on interpretations of current market conditions. Forward looking statements including projections, guidance on future earnings and estimates are provided as a general guide only and should not be relied upon as an indication or quarantee of future performance.

Recipients of the document must make their own independent investigations, consideration and evaluation. By accepting this document, the Recipient agrees that if it proceeds further with its investigations, consideration or evaluation of investing in the company it will make and rely solely upon its own investigations and inquiries and

will not in any way rely upon this document.

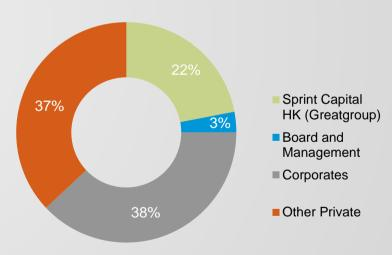
This document is not and should not be considered to form any offer or an invitation to acquire Stanmore Coal shares or any other financial products, and neither this document nor any of its contents will form the basis of any contract or commitment. In particular, this document does not constitute any part of any offer to sell, or the solicitation of an offer to buy, any securities in the United States or to, or for the account or benefit of any "US person" as defined in Regulation S under the US Securities Act of 1993 ("Securities Act"). Stanmore Coal shares have not been, and will not be. registered under the Securities Act or the securities laws of any state or other jurisdiction of the United States. and may not be offered or sold in the United States or to any US person without being so registered or pursuant to an exemption from registration.

OVERVIEWOF STANMORE COAL

- Queensland based coal development company, operations at Isaac Plains Coking Coal Mine
- Strong shareholder base
- Advanced metallurgical and thermal coal development projects in the Bowen and Surat Basin
- Highly experienced Board and management team with proven track record of developing and operating mines
- Actively pursuing further opportunities in the current market downturn conditions

| ASX Code | SMR |
|---|--|
| Share price | A\$0.50 ¹ |
| Shares | 251,107,978 |
| Market cap | \$125.6m ¹ |
| Unlisted instruments Options Performance rights | 693,000 ² 2,150,000 ³ |

Share ownership



• 1. As at 27-Jan-17 • 2. Strike price \$0.22, vested with expiry 4-Sep-17 • 3. 50% grant upon grant of mining lease for The Range project, balance 50% upon achieving operational milestones

THE BUSINESS AT A GLANCE



Independent coal company with focus on coking coal

2

Isaac Plains operational with ramp-up achieved

- 1–2Mtpa sales opportunity (FY17 1.25Mt)
- March 2016 quarter SSCC settled at USD 171 per tonne
- Mining, port and rail contracts in place
- Mid-range of international coking coal cost curve

3

Isaac Plains represents the Company's platform asset

- Considered as a regional hub
- Dragline, CHPP, conveyors, train load out and other infrastructure 100% owned
- Approvals in place for up to 4.0Mtpa ROM
- Primarily coking coal with secondary thermal coal for export

4

Multiple acquisition targets and internal projects for Stanmore to capitalise on

- Grow internal production and operational capability
- Focus on coal quality, reliability and creating value where others can't or won't

OVERVIEWSTANMORE PORTFOLIO

BOWEN BASIN – Coking Coal

ISAAC PLAINS - 100%

Operations

ISAAC PLAINS EAST – 100%

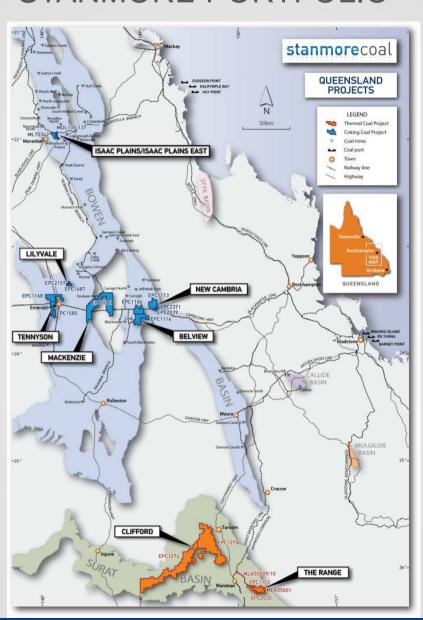
Development

BELVIEW - 100%

Exploration

LILYVALE - 85%

Exploration



MACKENZIE – 95%

Exploration

SURAT BASIN – Thermal Coal

THE RANGE – 100%

Development (pending infrastructure)

CLIFFORD - 60%

Exploration & studies

STRATEGIC OBJECTIVES

FY17 AND FORWARD

| Time horizon | Internal | External | |
|--------------|--|--|-----------|
| Short | Establish reliability and repeatability of production from Isaac Plains | Assess potential assets in proximity to IP Complex | In place |
| | Drive for value from complex via cost per tonne | | In place |
| Medium | Develop Isaac Plains East and complete assessment of Isaac Plains Underground | Pursuing realistically attainable assets with premium coal quality | Underway |
| | Rationalise our portfolio based on highest value to shareholders | | ondo, nay |
| Long | Development of portfolio assets | Assessment of product mix strategy | |

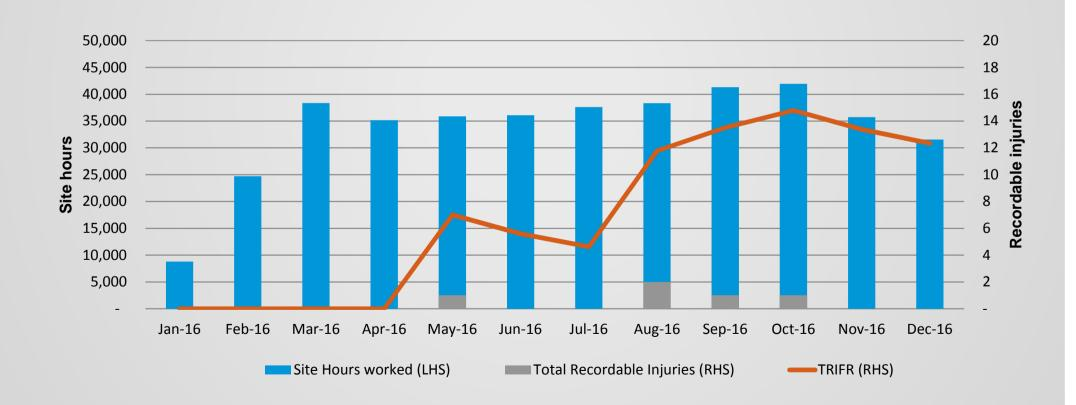


ISAAC PLAINS UPDATE

SAFETY

TRIFR below industry average

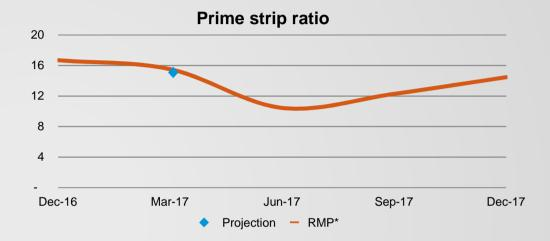
- During the December quarter, there was one injury (TRI) at the Isaac Plains Mining Complex, with no other injuries recorded across other projects and tenements
- The Total Reportable Injury Frequency Rate (TRIFR) at quarter end is 12.34 per million hours.

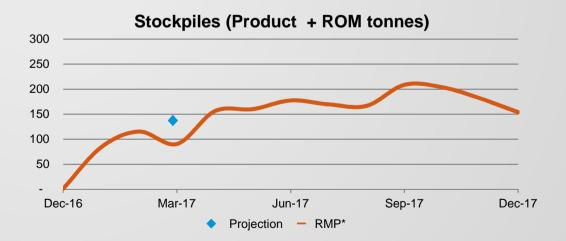


REVISED MINE PLAN

PROGRESS AGAINST THE PLAN

- In December 2016 the Company announced a capital raising for A\$15 million (pre costs) to invest in both pre-strip advancement and coal inventory, based on a Revised Mine Plan (RMP)
- The RMP includes acceleration of pre-strip activities that will increase the short term strip ratio in FY17 whilst the life of mine ratio is unchanged (~14:1 ROM strip ratio)
- Total stockpile build (run-of-mine and product coal) is a key focus of the RMP to improve the reliability and repeatability of operations. Current and projected inventory is materially in line with the RMP
- Stock levels will be assessed for additional coal sales opportunities

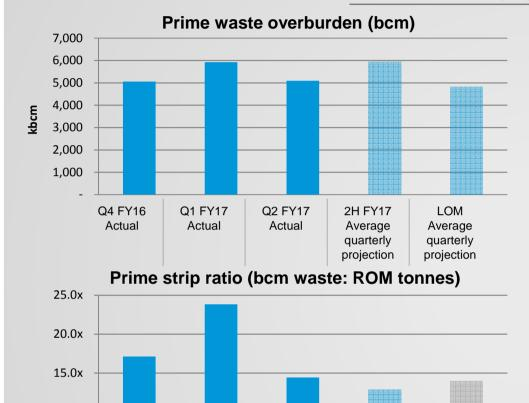


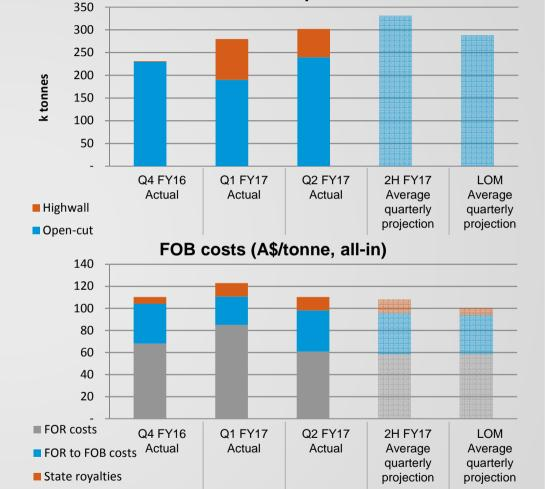


^{* &}quot;RMP" refers to the information provided in the ASX presentation titled "Capital Raising Presentation" dated 14 December 2016

OPERATING RESULTS

MINE PHYSICALS & COSTS





Product tonnes produced

Key areas for cost performance

Q2 FY17

Actual

Q1 FY17

Actual

- CHPP Operational Efficiency
- ROM to Product management and planning

2H FY17

Average

quarterly

projection

LOM

Average

quarterly

projection

10.0x

5.0x

Q4 FY16

Actual

QUARTERLY COKING COAL PRICING

FLOW THROUGH OF CONTRACT PRICING

- The March quarterly 3Q17 benchmark semi-soft coking coal price has been set as USD 171 per tonne, a rise of USD 41 per tonne or 32% above the December 2016 quarterly benchmark price of USD 130 per tonne.
- Each new quarterly price applies after any carry over tonnes from the previous quarter are delivered, assessed on a contract by contract basis. Currently anticipate that higher March quarterly price will apply to approximately 50% of sales in the March quarter, with approximately 128kt of carry-over tonnes at 31 December to be sold at prior price benchmarks before transitioning to the March quarterly pricing.
- Of these anticipated shipments, approximately 25% of cash receipts in the March quarter will be on the March quarterly benchmark price.

December Quarter (accounting basis, actual) Average price US\$95.2/tonne, accounting basis Tonnes = 224kt semi-soft, 40kt thermal 49% Q4 FY16 price Q1 FY17 price Q2 FY17 price **December Quarter** Q3 FY 17 price (cash basis, actual) Average price US\$87.4/tonne, cash basis Tonnes = 202kt semi-soft, 40kt thermal

62%



DEC 16 QUARTERLY CASH FLOW

CASH COSTS HIGHER AS A RESULT OF PRIOR PERIOD STRIP RATIO

A high level analysis of the cash flows (*AUD millions*) during the quarter is presented below:

| Opening Cash Balance – 1 October 2016 | 14.0 |
|---|--------|
| Coal receipts | 27.8 |
| Other income | 1.0 |
| FOB costs | (31.3) |
| FOB catch-up costs ¹ | (8.9) |
| Investment in inventories ² | (3.6) |
| Capex | (2.7) |
| Vendor compensation receipts | 4.9 |
| Taurus working capital drawdown less facility interest | 5.4 |
| Net proceeds from capital raising and exercise of options | 14.4 |
| Corporate head office costs | (1.0) |
| One-off corporate costs (business development, etc.) ³ | (1.3) |
| Closing Cash Balance – 31 December 2016 | 18.7 |

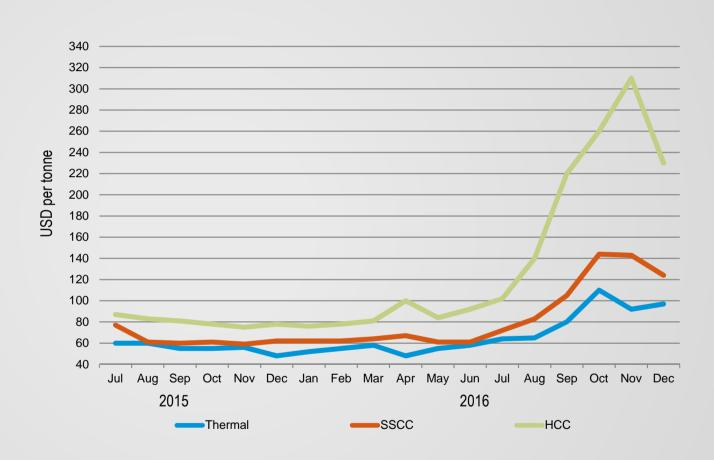
The geology and forward mine physicals in 2HFY17 results in a reduction to the strip ratio compared to 1HFY17, which, in conjunction with higher coal throughput is anticipated to reduce FOB costs against 1HFY17

- 1. FOB catch-up payments relate to costs held over from prior period relating to mining and rail services
- 2. Additional ROM and product coal inventory investment against prior quarter
- 3. Non-recurring corporate costs relating to business development, legal advisory services and one-off employment costs

COAL MARKET

RETURN TO MORE STABLE INVESTMENT LEVELS IN MEDIUM TERM

- Coking and thermal spot markets trending down since November 2016
- Weakness in volumes remain, relating to the new year period and caution from both buyers and sellers in the lead up to contract negotiations for the next Japanese fiscal year
- Management view that prices remain supported in the medium term, at levels to incentivise capital investment decisions to replace depleting supply sources of coking coal



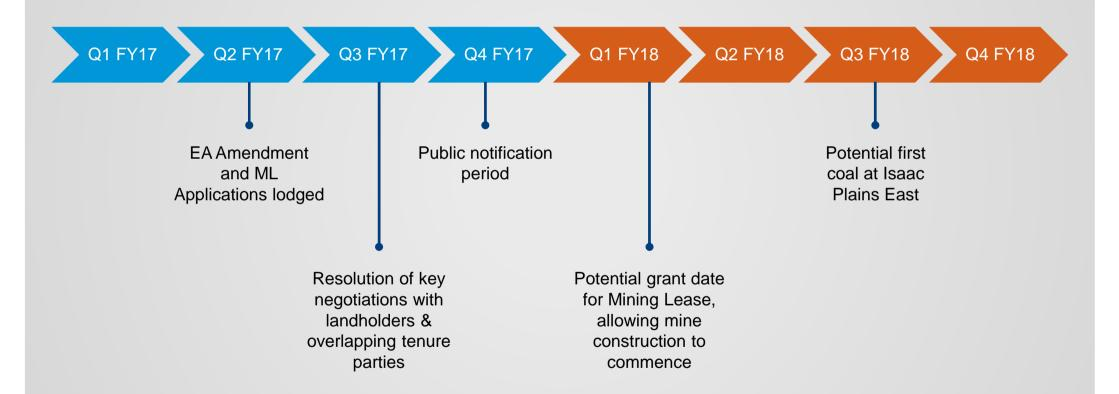


PROJECTS UPDATE



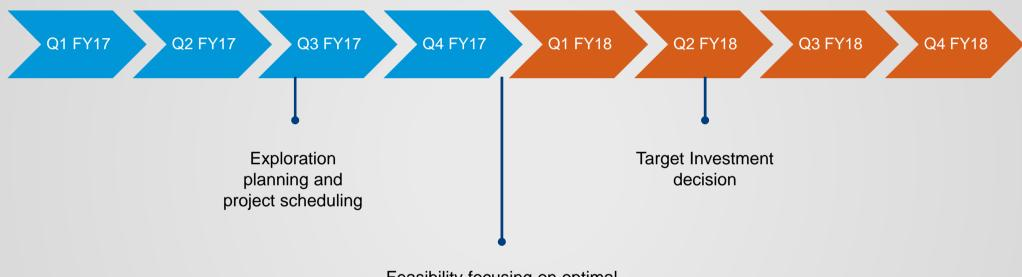
ISAAC PLAINS EAST

INDICATIVE TIMETABLE TO PRODUCTION (FINANCIAL YEAR BASIS)



ISAAC PLAINS UNDERGROUND

INDICATIVE TIMETABLE TO INVESTMENT DECISION (FINANCIAL YEAR BASIS)



Feasibility focusing on optimal bord & pillar techniques and potential funding mechanisms for development capital



Background

ISAAC PLAINS COKING COAL MINE

TRANSACTION RECAP

TRANSACTION COMPLETED

November 2015



ACQUISITION OF ESTABLISHED MET COAL MINE

- Existing open-cut operation commenced production in 2006
- Located near Moranbah in the heart of the Bowen Basin
- 172 km from DBCT via Goonyella rail line
- Placed on care and maintenance late 2014 by previous owners Vale SA and Sumitomo Corp
- Rail and port access agreements in place, exporting through Dalrymple Bay Coal Terminal (DBCT)

COAL QUALITY

- Metallurgical coal semi-soft, semihard historically sold
- Sold into major steel mills primarily in Japan and Korea

OVER \$350M REPLACMENT VALUE OF AQUIRED ASSETS

- Dragline Bucyrus BE1370
- 500tph Coal Handling and Prep Plant
- Product stockpile, conveyors, train loadout, rail loop

APPROVED MINING LEASE AND ENVIRONMENTAL AUTHORITY

 Up to 4.0Mtpa run of mine (ROM) production approval in place

VENDOR ROYALTY

 Vendors receive a \$2/t royalty (each) when index hard coking price above A\$160/t (capped around A\$50m)

FINANCE FACILITY

- USD 42m facility with Taurus Mining Finance Fund (10% drawn-rate with 2% undrawn rate)
- USD 6m remains undrawn

ISAAC PLAINS COMPLEX

SIGNIFICANT SYNERGIES & MINE LIFE OPTIONS

Opportunities to utilise Isaac Plains infrastructure including underutilised CHPP and rail loop

CURRENT ISAAC PLAINS OPEN CUT

Current 3 year mining services contract producing coal

ISAAC PLAINS EAST – OPEN CUT EXTENSION

 Extends open cut mine life at a materially lower strip ratio than Isaac Plains

UNDERGROUND RESOURCE EXPANSION

- Investigating underground extraction methods using a Bord and Pillar technique
- Underground extraction can occur in parallel with open cut operations

