

Intermin Resources Limited

Building a new mid tier minerals business

Investor Presentation May - June 2019

Disclaimer and forward looking statement



This Presentation is provided on the basis that neither the Company nor its respective officers, shareholders, related bodies corporate, partners, affiliates, employees, representatives or advisers, make any representation or warranty (express or implied) as to the accuracy, reliability, relevance or completeness of the material it contains. Nothing contained in the Presentation is, or may be relied upon, as a promise, representation or warranty, whether as to the past or the future, and the Company hereby excludes all warranties that can be excluded by law.

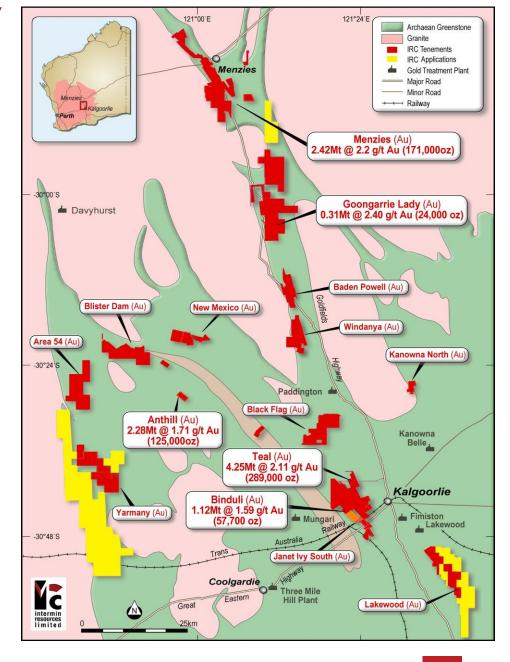
The Presentation:

- contains 'forward-looking statements'. As set out in more detail on Slide 20, by their nature, forward-looking statements involve known and unknown risks, uncertainties and other factors because they relate to events and depend on circumstances that may or may not occur in the future, and assumptions which may or may not prove to be correct (and may be beyond the Company's ability to control or predict), any (or all) of which may cause the actual results or performance of the Company to be materially different from the results or performance expressed or implied by such forward-looking statements. No representation is made that any forward-looking statement will come to pass, that any forecast result will be achieved, or that any assumption on which a forward-looking statement is based is reasonable. Forward-looking statements are made as at the date of this Presentation, and the Company disclaims any obligation or undertaking to release any update of, or revision to, any forward-looking statement contained in this Presentation.
- contains information relating to Mineral Resources estimates and Ore Reserves estimates. All persons reviewing this Presentation should refer to the JORC resource statements and competent person confirmations in the Appendix to this Presentation (slides 16 to 19).

All persons reviewing this Presentation should consider seeking appropriate professional advice before making any investment decision. Neither the provision of the Presentation nor any information contained in the Presentation or subsequently communicated to any person in connection with the Presentation is, or should be taken as, constituting the giving of investment advice to any person.

Intermin overview¹

- ✓ High quality gold projects in the heart of the WA goldfields
- 100% ownership of 890km² on Bardoc, Abattoir, Ida, Kunanalling, Menzies and Zuleika shear zones
- ✓ JORC 2012 Resource of 667,500oz grading 2g/t¹
- Pipeline of development projects, with the Teal gold mine recently completed generating cash to fund organic growth²
- Significant resource growth and new discovery potential with walk up drill targets for drilling in 2019
- ✓ Assets close to infrastructure, services and labour
- ✓ High grade open cut and underground potential²
- Significant opportunity for further consolidation at asset and corporate level³



¹ As announced to the ASX by the Company on 11 February 2019, 18 December 2018, 11 December 2018, 24 October 2018, 28 June 2018 and 8 March 2016. See also the tables, important notices / cautionary statements and competent person confirmations in the Appendix to this Presentation (slide 16)

² See forward looking and cautionary statements on Slide 2 and 20

See the Company's announcements to the ASX on 11 February 2019 and 11 December 2018

Corporate snapshot



Overview	M
Ordinary shares on issue	235.4
Performance Rights (SP based)	5.6
Share price (12mth \$0.11 – \$0.19)	\$0.12
Market capitalisation	~A\$28
Cash position (as at 31 Mar 2019) ¹	A\$5.6
Listed investments – (ASX:RWD) ¹	A\$0.7
Debt	Nil
Top 20 shareholding	61%
Directors	5%



A brief history



Today

Mid 2016

New business model approved and executed

- Focus on gold in the Western Australian Goldfields to become an emerging midtier producer
- Consolidate additional assets on major geological structures close to existing tenure and infrastructure
- Monetise smaller development assets to self fund growth
- Invest in aggressive resource growth and new discovery drilling programs
- Divest or farm out non-core assets to avoid distraction and reduce expenditure

2015

Intermin embarked on a new business growth strategy

Early 2016

New Board and Executive team in place

- Jon Price appointed Managing Director
- Peter Bilbe joins the Board
- Grant Haywood appointed as COO

To date, Intermin has delivered on its strategy¹:

- Generated \$7M cash from the Teal gold mine with 22koz produced at 3.2g/t to self fund exploration / acquisitions
- Added over 590km² of low cost tenure on major gold bearing shear zones within 90km of Kalgoorlie-Boulder
- Completed over 100,000m of drilling growing the resource from 167koz to 667koz at < A\$20/oz discovery cost
- Divested non core assets generating A\$4m in cash and future royalty payments
- Entered joint ventures on multiple commodities with gold projects returning to Intermin on a 100% basis

Current Board and Executive



Board and Management team +100 years collective experience in WA Goldfields

Peter Bilbe, Non-Executive Chairman

- Mining Engineer with over 40 years' experience
- Has held senior management positions at Mount Gibson Iron, Aztec Resources, Portman, Aurora Gold and Kalgoorlie Consolidated Gold Mines
- Experience across all aspects of operations, feasibility studies, exploration, corporate functions, financing, capital raisings and mergers and acquisitions
- Current Chairman of Independence Group and Adriatic Metals

Jon Price, Managing Director

- Metallurgist with more than 28 years' experience
- Former GM of St Ives and Paddington gold mines and founding Managing Director of Phoenix Gold which was acquired by Evolution Mining for \$74.3M in 2015
- At Phoenix, consolidated prospective tenure in the WA Goldfields and built 4Moz resources through exploration
- Experience across company management, exploration, development, construction and mining operations

Peter Hunt, Non-Executive Director

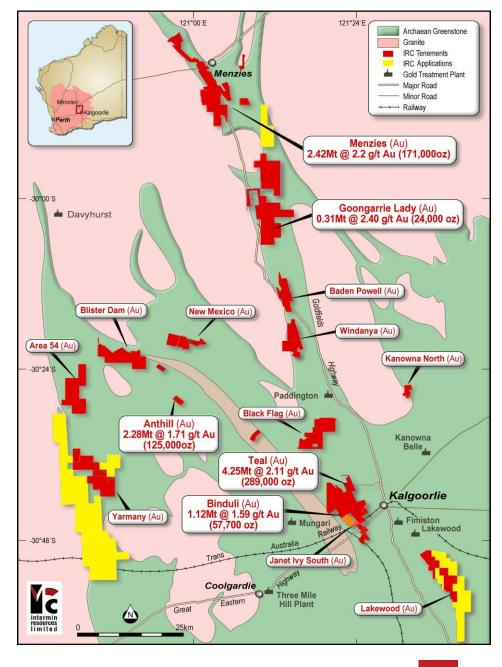
- Accountant with more than 40 years' experience
- Member of the Institute of Chartered Accountants in Australia and an experienced Company Director
- Chairman of the Company's Audit Committee

Grant Haywood, Chief Operating Officer

- Mining Engineer with over 26 years' experience in underground and open cut mining operations
- Extensive mining experience managing mining projects from Feasibility through to operations for junior and multi-national companies including Goldfields Ltd, Saracen mineral Holdings and Phoenix Gold Ltd

'Project Horizon' – a step change¹

- From current strong foundation, Intermin ultimately intends to establish a profitable, standalone production business
- To achieve the critical mass needed to underpin the desired profile, the following aspects need to be considered:
 - Large baseload feed with grades >1g/t Au, low strip ratios, good metallurgy and close to infrastructure
 - A dedicated processing facility acquired or constructed
 - Additional high-grade feed to enhance overall economics
- Due diligence was completed on a number of opportunities with the potential capacity to reach emerging mid-tier status:
 - Sustainable long term production profile
 - Resource and reserve growth potential
 - Competitive margins and cost profile,
- Any asset that satisfies these minimum hurdles will also need a pathway to deliver further upside



Proposed Merger with MacPhersons¹

- Merger Implementation Agreement signed in December 2018
- The consolidation of the two companies would deliver:
 - Large 507,000oz Boorara base load feed, with approvals in place for mine development and plant construction
 - Over 667,000oz of higher grade feed within easy trucking distance of Boorara on existing roads
 - Large highly prospective ground position for future resource growth in close proximity
 - An expedited pathway to production within 10km of Kalgoorlie-Boulder, with all material services and labour in place
 - Stronger balance sheet, larger market capitalisation, improved liquidity and greater market relevance
 - Exposure for all shareholders to multi commodities across a number of regions including vanadium, silver, zinc, copper²
- Scheme Booklet approved and dispatched to MRP shareholders with scheme meeting scheduled for 31 May 2019
- Implementation, subject to MRP shareholder and final court approval, estimated for June 2019

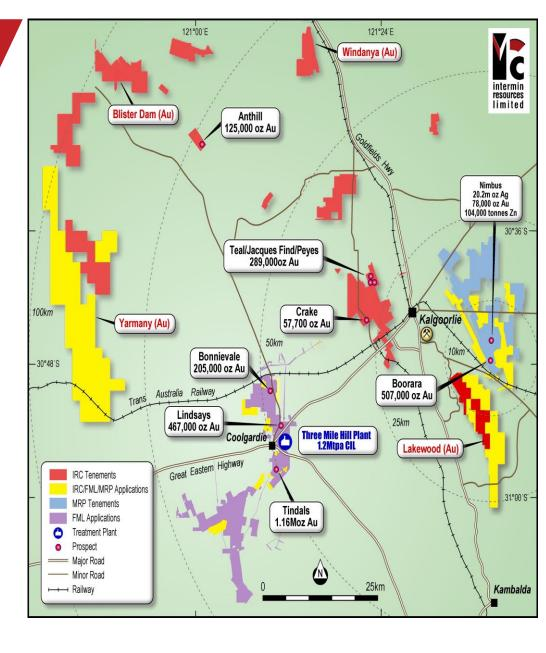
^{121°24′}E limited Blister Dam (Au) Anthil 125,000 oz Au Nimbus 20.2m oz Ag 78.000 oz Au 104,000 tonnes Zn Teal/Jacques Find/Peyes 289,000oz Au Kalgoorlié 100km Yarmany (Au) Crake 57,700 oz Au -30°48'S Boorara Australia Railwa 507,000 oz Au Coolgardie Lakewood (Au) Great Eastern Highway **IRC** Tenements IRC/MRP Applications MRP Tenements Prospect — Major Road Minor Road → Railway Kambalda

¹ As announced to the ASX on 11 and 14 December 2018. Minerals Resources and Ore Reserve estimates referenced in this Slide are as announced to the ASX by the Company on 18 December 2018, 11 December 2018, 24 October 2018, 24 October 2018, 28 June 2018 and 8 March 2016; by MacPhersons Limited on 11 December 2018 and 6 March 2018 See also the tables, important notes / cautionary statements and Competent Persons Statements and Confirmations in the Appendix to this Presentation (Slides 16 & 17), as announced to the ASX on 17 and 29 April 2019

² See forward looking and cautionary statements on Slides 2 and 20, and Merger Presentation released to the ASX on 6 February 2019

The Coolgardie gold project^{1,2}

- Exclusivity Deed signed with Focus Minerals for potential acquisition of the Coolgardie Gold Project¹
- The project comprises:
 - A quoted total of 2.1Moz in estimated Mineral Resources
 - A 1.2Mtpa CIL processing plant (currently on care and maintenance) and significant open cut and underground mining infrastructure
 - The newly discovered Bonnie Vale underground project with a current quoted Indicated Resource of 153,000oz grading 9.1g/t Au and PFS completed
 - The Brilliant open cut and underground project with a current quoted Mineral Resource of 475koz grading 2.5g/t Au
 - Significant open cut and underground resource growth potential across 235km² of tenure in the Coolgardie region
- Potential sale for A\$40m, comprising deferred payments in cash and shares over 3.5 years (with A\$1.5m in cash and \$2m in shares on completion if formal sale documentation is executed and all necessary approvals obtained)

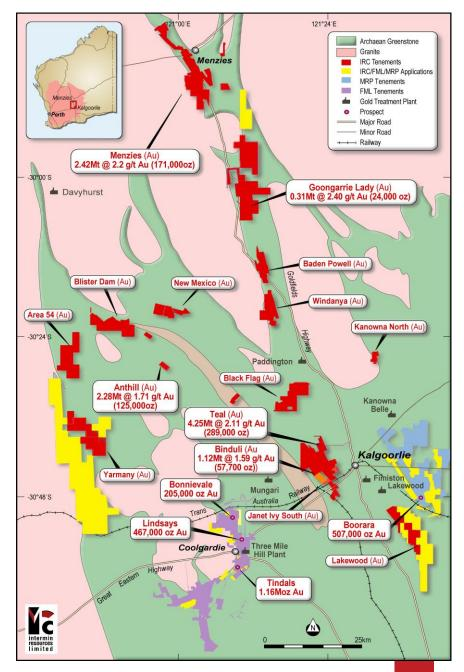


¹ As announced to the ASX by the Company on 11 February 2019. Minerals Resources and Ore Reserve estimates referenced in this Slide are as announced to the ASX by the Company on 18 December 2018, 11 December 2018, 24 October 2018, 24 October 2018, 28 June 2018 and 8 March 2016; by MacPhersons Limited on 11 December 2018 and 6 March 2018; and by Focus Minerals Limited on 30 May 2018, 24 April 2018, 13 October 2017, 29 May 2017 and 7 April 2017. See also the tables, important notes / cautionary statements and Competent Persons Statements and Confirmations in the Appendix to this Presentation (Slides 16 to 19).

² See forward looking and cautionary statements on Slides 2 and 20

Transformational step changes¹

- If completed, the proposed merger and the potential acquisition can provide the critical mass to expedite a long term stand alone production pathway
- If both transactions occur, the consolidated assets would comprise:
 - A significant resource and reserve base
 - High grade ore sources including the Bonnie Vale underground project
 - A large base load feed stock at Boorara with development approvals in place
 - Extensive landholding with significant exploration upside
 - Strong technical and corporate team with experience in exploration, mine development, mill construction and operations
 - Tight capital structure with strong supportive shareholder base



¹ As announced to the ASX by the Company on 11 and 14 December 2018, and 11 February 2019 respectively. Minerals Resources and Ore Reserve estimates referenced in this Slide are as announced to the ASX by the Company on 18 December 2018, 11 December 2018, 24 October 2018, 24 October 2018, 28 June 2018 and 8 March 2016; by MacPhersons Limited on 11 December 2018 and 6 March 2018; and by Focus Minerals Limited on 30 May 2018, 24 April 2018, 13 October 2017, 29 May 2017 and 7 April 2017. See also the tables, important notes / cautionary statements and Competent Persons Statements and Confirmations in the Appendix to this Presentation (Slides 16 to 20).

Joint ventures, divestments and royalties ¹



- Intermin has a number of joint ventures in place at no cost to the Company – significant leverage to a total potential spend of \$7M by joint venture partners
- JVs provide exposure to active projects with quality partners while Company's focus remains on building a mid-tier gold business
- Strategy has shown ability to realise value Lehman's JV sold for A\$2.5M cash and 2.5% royalty²

IRC retains 25%

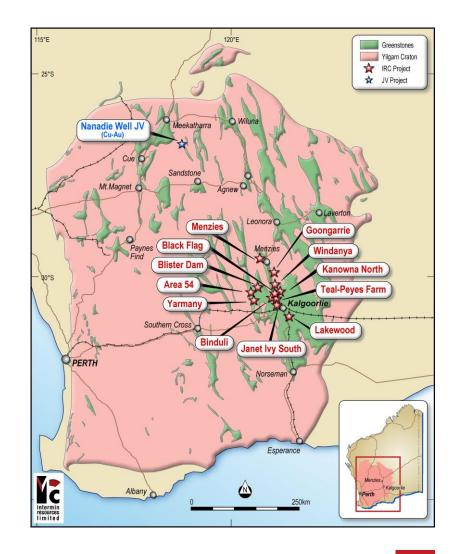
The Nanadie Well (Mithril, ASX:MTH) cover 60km² in the Murchison region focused on gold, copper, nickel, cobalt and PGE exploration

Lehman's JV (Saracen, ASX:SAR)
Recently divested for A\$2.5m in cash and 2.5% NSR to 100,000 ounces

Menzies/Goongarrie JV (Eastern Goldfields, ASX:EGS)

Recently terminated with projects now returned to IRC on a 100% basis

Royalty of \$0.50/t covering the Janet Ivy lease (owned by Zijin) now payable with ~A\$800k received in 2018

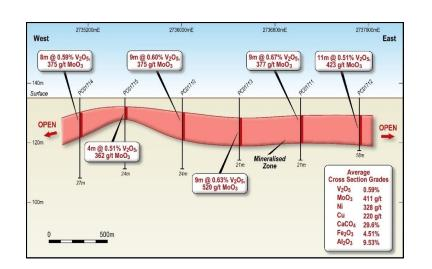


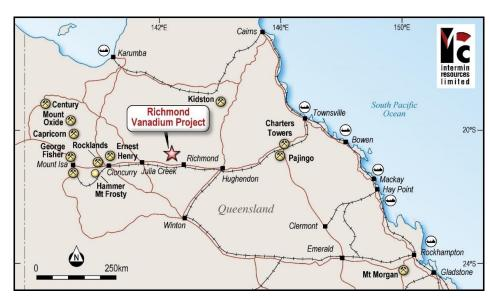
Richmond Vanadium JV



Potential to become a major supplier of Vanadium to the energy storage and steel markets

- Located in central north Queensland and close to existing infrastructure including a gas pipeline, major highway and railway linked to Townsville Port
- JV in place with Chinese backed AXF Vanadium which can earn 75% by spending \$6M over five years to March 2021 – \$1m spent and first earn in stage complete
- The global Inferred Mineral Resource for Richmond totals 2,579Mt grading 0.32% $\rm V_2O_5$ at a 0.29% cut-off grade, making it one of the largest Vanadium deposits in the world¹
- Initial development targeting Lilyvale resource 671Mt grading 0.35% V₂O₅¹





- Updated Mineral Resource estimate compiled to account for tenement boundary changes and to ensure compliance with JORC 2012 Reporting
- Metallurgical testwork being conducted in two of China's leading vanadium research laboratories
- Initial testwork focused on pre-concentration steps to upgrade the ore using physical separation of the coarse fraction prior to downstream metal extraction processes
- Results from the testwork confirm ability to upgrade to 1.6% V₂O₅ and 1.5% 2% V₂O₅ being targeted in further testwork underway²
- 17,500m infill drilling underway to inform the PFS due for completion by January 2020²

¹ As announced to the ASX on 20 March 2018

² As announced to the ASX on 26 November 2018

Next steps¹



In FY2020, should both transactions proceed, the Company aims to complete the following:

Integrate all projects and complete a Pre-Feasibility Study to assess a development and production pathway by Jan 2020

Re-assess drilling priorities across the entire portfolio with focus on resource conversion to reserve

Complete engineering assessment of the processing plant and associated infrastructure

Complete priority
extensional and infill drilling
at Coolgardie including the
Bonnie Vale and Brilliant
gold projects and compile
updated geological models

Complete a drill out of the current Boorara resource envelope and compile an updated geological model for inclusion in the PFS and estimation of reserves

Undertake any further technical and approvals work required to inform the PFS and DFS

Continue stakeholder engagement with all relevant parties

On successful completion of the PFS, advance the DFS and project financing options by June 2020

Intermin value proposition¹



Intermin has demonstrated its ability to generate cash from mining and self-fund aggressive exploration and acquisitions since 2016

Enviable peer comparison on any metric

Safe jurisdiction with strong A\$ gold price and projects in close proximity of all required infrastructure, services and labour

If the MacPhersons merger and potential acquisition of the Coolgardie Gold Project are both successfully implemented, the Company (to be renamed Horizon Minerals) would host:

- A significant resource and reserve base
- A 1.2Mtpa processing facility and mining infrastructure
- Over 1,300km² of highly prospective tenure on major shear zones in the West Australian Goldfields
- A clear pathway to a stand alone emerging mid-tier gold production business
- Exposure to multiple commodities across several regions (including the Richmond vanadium joint venture, Nimbus silver-zinc project, Nanadie Well Copper-PGE joint venture, Nepean nickel project and Coolgardie lithium and rare earth joint venture)
- A strong board and technical executive team with over 150 years' experience in exploration, mine development, mill construction, operations and corporate

Contact information

Jon Price

MSc (Mineral Economics) MAusIMM, MAICD Managing Director

T: +61 (08) 9386 9534 **F**: +61 (08) 9389 1597

E: admin@intermin.com.au

W: www.intermin.com.au

PO Box 1104 Nedlands WA 6909 163 Stirling Highway Nedlands WA 6009

ACN: 007 761 186 ABN: 88 007 761 186

ASX Code: IRC



Jeff Williams

BSc (Mining Eng), MBA, FAusIMM Managing Director

T: +61 (08) 9068 1300 **F**: +61 (08) 9068 1310

E: info@mrpresources.com.au **W:** www.mrpresources.com.au

PO Box 10977 Kalgoorlie WA 6433

ACN: 139 357 967 ABN: 98 139 357 967

ASX Code: MRP





Appendix – IRC JORC resource statement



Intermin Resources Limited – Summary of Gold Mineral Resources (at a 1g/t Au cut-off grade)

Deposit		Measured		Indicated				Inferred		Total Resource			
(1g/t cut-off)	Mt	Au (g/t)	Oz	Mt	Au (g/t)	Oz	Mt	Au (g/t)	Oz	Mt	Au (g/t)	Oz	
Teal				2.91	2.08	194,848	1.34	2.19	94,140	4.25	2.11	288,833	
Menzies				0.77	2.52	62,400	1.65	2.14	108,910	2.42	2.20	171,310	
Anthill				1.51	1.76	85,495	0.77	1.61	40,084	2.28	1.71	125,582	
Goongarrie	0.17	2.62	14,000	0.10	2.15	6,900	0.04	2.14	3,000	0.31	2.40	23,900	
Binduli				0.74	1.67	39,900	0.38	1.45	17,800	1.12	1.59	57,700	
TOTAL	0.17	2.62	14,000	6.03	2.00	389,500	4.18	1.96	264,000	10.38	2.00	667,500	

Intermin Resources Limited – Summary of Vanadium / Molybdenum Mineral Resources (at 0.29% V₂O₅ cut-off grade)

Category	Tonnage (Mt)	Grade % V₂O₅	Grade g/t MoO ₃	Notes
Inferred (1)	1,764	0.31	253	(1) Rothbury
Inferred (2)	671	0.35	274	(2) Lilyvale
Inferred (3)	96	0.33	358	(3) Manfred
Inferred (4)	48	0.31	264	(4) Burwood (100% metal rights)
TOTAL	2,579	0.32	262	

Confirmation

The information in this Presentation that relates to the Company's Mineral Resources estimates or Ore Reserves estimates is extracted from and was originally reported in the Company's ASX announcements "Mineral Resource Grows at Menzies Gold Project" dated 8 March 2016, "Intermin Announces World-Class Vanadium Resource" dated 20 March 2018, "Teal Gold Mine Update" dated 27 June 2018, Goongarrie Lady Feasibility Study Delivers Positive Economic Results" dated 28 June 2018, "Intermin's Mineral Resources Grow 30% to Over 560,000 Ounces" and "Quarterly Activities Report For the Period Ended" dated 24 October 2018, "Intermin and MacPhersons Agree to Merge – Creation of a New Gold Company Horizon Minerals Ltd" dated 11 December 2018 and "Anthill Resource Grows to Over 125,000 Ounces" dated 18 December 2018, each of which is available at www.asx.com.au. The Company confirms that it is not aware of any new information or data that materially affects the information included in the original market announcements and that all material assumptions and technical parameters underpinning the estimates in those announcements continue to apply and have not materially changed. The Company confirms that the form and context of the Competent Person's findings in relation to those Mineral Resources estimates or Ore Reserves estimates have not been materially modified from the original market announcements.

Appendix – MRP JORC resource statement



Boorara Gold Resource (at	a 0.5 g/t Au	cut-off grad	le)
Category	Tonnes	Grade	Ounces
	Mt	Au (g/t)	(k'000)
Measured Resource	6.11	0.92	181
Indicated Resource	7.26	0.97	227
Inferred Resource	3.08	1.00	99
Total Resource	16.45	0.96	507

Nimbus All Lodes (bottom cuts 12 g/t Ag, 0.5% Zn, 0.3 g/t Au)											
Category	Tonnes	Grade	Grade	Grade	Ounces	Ounces	Tonnes				
	Mt	Ag (g/t)	Au (g/t)	Zn (%)	Ag (Moz's)	Au (k'000)	(k'000)				
Measured Resource	3.62	102	0.09	1.2	11.9	10	45				
Indicated Resource	3.18	48	0.21	1.0	4.9	21	30				
Inferred Resource	5.28	20	0.27	0.5	3.4	46	29				
Total Resource	12.08	52	0.20	0.9	20.2	77	104				

Confirmation

The information in this Presentation that relates to MacPhersons Limited's Mineral Resources estimates on the Boorara Gold Project and Nimbus Silver Zinc Project is extracted from and was originally reported in Intermin's and MacPhersons' ASX Announcement "Intermin and MacPhersons Agree to Merge – Creation of a New Gold Company Horizon Minerals Ltd" dated 11 December 2018 and in MacPhersons' ASX announcements "Quarterly Activities Report" dated 25 October 2018, "BOORARA GOLD PROJECT TOTAL GOLD RESOURCE up 118% to 507,000 OUNCES" dated 6th March 2018, "New High Grade Nimbus Silver Core Averaging 968 g/t Ag" dated 10th May 2016, "Boorara Trial Open Pit Produced 1550 Ounces" dated 14 November 2016 and "Nimbus Increases Resources" dated 30th April 2015, each of which is available at www.asx.com.au. The Company confirms that it is not aware of any new information or data that materially affects the information included in the original market announcements and that all material assumptions and technical parameters underpinning the estimates in those announcements continue to apply and have not materially changed. The Company confirms that the form and context of the Competent Person's findings in relation to those Mineral Resources estimates have not been materially modified from the original market announcements.

Appendix – FML Resource and Reserve statement



Coolgardie Gold Project – Summary of Mineral Resources and Ore Reserves

	-			•								
	Measured Resources			Indicated Resources			Inferred Resources			Total Resources		
	Tonnes '000t	Grade Au g/t	Ounces	Tonnes '000t	Grade Au g/t	Ounces	Tonnes '000t	Grade Au g/t	Ounces	Tonnes '000t	Grade Au g/t	Ounces
COOLGARDIE GOLD PROJECT												
Tindals Project - UG	268	4.5	39,000	1,872	3.9	234,500	942	4.0	120,000	3,082	4.0	393,500
Tindals Project - Surface				8,707	2.2	616,500	2,191	2.2	154,500	10,898	2.2	771,000
Tindals Project	268	4.5	39,000	10,579	2.5	851,000	3,133	2.7	274,500	13,980	2.6	1,164,500
Bonnie Vale Project				519	9.1	152,500	420	3.9	52,500	939	6.8	205,000
Lindsays-Bayleys Project				4,350	1.7	238,000	3,327	2.1	229,000	7,677	1.9	467,000
Three Mile Hill Project				2,122	1.7	113,500	156	1.7	8,500	2,278	1.7	122,000
Norris Project							2,440	2.2	169,000	2,440	2.2	169,000
Total Coolgardie	268	4.5	39,000	17,570	2.4	1,355,000	9,476	2.4	733,500	27,314	2.4	2,127,500

	F	Proven Reserve	es	Р	robable Reserv	es	Total Reserves			
	Tonnes '000t	Grade Au g/t	Ounces	Tonnes '000t	Grade Au g/t	Ounces	Tonnes '000t	Grade Au g/t	Ounces	
COOLGARDIE GOLD PROJECT										
Tindals Project - UG						0	0	0.0	0	
Tindals Project - Surface						0	0	0.0	0	
Tindals Project						0	0	0.0	0	
Bonnie Vale Project				625	6.2	124,000	625	6.2	124,000	
Lindsays-Bayleys Project						0	0	0.0	0	
Three Mile Hill Project				1,016	1.4	47,000	1,016	1.4	47,000	
Stocks							0	0.0	0	

Competent Person's Statement and Confirmation and Important Notes / Cautionary Statements Please see the following slide for detail.

Coolgardie Gold Project – important notes



Competent Person's Statement and Confirmations – Mineral Resources

The information in this Presentation that relates to Focus' Mineral Resources estimates for the Coolgardie Gold Project is based on information originally reported in Focus' ASX announcements "Mineral Resource Update for Bonnie Vale Deposit" dated 30 May 2018, "Annual Report for the Year Ended 31 December 2017" dated 24 April 2018, "PFS Completion and Ore Reserve Upgrade" dated 13 October 2017, "Amended Greenfields Resource Update" dated 29 May 2017 and "Brilliant Mineral Resource Increased 26%; PFS Exploration Ongoing" and has been included in this report by Hannah Kosovich. Ms Kosovich is a Member of the Australian Institute of Geoscientists. Ms Kosovich is a part time employee of Focus Minerals Limited and has sufficient experience which is relevant to the style of mineralisation and type of deposit under consideration and to the activity which she is undertaking to qualify as a Competent Person as defined in the 2012 edition of the "Australasian Code for Reporting of Exploration Results, Mineral Resource and Ore Reserves" ("JORC Code 2012"). Ms Kosovich has confirmed that the information in Focus' previous ASX announcements referred to in this Presentation is an accurate representation of the available data and studies for the Coolgardie Gold Project, and has given her consent to the inclusion in this presentation of the matters in the form and context in which it appears.

The information, except for Bonnie Vale, Brilliant and Greenfields was prepared and first disclosed under the JORC Code 2004. It has not been updated since to comply with the JORC Code 2012 on the basis that the information has not materially changed since it was last reported. Bonnie Vale, Brilliant and Greenfields are reported under the JORC Code 2012.

Confirmation - Ore Reserves

The information in this Presentation that relates to Focus' Ore Reserves estimates for the Coolgardie Gold Project is based on information originally reported in Focus' ASX announcements "Mineral Resource Update for Bonnie Vale Deposit" dated 30 May 2018, "Annual Report for the Year Ended 31 December 2017" dated 24 April 2018, "PFS Completion and Ore Reserve Upgrade" dated 13 October 2017, "Amended Greenfields Resource Update" dated 29 May 2017 and "Brilliant Mineral Resource Increased 26%; PFS Exploration Ongoing", each of which is available at www.asx.com.au. The Company confirms that it is not aware of any new information or data that materially affects the information included in the original market announcements and that all material assumptions and technical parameters underpinning the estimates in those announcements continue to apply and have not materially changed. The Company confirms that the form and context of the Competent Person's findings in relation to those Mineral Resources estimates or Ore Reserves estimates have not been materially modified from the original market announcements.

Important Notes / Cautionary Statement

Please note:

- 1. The information in this Presentation that relates to Focus' Mineral Resources estimates for the Coolgardie Gold Project has been reported by Focus and not the Company. The source of the reporting of these Mineral Resources estimates is identified in the preceding Competent Person's Statement and Confirmation.
- 2. With the exception of the Bonnie Vale Project, the Brilliant deposit (which forms part of the Tindals Project) and the Greenfields deposit (which forms part of the Three Mile Hill Project), Focus' Mineral Resources estimates referred to in this report were prepared and first disclosed under the 2004 edition of the JORC Code ("2004 JORC Code Estimates"). They have not been updated since to comply with the JORC Code 2012 on the basis that Focus' has determined that the information has not materially changed since it was last reported. Bonnie Vale, Brilliant and Greenfields are reported in accordance with the JORC Code 2012.
- 3. A Competent Person has not done sufficient work to classify the 2004 JORC Code Estimates in accordance with the JORC Code 2012. It is possible that following evaluation and/or further exploration work the currently reported estimates may materially change and hence will need to be reported afresh under and in accordance with the JORC Code 2012.
- 4. Nothing has come to the attention of the Company that causes it to question the accuracy or reliability of Focus' 2004 JORC Code Estimates but the Company has not independently validated the 2004 JORC Code Estimates and therefore is not to be regarded as reporting, adopting or endorsing the 2004 JORC Code Estimates.
- 5. The Company is not aware of the following matters: the work programs on which the 2004 JORC Code Estimates were based; the key assumptions, mining and processing parameters and methods used to prepare the 2004 JORC Code Estimates; or any more recent estimates or data relevant to the reported mineralisation available to Focus.
- 6. The proposed Coolgardie Gold Project transaction referred to in this Presentation (**Proposed Transaction**) remains subject to the negotiation of, and entry into, formal binding documentation and the receipt of necessary approvals. There is no assurance that the Proposed Transaction will proceed. Accordingly, the Company is not currently in a position to comment on the evaluation and/or exploration work that needs to be completed to report the 2004 JORC Code Estimates as Mineral Resource Estimates in accordance with the JORC Code 2012, or regarding any evaluation and/or exploration work it might undertake were the Proposed Transaction work it might undertake were the Proposed Transacti

Forward looking and cautionary statements



As noted on Slide 2, some statements in this Presentation regarding estimates or future events are forward looking statements. They include indications of, and guidance on, future earnings, cash flow, costs and financial performance. Forward looking statements include, but are not limited to, statements preceded by words such as "planned", "expected", "estimated", "may", "scheduled", "intends", "believes", "believes", "potential", "could", "nominal", "conceptual" and similar expressions. Forward looking statements, opinions and estimates included in this Presentation are based on assumptions and contingencies which are subject to change without notice, as are statements about market and industry trends, which are based on interpretations of current market conditions. Forward looking statements are provided as a general guide only and should not be relied on as a guarantee of future performance. Forward looking statements may be affected by a range of variables that could cause actual results to differ from estimated results, and may cause the Company's actual performance and financial results in future periods to materially differ from any projections of future performance or results expressed or implied by such forward looking statements. These risks and uncertainties include but are not limited to liabilities inherent in mine development and production, geological, mining and processing technical problems, the inability to obtain any additional mine licenses, permits and other regulatory approvals required in connection with mining and third party processing operations, competition for among other things, capital, acquisition of reserves, undeveloped lands and skilled personnel, incorrect assessments of the value of acquisitions, changes in commodity prices and exchange rate, currency and interest fluctuations, various events which could disrupt operations and/or the transportation of mineral products, including labour stoppages and severe weather conditions, the demand for and availability of transportation

Statements regarding plans with respect to the Company's mineral properties may contain forward looking statements in relation to future matters that can only be made where the Company has a reasonable basis for making those statements.

The forward looking statements in this Presentation are based on current expectations, estimates, forecasts and projections about the Company and the industry in which it operates. They do, however, relate to future matters and are subject to various inherent risks and uncertainties. Actual events or results may differ materially from the events or results expressed or implied by any forward looking statements. The past performance of the Company is no guarantee of future performance.

None of Intermin Resources Limited or its directors, officers, employees, agents or contractors makes any representation or warranty (either expressed or implied) as to the accuracy or likelihood of fulfilment of any future looking statement, or any events or results expressed or implied in any forward looking statement, except to the extent required by law.

You are cautioned not to place undue reliance on any forward looking statement. The forward looking statements in this Presentation reflect views held only as at the date of this Presentation.

The Company believes that it has a reasonable basis for making the forward looking statements in the Presentation, including with respect to any production targets and financial estimates, based on the information contained in this and previous ASX announcements.