



Australian gold producer with exceptional growth opportunity

AMEC Conference Perth June 2017

Disclaimers and Important Information



This presentation includes certain statements that may be deemed 'forward-looking statements'. All statements that refer to any future production, resources or reserves, exploration results and events or production that Blackham Resources Ltd ('Blackham' or 'the Company') expects to occur are forward-looking statements. Although the Company believes that the expectations in those forward-looking statements are based upon reasonable assumptions, such statements are not a guarantee of future performance and actual results or developments may differ materially from the outcomes. This may be due to several factors, including market prices, exploration and exploitation success, and the continued availability of capital and financing, plus general economic, market or business conditions. Investors are cautioned that any such statements are not guarantees of future performance, and actual results or performance may differ materially from those projected in the forward-looking statements. The Company does not assume any obligation to update or revise its forward-looking statements, whether as a result of new information, future events or otherwise.

The information contained in the report that relates to Exploration Targets and Exploration Results at the Matilda Gold Project is based on information compiled or reviewed by Mr Bruce Kendall, who is a full-time employee of the Company. Mr Kendall is a Member of the Australian Institute of Geoscientists and has sufficient experience which is relevant to the style of mineralisation and type of deposit under consideration and to the activity which is being undertaken to qualify as a Competent Person as defined in the 2012 Edition of the 'Australasian Code for Reporting of Exploration Results, Mineral Resources and Ore Reserves'. Mr Kendall has given consent to the inclusion in the report of the matters based on this information in the form and context in which it appears.

The information contained in the report that relates to Mineral Resources is based on information compiled or reviewed by Mr Marcus Osiejak, who is a full-time employee of the Company. Mr Osiejak, is a Member of the Australian Institute of Mining and Metallurgy and has sufficient experience which is relevant to the style of mineralisation and type of deposit under consideration and to the activity which is being undertaken to qualify as a Competent Person as defined in the 2012 Edition of the 'Australasian Code for Reporting of Exploration Results, Mineral Resources and Ore Reserves'. Mr Osiejak has given consent to the inclusion in the report of the matters based on this information in the form and context in which it appears.

With regard to the Matilda/Wiluna Gold Operation Mineral Resources, the Company is not aware of any new information or data that materially affects the information included in this report and that all material assumptions and parameters underpinning Mineral Resource Estimates as reported in the market announcements dated 13 December 2016 and 23 January 2017 continue to apply and have not materially changed.

The information contained in the report that relates to ore reserves at the Matilda Gold Project is based on information compiled or reviewed by Matthew Keenan. Matthew Keenan confirmed that he has read and understood the requirements of the 2012 Edition of the Australasian Code for Reporting of Exploration Results, Mineral Resources and Ore Reserves (JORC Code 2012 JORC Edition). He is a Competent Person as defined by the JORC Code 2012 Edition, having five years' experience which is relevant to the style of mineralisation and type of deposit described in the Report, and to the activity for which he is accepting responsibility. He is a Member of The Australasian Institute of Mining and Metallurgy, has reviewed the Report to which this consent statement applies and is an employee working for Entech Pty Ltd having been engaged by Blackham Resources Ltd to prepare the documentation for the Matilda Gold Project on which the Report is based, for the period ended 17 June 2016. He disclosed to the reporting company the full nature of the relationship between himself and the company, including any issue that could be perceived by investors as a conflict of interest. He verifies that the Report is based on and fairly and accurately reflects in the form and context in which it appears, the information in his supporting documentation relating to Ore Reserves.

2





Gold producer with exceptional growth opportunity

- Matilda/Wiluna Gold production commenced in Oct' 2016 and production ramping up
- Market cap ~ A\$107M with strong liquidity ~ A\$17/resource oz
- Resource 6.4Moz @ 3.2g/t, 4 large scale gold systems & over 1,000km² landholding⁽¹⁾
- Preliminary Expansion study confirms plan to grow production beyond 200kozpa with long mine life⁽¹⁾

Corporate Information



$C\Delta$	DI.	ΓΔΙ	6.	TRI	CT	URE
			. ა	INU	, C I	UKL

Market cap. @ A\$0.315	A\$107M
Shares on issue	339M
Strong Liquidity - 1 month volume	53M
Options @ avg \$0.25/share	29M
Cash - 31 Mar' 2017	A\$35M
Debt - 31 Mar' 2017	-A\$39M

SHAREHOLDER ANALYSIS

Hunter Hall	10.7%
Institutional – Australia	24%
Institutional - Europe & UK	10%
Institutional - Nth America	7%
Institutional – Asia	2%
Retail	47%
Directors and management	5%
Top 20	62%

BOARD OF DIRECTORS & KEY MANAGEMENT

Jul 15

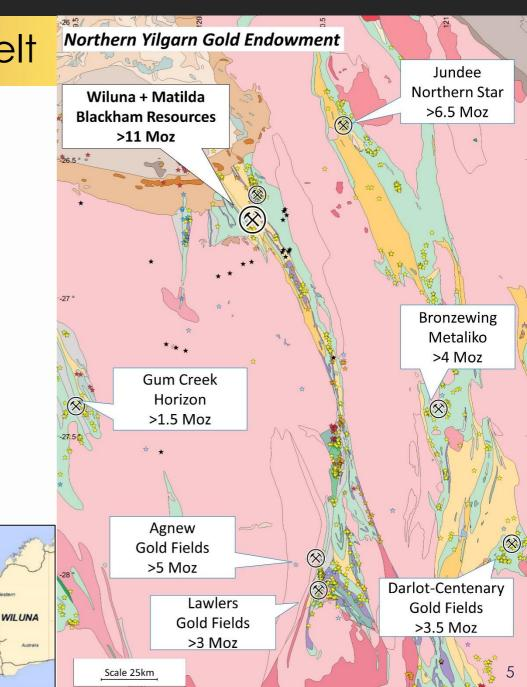
Jul 14

. *\		0.50
		0.75
3 year cha	rt	1.00
Alan Thom	Expansion Study Mgr	Mining Evaluation & Develop't High: 1.175
Richard Boffey	Matilda GM	Development & Operations
Peter Rozenauers	Non-Exec Director	Mining Finance & Corporate
Greg Miles	Non-Exec Director	Geology & Mining Evaluation
Milan Jerkovic	Non-Exec Chairman	Mining Develop't & Operation
Bryan Dixon	Managing Director	Mining Develop't & Corporate
DOARD OF DIREC	IONS & KEI MANA	CLATEINI

Jul 16

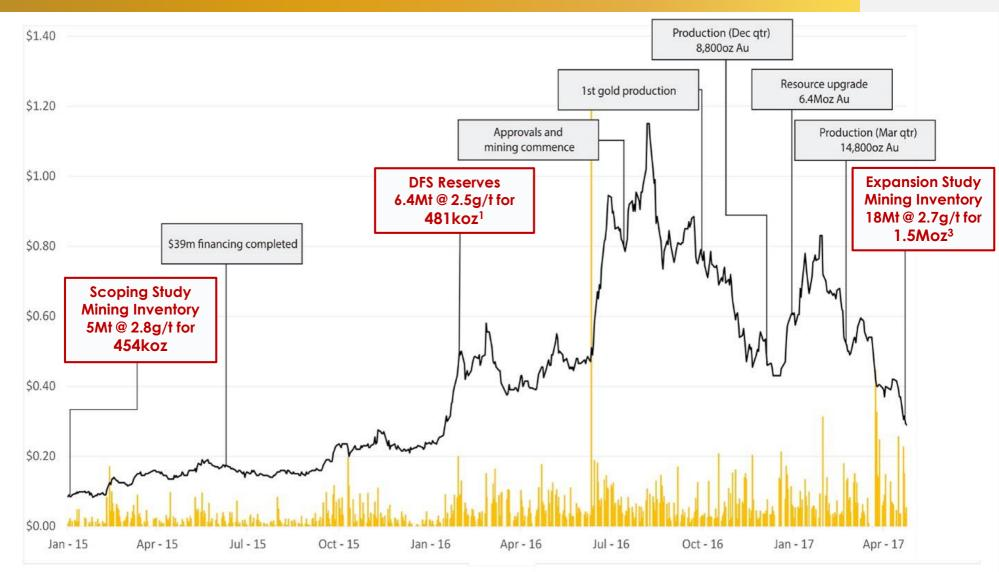
Australia's biggest gold belt

- In Australia's largest gold belt stretching from Norseman through Kalgoorlie to Wiluna
- Regional endowment > 40Moz
- Matilda/Wiluna Operation has over 11Moz endowment including >4.3Moz of past production – largest endowment in region
- Positioned economic development of existing resources and new discoveries



Evolution from explorer to producer





¹⁾ Refer to ASX release dated 24th Feb'16

Refer to ASX releases dated 13th Dec'16 and 23rd Jan'17

Refer to ASX release dated 8th May'17

Gold production increasing again

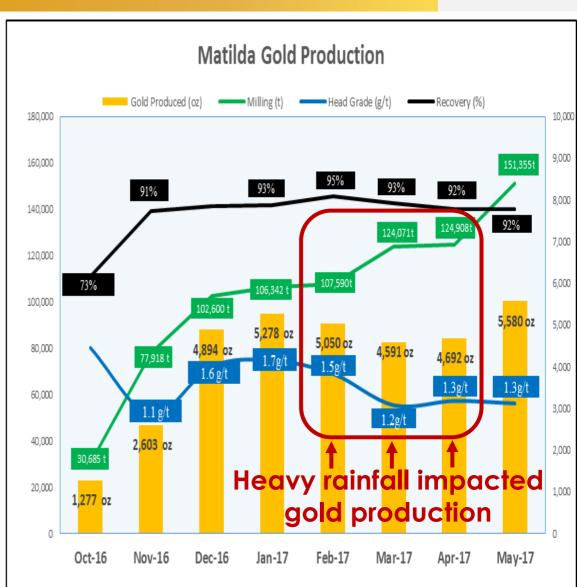


Mill throughput increased

- Wiluna mill throughput has increased every month
- Weather impact throughput during Feb-Apr'17
- Record May'17 throughput 151,000t= 1.8Mtpa annualised (DFS 1.7Mtpa)

Grade profile increasing after rainfall impacting supply of high grade ore

- High rainfall resulted in low grade stockpiles representing 8% of April and 29% of May plant feed
- M4 and Galaxy expected to provide better grade profile
- M4 & Galaxy ore structures are visible in the pits
- First Golden Age tonnes expected to increase during June



Gold production increasing



Table 1 – Gold Production increasing quarter on quarter

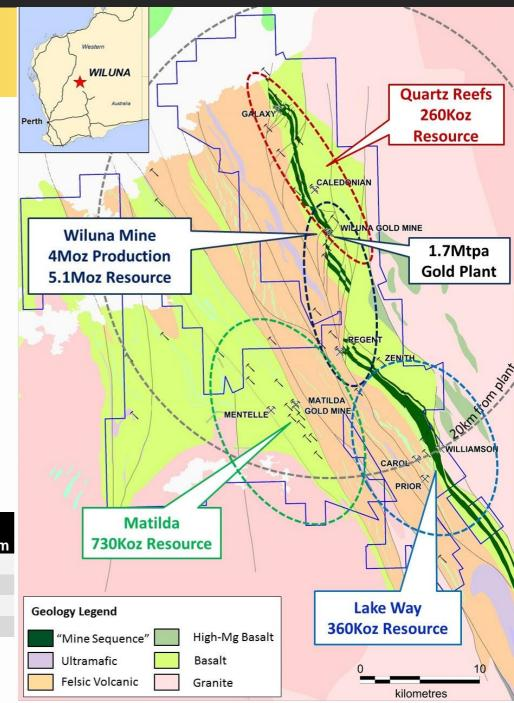
	Dec Qtr	Mar Qtr	Apr/May	YTD
Total Milled	211,203	338,004	276,263	825,470
Mill Feed Grade Au	1.5	1.5	1.3	1.4
Overall Plant Recovery	88.5	91.7%	91.7%	90.8%
Gold Produced	8,773	14,920	10,273	33,965

- Record May throughput 151,000t = 1.8Mtpa annualised (nameplate 1.7Mtpa)
- ullet Low grade stockpiles made up 8% of April and 29% of May plant feed
- Record open pit material movements for May'17 confirms targeted open pit mining rates
- Increased M4, Galaxy and Golden Age tonnes during Jun'17 to Dec'17 is expected to provide better mill head grade profile
- Record gold production in May'17 expected to be beaten in Jun'17
- FY'17 Gold Production guidance 40-42,000oz for ~ 8 months production

Large Scaleable geology

- Resource 63Mt @ 3.2 g/t for 6.4Moz Au (1)
 49% indicated resource level
- Consolidated Wiluna goldfield with all deposits < 20km of plant
- Good mix of open pit & high grade UG ore
- +1,000km² of tenure & 55km of strike
- 4 large gold systems capable of sustaining a long mine life
- Averaged gold production of 101,000ozpa over 27 years of operations

	Past Production	Resources koz	Drilling km	Strike km
Matilda	>200koz	730	246	7
Quartz reefs	>300koz	260	73	15
Lake Way	42koz	360	92	9
Wiluna	>4Moz	5,070	1,350	7



Blackham's mid tier producer ambitions



Wiluna Expansion Study confirms +200kozpa long mine life opportunity

Preliminary Expansion Study Highlights¹

Planning for Stage 2B combined processing capacity of 3.2Mtpa and to maintain +200,000ozpa gold production

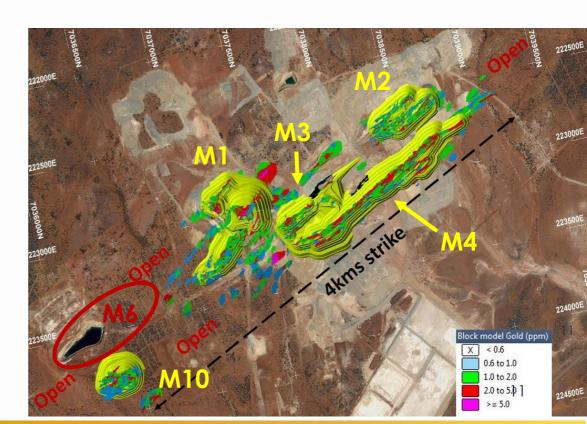
- Targeted Production 1.3Mtpa and growing
 - Base load Open Pit Mining Inventory
 14Mt @ 2.0g/t for 890koz
 - High grade Underground Mining Inventory
 4Mt @ 4.9g/t for 630koz
 - Total Mining Inventory 18Mt @ 2.7g/t for 1.52Moz
- LOM All in sustaining costs A\$1,170/oz or U\$\$860/oz
- Stage 2A Capital \$24.9M for circa 0.75Mtpa
- Stage 2B Capital \$80.5M for combined capacity 3.2Mtpa

Matilda Mine – Base Load Ore and Growing



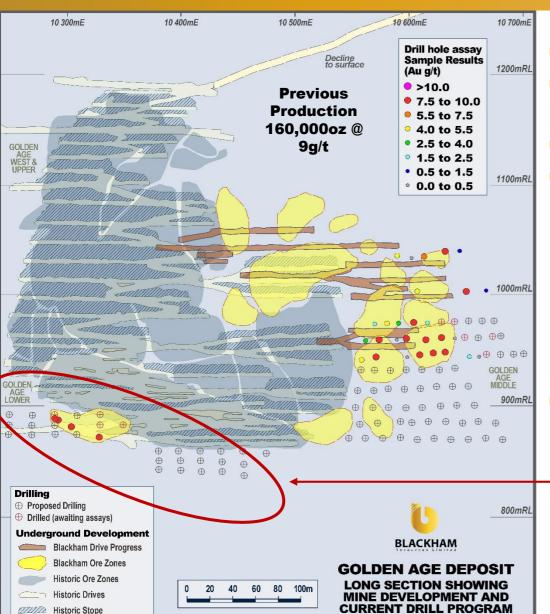
- 10kms stacked, repeating gold lodes
- Soft, deeply weathered oxide ore
- Production (1987-1993):
 - 2.2 Mt@ 2.6g/t = 181,000oz au
- Mine Plan
- 3.7Mt @ 1.8g/t for 213,000oz Au¹⁾
- Soft rock & ore with significant free dig
- Designing new M6 pit to the south following recent drill success
- Currently mining M4 pit which is 2kms long

Resources	Mt	Grade	Koz
Measured	0.2	2.0	13
Indicated	7.7	1.8	445
Inferred	4.9	1.7	270
Total	12.8	1.8	728



Golden Age – High Grade Quartz Reef

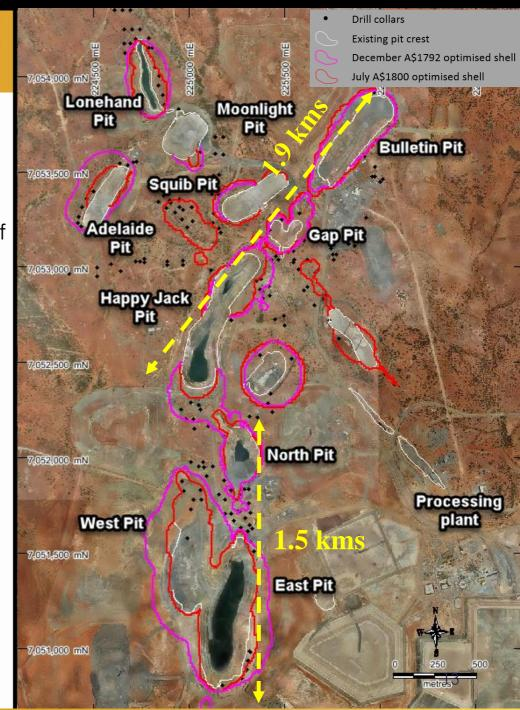




- UG produced 160,000oz Au @ 9.0g/t
- Middle Resource 290kt @ 9.0g/t for 85,000oz
- Grade control drilling of 15m by 15m
- Recent GA middle high grade results
 - 1.3m @ 97.0g/t Au (126g*m)
 - 1.9m @ 25.3g/t Aυ (48g*m)
 - 2.3m @ 14.1g/t Au (32g*m)
 - 1.1m @ 17.8g/t Aυ (20g*m)
 - 0.9m @ 24.4g/t Au (22g*m)
 - 2.1m @ 8.1g/t Au (17g*m)
- New lower zone discovery
 - 0.5m @ 118g/t (59g*m)
 - 0.9m @ 36.6g/t (33g*m)
 - 3.0m @ 15.4g/t (46g*m)
 - 2.0m @ 10.5g/t (21g*m)

Stage 2: Wiluna 5.1Moz

- Total resources 41Mt @ 3.9g/t for 5.1Moz (1) -
 - OP resources 16Mt @ 2.5g/t for 1.3Moz
 - UG resources 24Mt @ 4.7g/t for 3.7Moz
- Operating history gives good understanding of processing costs & recoveries
 - 83% average recoveries over 20 years
 - opportunities to improve floatation recoveries
- Mining plan is the key to unlocking the value
 - Substantial mine development 5 declines
 - One open pit and two declines operating gives flexible and sustainable mine plan
- Feasibility and scoping confirms sulphides are economic - AISC A\$1,170/oz
- Estimating maiden Wiluna open pit mine plan following successful maiden resources
- 49,000m infill and extension programme completed



Blackham's mid tier producer ambitions



Wiluna Expansion Study confirms +200kozpa long mine life opportunity

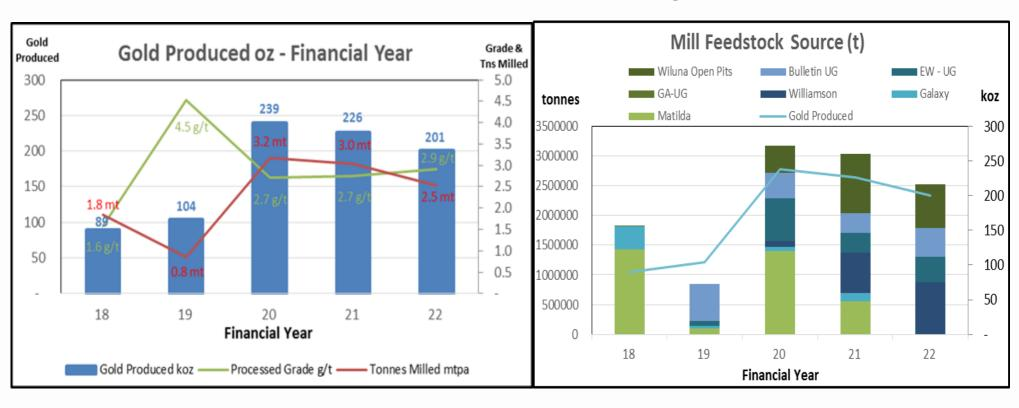
Preliminary Expansion Study Highlights

- Staged pathway to a flexible processing facility capable of unlocking the value of the both oxide and sulphide resources
- Combined oxide/sulphide operation has the ability to produce over 200,000oz
 Au per annum with a long mine life
- Completed 49,000m Wiluna open pit resource and reserve drilling programme has the potential to strengthen and lengthen the base load reserves profile
- Wiluna underground has 23Mt @ 4.7g/t for 3.3Moz outside the mine plan with the economics still to be fully evaluated which will include assessing at bulk mining opportunities.
- Ability to finance expansion capital out of Stage 1 cash flow and debt re-sizing

Gold production ramping up further



Wiluna Expansion Study confirms +200kozpa long mine life opportunity



Ramp up of production will be timed based on Stage 1 cash flow being matched to Stage 2 capital requirements.

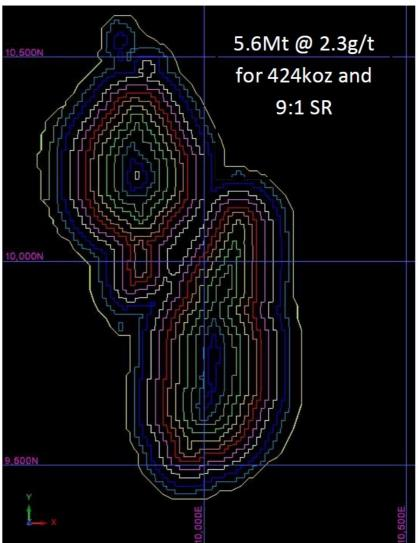
Wiluna Open Pits – 610koz @ 2.5g/t & growing



Figure 1. Happy Jack to Bulletin Pit Designs

2.0Mt @ 3.1g/t Bulletin for 186koz and 14:1 SR Squib Gap Happy Jack North **Happy Jack South**

Figure 2. East West Pit Design Shell



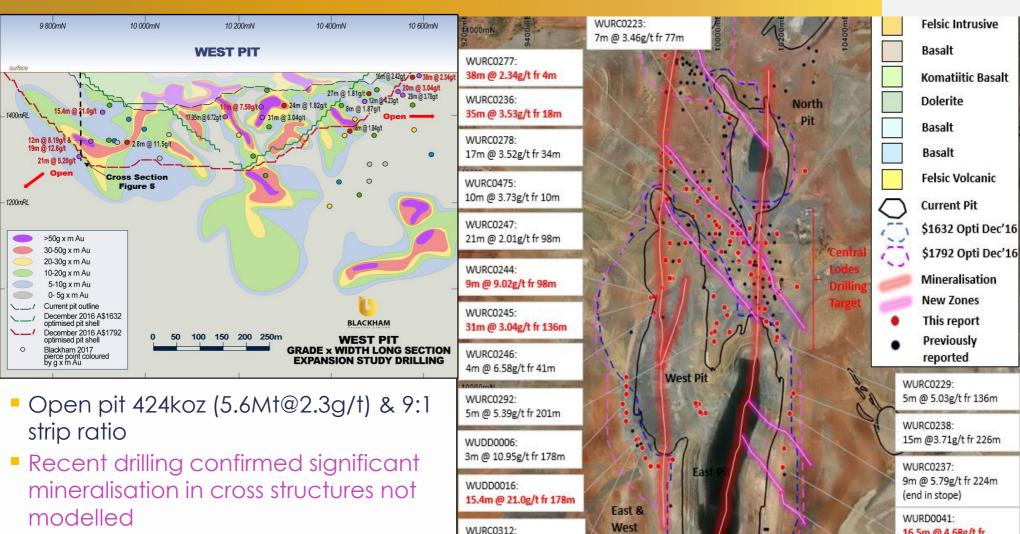
East West Pit - large scale pit getting bigger

Economics likely to improve from

recent drilling and new resources

estimate





12m @ 8.19g/t fr 190m &

19m @ 12.58g/t fr 210m

21m @ 5.20g/t fr 210m &

10m @ 5.55g/t fr 275m

WURC0313:

Cutbacks

424koz @

2.3g/t Au

200m

WURC0240: 11m @ 3.21g/t fr 186m

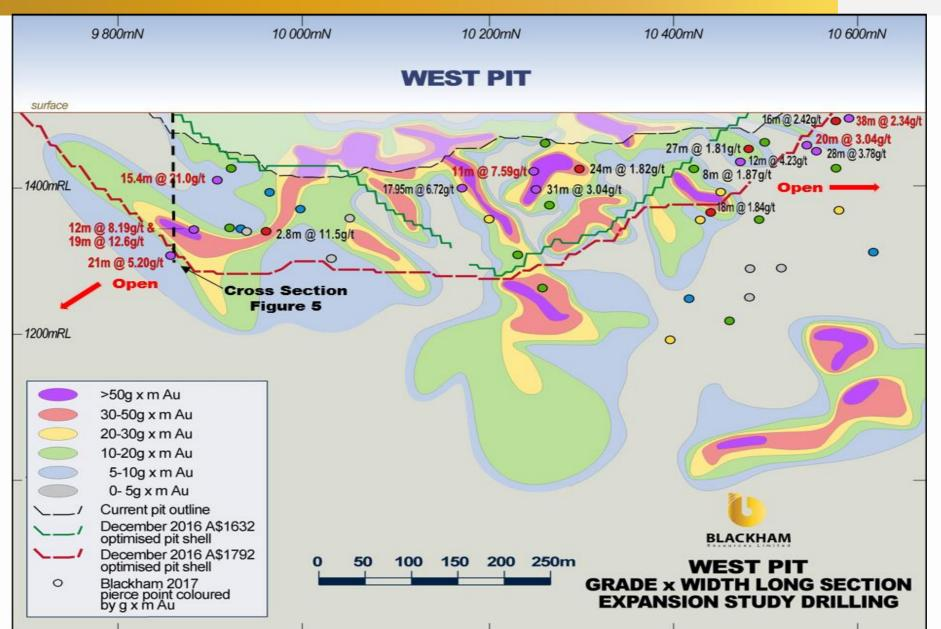
263.5m

16.5m @ 4.68g/t fr

WUDD00087 11.1m @ 5.60g/t fr 203.5m

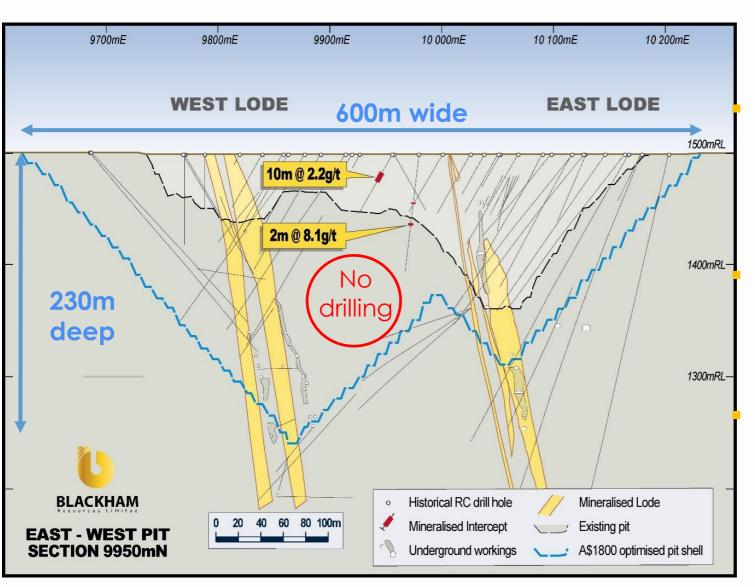
East West Pit - large scale pit getting bigger





East-West pit growing





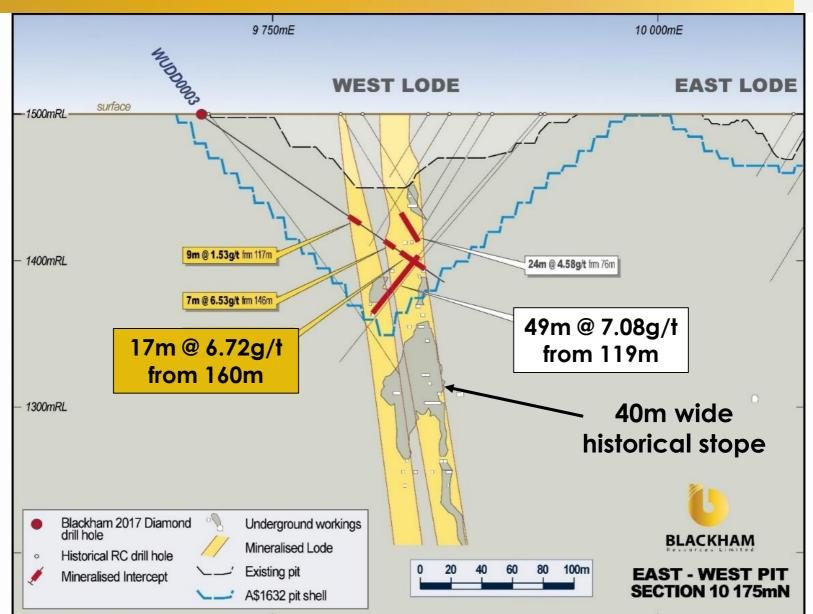
East-West pit optimising with a grade of 2.3g/t to a maximum depth of ~230m

Wide zones of mineralisation ideal for open pit and UG mining

central zone mineralisation intersected to the north (5m @ 2.7g/t) & south (14m @ 3.7g/t)

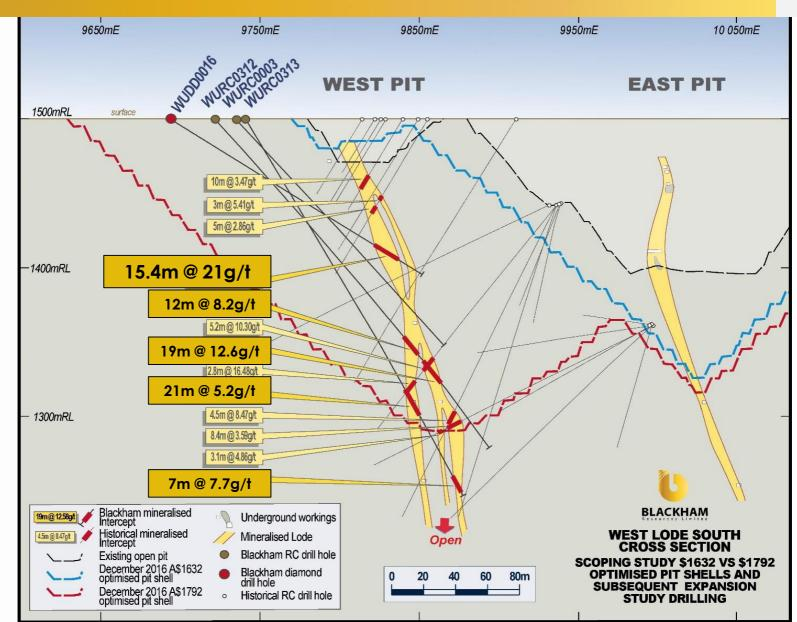
East-West UG Bulk Mining Opportunity





East-West pit likely to pull further south





East West Underground



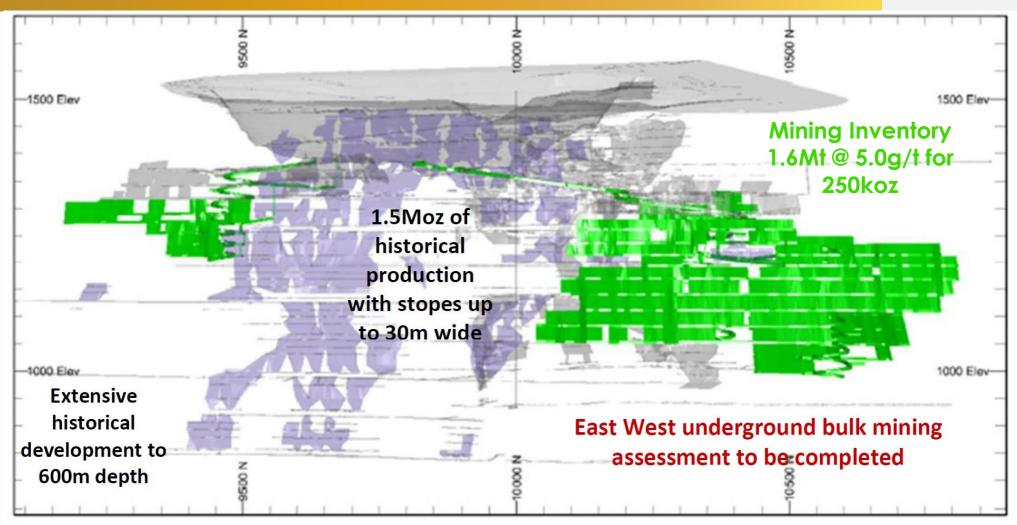


Figure 4: East-West Underground Mine Designs from 2016 DFS in Green (Long-Section View Looking West)
Grey areas represent historical mining that produced 1.5Moz mainly between the 1930-1950's

Happy Jack to Bulletin UG - 380koz @ 4.9g/t



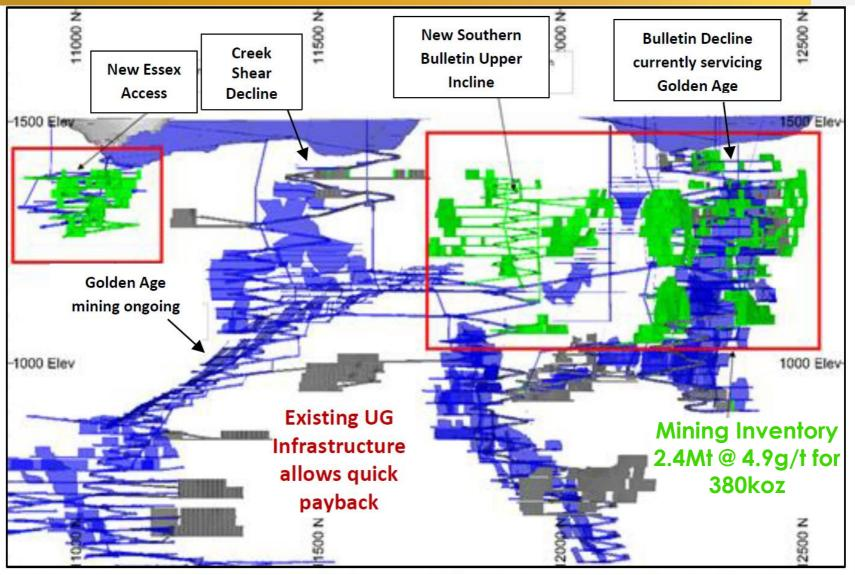


Figure 3: 2017 Bulletin to Essex Underground Mine Designs (Long-Section Looking West) (Green=New Mine designs, Grey= from 2016 DFS)

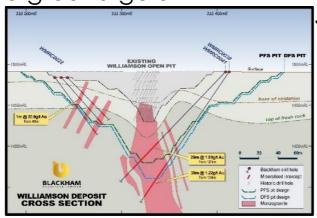
Lake Way - large mineralised suited to bigger plant



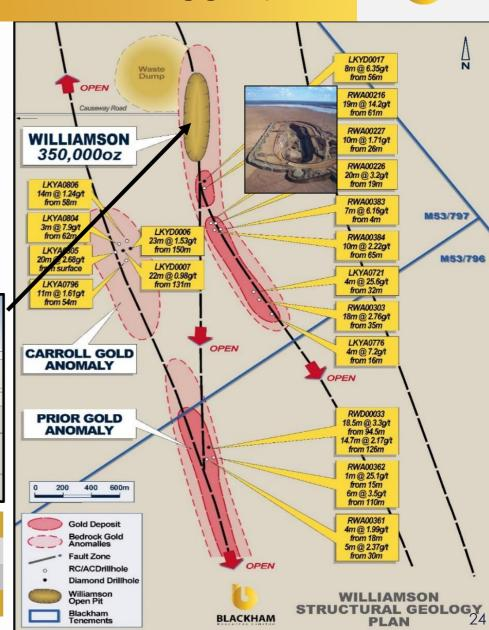
- 19km south along strike from Wiluna
- Large tonnage potential
- Historically Willamson produced 663kt@2.0g/t for 42,000Au
- Free milling 95% DFS recoveries
- Main lode up to 40m wide

High grade underground gold

3m@40.1g/t 4.3m@17.0g/t 3.5m@35.5g/t 2m @ 95.1g/t



RESOURCES (1)	Mt	g/t Au	Oz Au
Indicated	3.3	1.6	170,000
Inferred	3.8	1.6	190,000
TOTAL	7.0	1.6	360,000



Blackham's Matilda/Wiluna Vision



- Gold production ramping up again after resolving short term hiccups
- Preliminary expansion study confirms capital efficient production growth to 200-240kozpa (Stage 2)
- Gold producer with large scale gold systems,
 6.4Moz resource and long mine life potential







Matilda/Wiluna Gold Resources grow 25% for Qtr



Matilda Gold Project Resource Summary												
OPEN PIT RESOURCES												
Measured Indicated Inferred Total 100%												
Mining Centre	Mt	g/t Au	Koz Au	Mt	g/t Au	Koz Au	Mt	g/t Au	Koz Au	Mt	g/t Au	Koz Au
Matilda Mine OP	0.2	2.1	13	7.6	1.8	435	4.3	1.4	200	12.0	1.7	650
Galaxy				0.4	3.1	42	0.4	2.2	25	0.8	2.7	68
Williamson Mine				3.3	1.6	170	3.8	1.6	190	7.1	1.6	360
Wiluna OP ¹				8.4	2.7	730	4.1	2.5	330	12.5	2.6	1,060
Regent				0.7	2.7	61	3.1	2.1	210	3.8	2.2	271
Stockpiles				0.4	1.0	13				0.4	1.0	13
OP Total	0.2	2.1	13	21	2.2	1,451	16	1.9	955	37	2.1	2,422
			ι	INDERGR	OUND RES	OURCES						
		Measured			Indicated		Inferred			Total 100%		
Mining Centre	Mt	g/t Au	Koz Au	Mt	g/t Au	Koz Au	Mt	g/t Au	Koz Au	Mt	g/t Au	Koz Au
Golden Age				0.5	5.3	81	0.9	3.7	110	1.4	4.3	191
Wiluna				9.4	5.2	1570	15.0	4.4	2165	24	4.7	3,735
Matilda Mine UG				0.1	2.5	10	0.6	3.6	70	0.7	3.4	80
UG Total				10	5.2	1,661	17	4.4	2,345	27	4.7	4,006
Grand Total	0.2	2.1	13	31	3.1	3,112	32	3.2	3,300	63	3.2	6,428

Mineral Resource estimates are not precise calculations, being dependent on the interpretation of limited information on the location shape and continuity of the occurrence and on the available sampling results. The figures in the Table above are rounded to two significant figures to reflect the relative uncertainty of the estimate. See ASX announcements 13 December 2016 and 23 January2017 for further information

Appendix: Gold Reserves



Mine	Category	Tonnes	Mined g/t	Reserve Oz
Matilda Mine	Proven	195,000	1.9	12,000
Matilda Mine	Probable	3,297,000	1.8	192,000
Golden Age	Probable	112,000	6.0	21,000
Galaxy	Probable	338,000	2.8	30,000
Williamson	Probable	1,517,000	1.4	69,000
Bulletin Sulphides	Probable	938,000	4.7	142,000
East-West Sulphides	Probable	516,000	5.2	87,000
Stockpiles	Probable	124,000	1.7	7,000
Total Proven Reserves		195,000	1.9	12,000
Total Probable Reserves		6,842,000	2.5	548,000
Total Reserves		7,037,000	2.5	560,000

Reserves currently being updated for increases in underground and open pit resources over the last year

Growing the Mine Life from Large Gold Systems





Reserves 7.0Mt @ 2.5g/t for 560koz

Mine Plan 9.3Mt @ 2.9g/t for 873koz

Resource 63Mt@3.2g/t for 6.4Moz (49% Indicated)

Mining studies in progress

Brown fields targets

Green fields

Matilda Golden Age Galaxy, Williamson Bulletin, East & West Lodes

Matilda pit extensions,
Wiluna UG & pits,
Golden Age UG & pit, Regent pit

Williamson South, Carrol Prior, Caledonia, Republic, Brothers, Matilda Deeps,

LakeWay, Williamson Deeps, Mentelle Trend, Caledonian Trend, Galaxy North, Derwent, Monarch, Regent Deeps

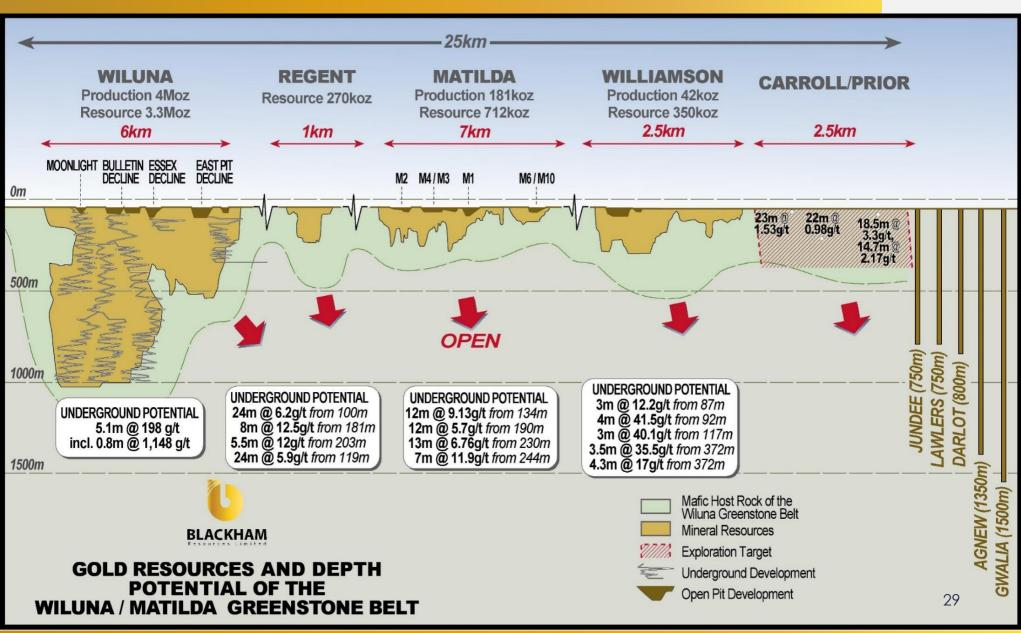
Acquisition and exploration cost of <\$6/oz

Very strong conversion of Scoping mine plans to Feasibility reserves

Continuing to extend the mine plan at low costs

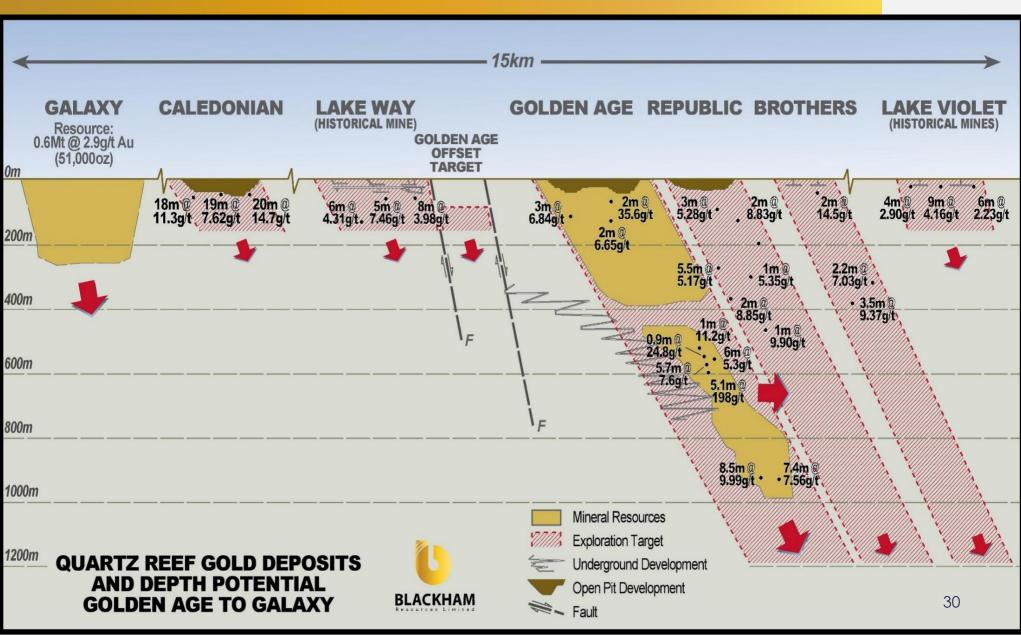
Just Scratching the Surface





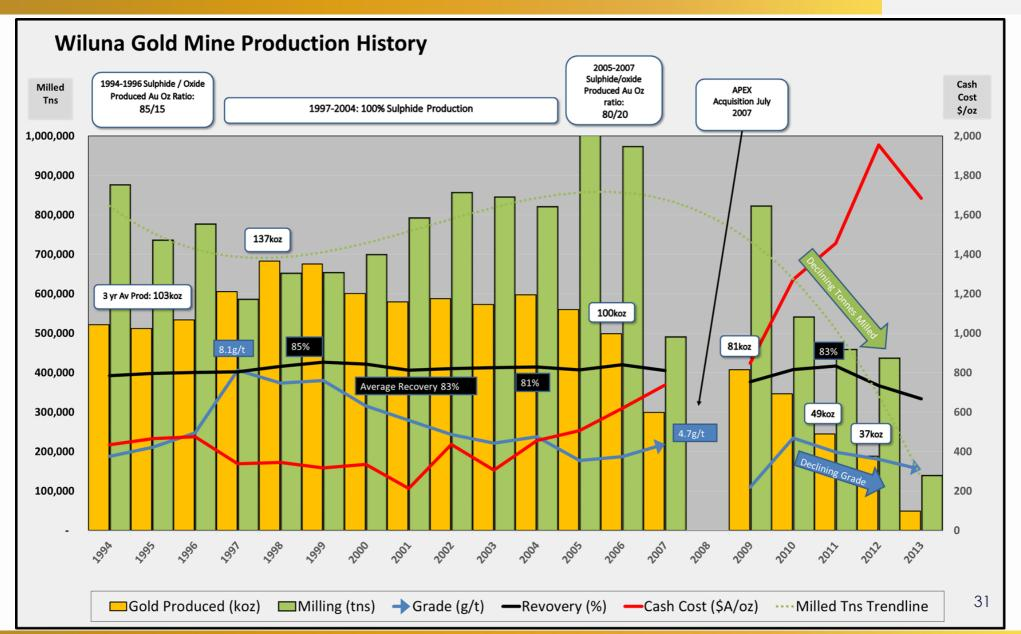
Mining One Reef with 15km of Reef Prospects





Mining Plan the Key to Unlocking Value





4.3Moz Wiluna production & lot more to come



- ► Long History of Production +4.3Moz
- ► Historical Oxide, Quartz, Tailings ~1Moz
- ► BIOX Fitted to Existing Oxide Plant (Comm May 1993)
- ➤ 2007: Project broken up Wiluna mine assets sold to Apex for \$29.5M
- ► Apex spends \$71M on exploration expenditure
- ► Nov 2011 Blackham acquires Matilda Gold Project for \$1.4M
- ► Mar 2014 Blackham acquires Wiluna plant and mine for \$2.1M upfront and \$2.6M in deferred consideration

