

Disclaimer



This presentation and these materials (together the "Presentation") has been prepared by KBL Mining Limited ABN 38 129 954 365 (ASX:KBL) ("KBL") as an Investor Presentation. By participating in this Presentation or reviewing or retaining these materials, you acknowledge and represent that you have read, understood and accepted the terms of this Important Notice and Disclaimer.

This Presentation should be read in conjunction with KBL's statutory accounts lodged with the Australian Securities Exchange ("ASX") on 29 August 2014, Annual Reports, and other periodic and continuous disclosure announcements that have been lodged by KBL to the ASX.

This Presentation is not intended as an offer, invitation, solicitation or recommendation with respect to the purchase or sale of any security in the United States or any other jurisdiction. Securities may not be offered or sold in the United States absent registration under the Securities Act of 1933 or an applicable exemption from registration.

This Presentation may contain forward looking statements concerning projected earnings, revenue, growth, outlook or other matters ("Projections") for the current or future financial years. Any such Projections are based on assumptions which may differ materially from the actual circumstances which may arise. KBL undertakes no obligation to update any Projections for events or circumstances that occur subsequent to the date of this Presentation or to keep current any of the information provided. Past performance is no guarantee of future performance.

Recipients of this Presentation are advised that the information contained in this Presentation is not legal, tax, accounting, investment or financial product advice and should not be used as the basis for making investment decision in relation to KBL securities.

In addition, some of the financial data included in this presentation may be "non-GAAP" financial measures under Regulation G under the Securities Exchange Act of 1934. Certain of these measures may not be comparable to similarly titled measures of other companies.

The information contained in this Presentation is for information purposes only and does not constitute an offer to issue, or arrange to issue, securities or other financial products. KBL has no obligation to tell recipients if it becomes aware of any inaccuracy in or omission from the information in this Presentation. This Presentation has been prepared without taking into account the investment objectives, financial situation or particular needs of any particular person. You should consult your own advisors as to legal, tax, financial and related matters and conduct your own investigations, enquiries and analysis concerning any transaction or investment or other financial decision.

This Presentation, including opinions set out in it, is based on information compiled or prepared by KBL from sources believed to be reliable, although such information has not been verified in all instances. No representation or warranty, express or implied, is made as to the fairness, accuracy, completeness or correctness of the information, opinions or conclusions contained in this Presentation. To the maximum extent permitted by law, none of [Company short name], its directors, employees, advisors or agents, nor any other person, accepts any liability, including without limitation any liability arising out of fault or negligence, for any loss arising out of the use if the information contained in this Presentation. In particular, no representation or warranty, express or implied, is given to the accuracy, completeness, likelihood of achievement or reasonableness of any forecasts, Projections or prospectus referred to in this Presentation.

Qualification



The information within this presentation on the Mineral Hill and Sorby Hills Projects is extracted from the ASX Reports available on the KBL Mining Website: www.kblmining.com.au

Slide 6: The Mineral Hill global resource inventory is inclusive of Measured, Indicated and Inferred Resource categories and has not been fully depleted for recent mining activities. Mining has occurred at several deposits since the publication of resource estimates. Please refer to slides 13-16 for complete resource statements and dates of last resource depletion.

Slide 7: The Pearse resource estimate is inclusive of Measured and Indicated Resource categories. Please refer to slides 13- 16 for complete resource statements.

Slide 8: The SOZ resource is inclusive of Measured, Indicated and Inferred Resource categories and has not been depleted for mining activities since 31 May 2014. Production records indicate that approximately 2.3kt Cu, 2.2kt Pb, 0.9kt Zn, 108 koz Ag & 4.2koz Au has been produced from the SOZ since this date. Please refer to slides 13- 16 for complete resource statements.

Slide 12: The global resource inventory is inclusive of Measured, Indicated and Inferred Resource categories. Please refer to slides 13 - 16 for complete resource statements

Slide 17: G Lode Resource grades are as included in the global SOZ Resource released 19 August 2015.

Slide 17: Pearse estimated Reserve grades are inclusive of Proven and Probable Reserve categories. Please refer to slide 15 for a complete reserve statement.

Competent Persons Statement

The information in this report that relates to Exploration Results and Exploration Targets, Mineral Resources and Ore Reserves is based on information compiled by Owen Thomas, BSc (Hons), who is a Member of the Australasian Institute of Mining and Metallurgy and is a full-time employee of the Company. Mr Thomas has sufficient experience which is relevant to the style of mineralisation and type of deposit under consideration and to the activity which he is undertaking to qualify as a Competent Person as defined in the 2012 Edition of the 'Australasian Code for Reporting of Exploration Results, Mineral Resources and Ore Reserves.' Mr Thomas consents to the inclusion in the announcement of the matters based on his information in the form and context that the information appears.

The information within this presentation on the Mineral Hill and Sorby Hills Projects is extracted from the ASX Reports available on the KBL Mining Website: www.kblmining.com.au

KBL Mining Limited

Corporate Snapshot



KBL Mining Limited (ASX:KBL) - Producer, developer and explorer of precious and base metals with substantial exposure to gold, silver, copper, lead and zinc



Jim Wall Non-Executive Chairman



David Laing Non-Executive Director Vice President Quintana



Brian Wesson Managing Director



Lawrence Roulston Non-Executive Director President Quintana

Market Capitalisation	
Shares Outstanding	620.9 m
Market Capitalisation (3.0 cents)	\$18.6 m
Options	105.5 m
Convertible Note 2017	\$11.1 m



Ivo Polovineo **Company Secretary**



Bob Besley Non-Executive Director

Major Shareholders	
Citicorp Nominees Pty Ltd	11.3%
BNP Paribas Nominees Pty Ltd	7.6%
HSBC Custody Nominees	7.6%
TOTAL	26.5%



Oliver Rodz Non-Executive Director Chairman/CEO Quintana



Greg Starr Non-Executive Director

KBL Mining Limited

KBL Share Price

KBL Mining Limited

New management Capri selling Kidman selling stock

USD23m balance sheet restructure, CIL construction and Pearse development



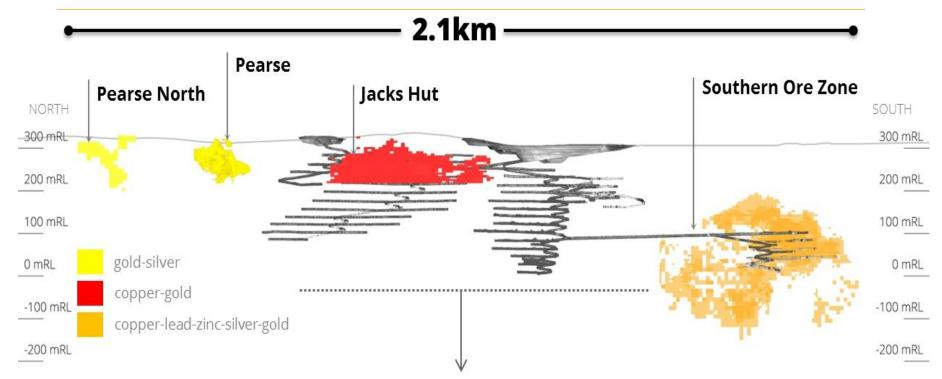
KBL Mineral Field



Estimated Total Mineral Resource Inventory

4.9 Million tonnes

@ 1.1% Cu, 1.7% Pb, 0.8% Zn, 1.4g/t Au & 38g/t Ag



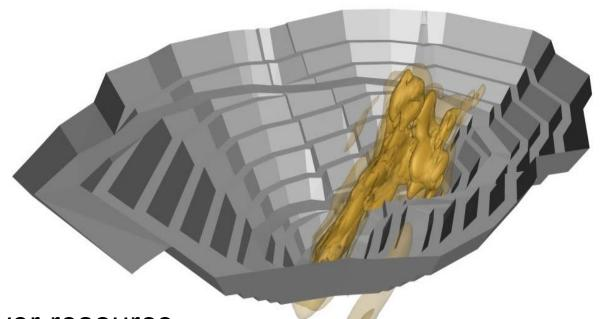
Significant depth potential with only 2% of drilling testing below 350m

Mineral Hill - Pearse Gold-Silver Open Cut



298kt

@ 6.5g/t Au & 80g/t Ag Budget operating cost mine and mill 50\$/t



- High grade gold-silver resource
- 800 metres from existing processing plant
- Low strip ratio 8.5
- Will contribute circa \$40 million in cash flow
- Gold leach circuit underway to increase gold recoveries from sulphide ore by 15%

KBL Mining Limited

Mineral Hill - Southern Ore Zone

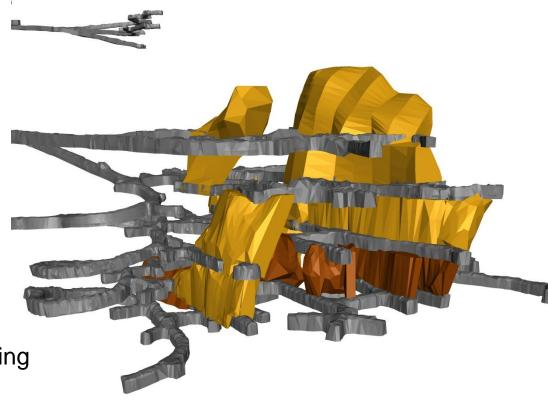
KBL Mining Limited

 Successful underground drilling campaign supports SOZ Resources

1,985kt

@ 1.2% Cu, 1.4% Pb, 1.1% Zn, 1.8g/t Au & 19g/t Ag

- Continuing underground drilling confirms continuity of high grade mineralisation below current mining levels
- Drilling focused on new A Lode discovery
- Polymetallic discovery greatly enhances production profile



KBL Mining Limited

The Plan – to sustained profitability



One - Open 40 and 20 level resource to keep plant full and sustain the company while open cut is developed.

Two - Develop the Pearse open cut and produce gold concentrate in September

Three - Construct CIL and commission in November



Four - Upgrade the flotation plant to efficiently treat copper/gold lead and zinc





The Plan for the longer term



One - Accelerate development to open underground reserves for beyond the surface mining

Two - Surface infill drilling of know resources Jacks Hut Pearse North and others

Three - Underground infill drilling for longer term







KBL Score Board – New Plan Aug 14



- Repair balance sheet and fund projects
- √ 35 million raised in last 12 months
- Develop Pearse Open cut
- ✓ First bench complete, second bench in ore
- Move to three concentrate streams
- ✓ Three concentrates produced, with the zinc flotation upgrade complete August
- Install a CIL Gold/ silver circuit
- ✓ CIL foundation cast and plant being erected
- Accelerate Underground development
- ✓ Development in G lode underground 40% complete 2 levels open on ore

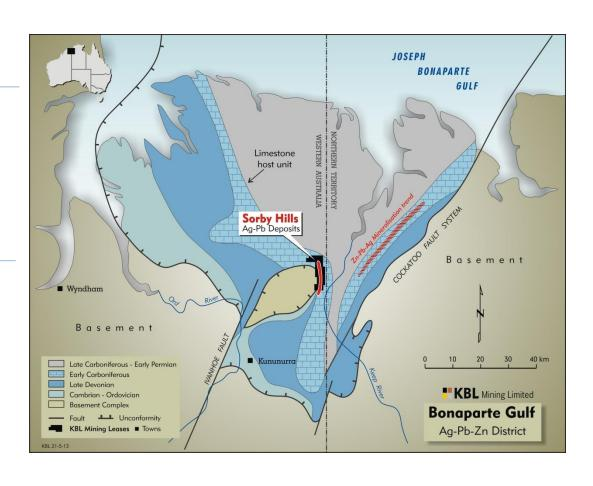
What's Next



 Largest undeveloped near surface silver-lead-zinc resource in Australia, located 50km north of Kununurra, WA.

16.5Mt

- @ 4.7% Pb, 0.7% Zn & 53g/t Ag
- KBL have a substantial footprint in an emerging mining district.
- Opportunity to develop remaining Resource base for multi-decade operation
- JORC compliant resources extend over a strike length of 10km.
- Stage 1 project development (C & DE deposits) only accounts for 1.5km of this trend.
- Environmental approval received







Pearse	Cut-off Grade 1g/t Au Oxide-Transitional & 2g/t Au Fresh (As released 19 November 2011)									
Category	Tonnes	Gı	ade	Contained metal						
	(thousands)	Silver g/t	Gold g/t	Silver (oz)	Gold (oz)					
Measured	226	84.0	6.7	611,430	48,769					
Indicated	71	67.0	5.7	153,803	13,085					
Total	298	80.0	6.5	765,232	61,853					

Pearse North	Cut-off Grade 1g/t Au Oxide-Transitional & 2g/t Au Fresh (As released 25 July 13)									
Catagory	Tonnes		Grade	Contained metal						
Category	(thousands)	Silver g/t	Gold g/t	Silver (oz)	Gold (oz)					
Inferred	203	21.1	2.1	137,711	13,706					
Total	203	21.1	2.1	137,711	13,706					

Parkers Hill Sulphide	Cut-off Grade	ut-off Grade 0.6% Cu (As released on 19 September 2011. Adjusted for depletion from mining activities till 30 November 2013)										
Category	Tonnes			Grade			Contained metal					
	(thousands)	Copper %	Lead %	Zinc %	Silver g/t	Gold g/t	Copper (kt)	Lead (kt)	Zinc (kt)	Silver (oz)	Gold (oz)	
Indicated	1,128	1.8	1.3	1.2	37.0	0.3	20.0	14.2	13.7	1,357,806	9,415	
Inferred	50	1.6	1.1	2.4	48.0	0.2	8.0	0.6	1.2	77,162	322	
Total	1,178	1.8	1.3	1.3	38.0	0.3	20.8	15.0	14.9	1,434,968	9,737	

Parkers Hill Oxide	Cut-off Grade	Cut-off Grade 0.6% Cu, 2% Pb, 100g/t Ag (As released on 13 September 2011)										
Cotogony	Tonnes			Grade			Contained metal					
Category	(thousands)	Copper %	Lead %	Zinc %	Silver g/t	Gold g/t	Copper (kt)	Lead (kt)	Zinc (kt)	Silver (oz)	Gold (oz)	
Indicated	900	0.7	3.7	0.4	66.6	0.04	5.9	33.6	3.4	1,925,957	1,157	
Inferred	200	1.8	3.9	0.3	86.0	0.05	3.6	7.8	0.6	552,992	302	
Total	1,100	0.9	3.7	0.4	70.0	0.05	9.5	41.4	4.0	2,478,949	1,460	

KBL Mining Limited





Red Terror	Cut-off grade	1.5% Cu Eq.	(As release	d on 14 June	2013. Adjust	ed for deple	tion from	mining acti	vities til 30 No	vember 2013)	
	Tonnes			Grade			Contained metal				
Category	(thousands)	Copper %	Lead %	Zinc %	Silver g/t	Gold g/t	Copper (kt)	Lead (kt)	Zinc (kt)	Silver (oz)	Gold (oz)
Measured	132	1.8	0.2	0.4	2.3	2.8	2.4	0.2	0.5	9,765	11,939
Indicated	53	1.5	0.1	0.2	1.8	1.2	0.8	0.1	0.1	3,067	2,045
Inferred	1	0.7	0.0	0.2	1.4	2.6	0.0	0.0	0.0	45	84
Total	186	1.7	0.1	0.3	2.2	2.4	3.2	0.3	0.6	12,877	14,068

soz	Cut-off grade	ut-off grade 1.5% Cu Eq. (As released 19 August 2014. Adjusted for depletion from mining activities until 31 May 2014)									
	Tonnes	Grade					Contained metal				
Category	(thousands)	Copper %	Lead %	Zinc %	Silver g/t	Gold g/t	Copper (kt)	Lead (kt)	Zinc (kt)	Silver (oz)	Gold (oz)
Measured	553	1.2	0.6	0.5	12.0	2	6.5	3.0	2.5	213,352	35,559
Indicated	705	1.1	1.6	1.3	22.0	1.6	7.5	11.5	9.4	498,658	36,266
Inferred	726	1.2	1.7	1.4	21.0	1.8	8.7	12.1	10.4	490,170	42,015
Total	1,985	1.2	1.4	1.1	19.0	1.8	22.8	26.7	22.2	1,202,180	113,839

Iron Duke	Cut-off Grade 1% Cu (Cut-off Grade 1% Cu (As released 4 June 2012)											
Category	Oxidation	Tonnes	Grad	le	Contained metal								
	Oxidation	(thousands)	Copper %	Gold g/t	Copper (kt)	Gold (oz)							
Inferred	Oxidised	22	1.4	0.4	0.3	283							
Inferred	Transitional	164	1.5	0.6	2.5	3,164							
Inferred	Fresh	308	1.5	0.9	4.6	8,912							
Total		494	1.5	0.8	7.4	12,359							

KBL Mining Limited

Appendix 3 :: Mineral Hill Reserves



Pearse Reserves Cut-off Grade 1g/t Au Oxide, 2g/t Au Primary (As Released 20 October 2011)

Catamani	Ovidation	Tonnes	G	rade	Contained metal		
Category	Oxidation	(thousands)	Silver g/t	Gold g/t	Silver (oz)	Gold (oz)	
Duchahla	Primary	28	76.0	6.9	68,417	6,212	
Probable	Oxide	18	14.0	4.4	8,102	2,546	
Sub Total		47	51.7	5.9	76,519	8,758	
Dravon	Primary	152	91.0	7.3	444,709	35,674	
Proven	Oxide	36	16.1	6.5	18,519	7,523	
Sub Total		189	77.0	7.2	463,228	43,198	
Total		235	71.7	6.9	539,746	51,956	





Targeting accelerated development of a multi-decade mining operation

Sorby Hills - Global Silver-Lead Resource

Cut-off Grade 2.5% Pb (As released 22 December 2011 & updated to incorporate 29 November 2013 DE Resource Estimate)

Category	Tonnes		Grade			Contained metal	
Category	(million)	silver (g/t)	Lead (%)	Zinc (%)	Silver (million oz)	Lead (t)	Zinc (t)
Indicated	4.9	62	5.1	0.4	9.7	247,350	19,400
Inferred	11.6	49	4.6	0.8	18.3	534,980	93,040
Total	16.5	53	4.7	0.7	28.0	782,330	112,440

Sorby Hills - Phase one DE Deposit

Cut-off Grade 1% Pb (As released on 29 November 2013)

Category	Tonnes		Grade		Contained metal			
Category	(million)	silver (g/t)	Lead (%)	Zinc (%)	Silver (million oz)	Lead (t)	Zinc (t)	
Indicated	4.2	44	4.1	0.5	5.8	165,300	17,900	
Inferred	1.7	31	2.2	0.2	1.6	36,700	3,600	
Total	5.8	41	3.5	0.4	7.4	202,000	21,500	

Value Proposition KBL Mining (KBL)

KBL Mining

Refinancing- Clean Balance sheet, projects funded and working capital raised

- USD23 M (AUD30 M) raised on 16th March from Quintana through a participative metal stream
- A\$3 million raised in late July for working capital
- KBL has repaid the Capri debt of AUD 12.6 million and repaired the balance sheet
- Capri/RIKID/Kidman litigation complete in favour of KBL, AUD 3 million returned and costs awarded
- Convertible notes deferred to 2017.

Mineral Hill Moves to 6.5 g/t Open cut or in late Aug/Sept

- Mining high grade lead and zinc on 40 level SOZ and copper gold on 20 level
 Developing access to G gold lode 1.3% copper and 2.1 g/t gold
- First oxide ore mined in the 6.5 gram Pearse open cut, oxide ore stockpiled with first sulphide ore to be processed later August. Tails will be stored for CIL
- CIL project construction underway commissioning in November..
- Lead cleaner installed to increase grade of concentrate lead and zinc
- Zinc circuit installation underway

Future

- Drilling program to test surface targets- Jacks hut sulfide copper and Pearce North targets.
- Sorby lead silver project- environmental approval complete and undergoing preparatory work for attaining the construction license in 6 months and mine development license in 12 months.







Contact Us

(02) 9927 2000

info@kblmining.com.au

www.kblmining.com.au