

DISCLAIMER

The purpose of this presentation is to provide general information about Dacian Gold Limited ("Dacian" or the "Company"). It is not recommended that any person makes any investment decision in relation to the Company based solely on this presentation.

This presentation does not necessarily contain all information which may be material to the making of a decision in relation to the Company. Any investor should make its own independent assessment and determination as to the Company's prospects prior to making any investment decision, and should not rely on the information in this presentation for that purpose.

This information in this presentation is confidential, is being furnished to you solely for your information and may not be reproduced, in whole or in part, or distributed to any other person except to your legal, tax and financial advisers who agree to maintain the information in this presentation in confidence.

This presentation does not involve or imply a recommendation or a statement of opinion in respect of whether to buy, sell or hold securities in the Company. The securities issued by the Company are considered speculative and there is no guarantee that they will make a return on the capital invested, that dividends will be paid on the shares or that there will be an increase in the value of the shares in the future.

This presentation contains certain statements which may constitute "forward-looking statements". Such statements are only predictions and are subject to inherent risks and uncertainties which could cause actual values, results, performance or achievements to differ materially from those expressed, implied or projected in any forward-looking statements. No representation or warranty, express or implied, is made by the Company that the matters stated in this presentation will be achieved or prove to be correct. Recipients of this presentation must make their own investigations and inquiries regarding all assumptions, risks, uncertainties and contingencies which may affect the future operations of the Company or the Company's securities.

The Company does not purport to give financial or investment advice. No account has been taken of the objectives, financial situation or needs of any recipient of this document. Recipients of this document should carefully consider whether the securities issued by the Company are an appropriate investment for them in light of their personal circumstances, including their financial and taxation position.

This presentation is presented for informational purposes only. It is not intended to be, and is not, a prospectus, product disclosure statement, offering memorandum or private placement memorandum for the purpose of Chapter 6D of the Corporations Act 2001. Except for statutory liability which cannot be excluded, the Company, its officers, employees and advisers expressly disclaim any responsibility for the accuracy or completeness of the material contained in this presentation and exclude all liability whatsoever (including in negligence) for any loss or damage which may be suffered by any person as a consequence of any information in this presentation or any error or omission there from. The Company accepts no responsibility to update any person regarding any inaccuracy, omission or change in information in this presentation or any other information made available to a person nor any obligation to furnish the person with any further information.

Competent Person Statements

The information in this report that relates to Exploration Results is based on information compiled by Mr Rohan Williams, a director, shareholder and full time employee of Dacian Gold Limited and a Member of The Australasian Institute of Mining and Metallurgy. Mr Williams has sufficient experience which is relevant to the style of mineralisation and type of deposit under consideration and to the activity which they are undertaking to qualify as Competent Persons as defined in the 2012 Edition of the Australasian Code for Reporting of Exploration Results, Mineral Resources and Ore Reserves. Mr Williams consent to the inclusion in the report of

the matters based on the information in the form and context in which it appears.

Certain exploration results were previously reported pursuant to JORC 2004. This information has not been updated since to comply with the JORC Code 2012 on the basis that the information has not materially changed since it was last reported.

The information in this report that relates to Mineral Resources (other than Westralia reported under JORC 2012) and Exploration Results is based on information compiled by Mr Rohan Williams, a director and full time employee of Dacian Gold Limited and a Member of The Australasian Institute of Mining and Metallurgy. The information in this report that relates to Ore Reserves is based on information compiled by Mr Bill Frazer, a director and full time employee of Mining One Pty Ltd and a Member of The Australasian Institute of Mining and Metallurgy. Mr Williams and Mr Frazer have sufficient experience which is relevant to the style of mineralisation and type of deposit under consideration and to the activity which they are undertaking to qualify as Competent Persons as defined in the 2004 Edition of the Australasian Code for Reporting of Exploration Results, Mineral Resources and Ore Reserves'. Mr Williams and Mr Frazer consent to the inclusion in the report of the matters based on their information in the form and context in which it appears.

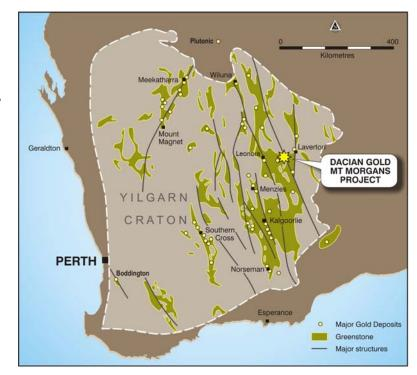
The Company confirms that it is not aware of any new information or data that materially affects the information included in the relevant ASX releases and the form and context of the announcements have not been materially modified. In the case of estimates of Mineral Resources, the Company confirms that all material assumptions and technical parameters underpinning in the relevant market announcement continue to apply and have not materially changed.



DACIAN GOLD LIMITED

KEY ELEMENTS

- New company: \$20M IPO Nov 2012.
- Well funded: \$12M March qtr 2014
- Strong and experienced board & managemt.
- Sole focus: high grade Mt Morgan's Project.
- Exploration excellence: strong geology to increase 1.2 Moz, 4g/t resource base and discover new ore positions.
- Minimum Ore Reserve target: +500,000oz, +5 year mine life & stand-alone operation.
- Two high grade discoveries made in 2013 (Millionaires and Jupiter area) support company objective.



CORPORATE OVERVIEW

Capital Structure					
Shares on issue	96.1m				
Options (84c unlisted)	7.15m				
Market Cap (30c)	\$29m				
Cash (31 March 2014)	\$12.2m				

Shareholders	
Top 20	68.9%
Directors	11.8%

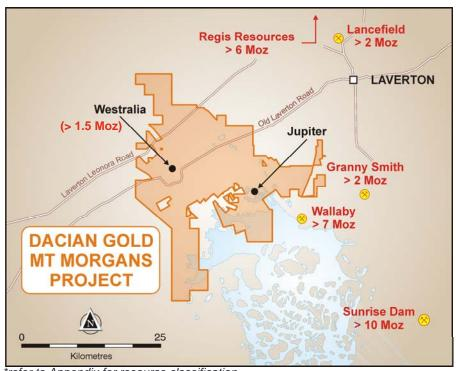
Board of Directors					
Rohan Williams	Executive Chairman Avoca Resources, WMC				
Barry Patterson	Non-Executive Director GR Engineering, Eltin Mining				
Rob Reynolds	Non-Executive Director Avoca Resources, Delta Gold				

Management	
Dan Baldwin	Exploration Manager Avoca Resources, WMC
Kevin Hart	Company Secretary Avoca Resources, KPMG

MOUNT MORGAN'S PROJECT

IN AND AMONGST MULTI-MILLION OUNCE DEPOSITS

- Mineral Resource 1.2Moz @ 4.0g/t
- Ore Reserve **136,000oz** @ <u>6.2g/t</u>
- Current drilling strategy:
 - Determine limits of newly discovered Millionaires Shoot at Westralia (currently 326,000oz @ 7.6g/t*) and infill to Indicated Resource status.
 - 2) Confirm size of Westralia ore system.
 - 3) Test mineralised extent of newly defined +2km Cornwall Shear Zone at Jupiter a Wallaby look-a-like.
 - 4) Confirm size of Jupiter ore system



*refer to Appendix for resource classification

MILLIONAIRES SHOOT, WESTRALIA

SUB-VERTICAL MINERALISATION, GOOD CONTINUITY

- High grade, sub-vertical, planar resource of 326,000oz @ 7.6g/t & open at depth.
- Excellent continuity of mineralisation within Millionaires Shoot:
 - >500m dip extent and open at depth.
 - Potential for multiple lodes.
- Strong basalt hangingwall to mineralisation.
- Millionaires comprises 53% of Westralia UG resource (3.2Mt @ 5.9g/t for 610Koz*).

400mRL 2.0m @ 66.1g/t 2.6m @ 2.0g/t 1.0m @ 5.1g/t 200mRL 3.9m @ 6.9g/t High grade gold zone 4.6m @ 4.2g/t 11.9m @ 8.6g/t LEGEND Vertical scale = Horizontal scale OPEN Historic holes Dacian holes Westralia Prospect Cross Section 10160N

*refer to Appendix for resource classification

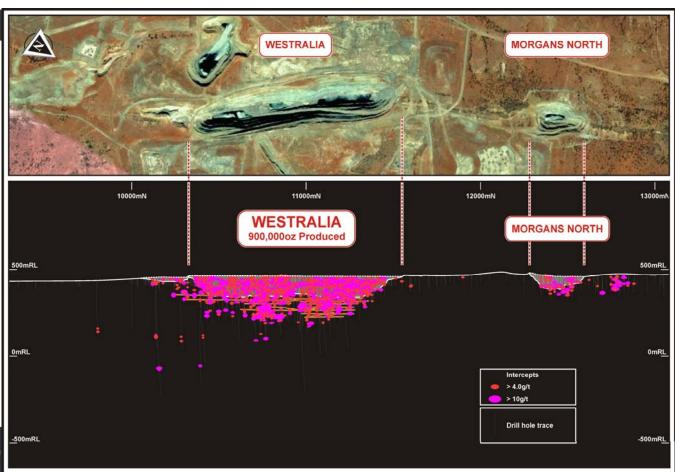
refer ASX release 11 April 2014



WESTRALIA DEPOSIT

PRE-DACIAN GOLD

- 900,000 oz produced at Westralia.
- Some deeper old intersections.

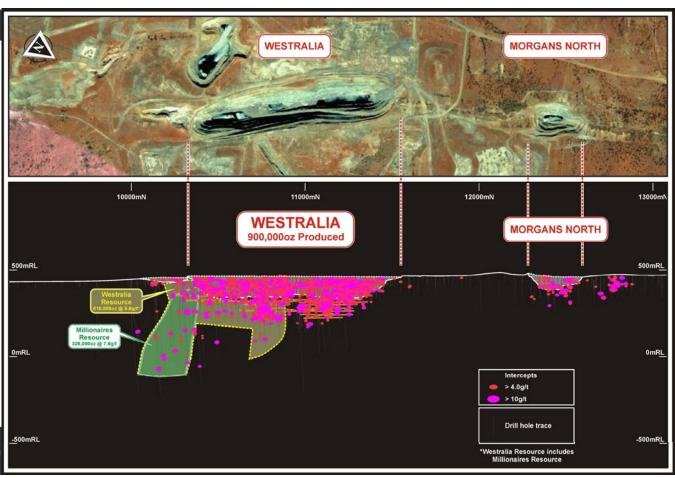





WESTRALIA DEPOSIT

DACIAN TO DATE

- 900,000 oz produced at Westralia.
- Some deeper old intersections.
- defined including high grade Millionaires.

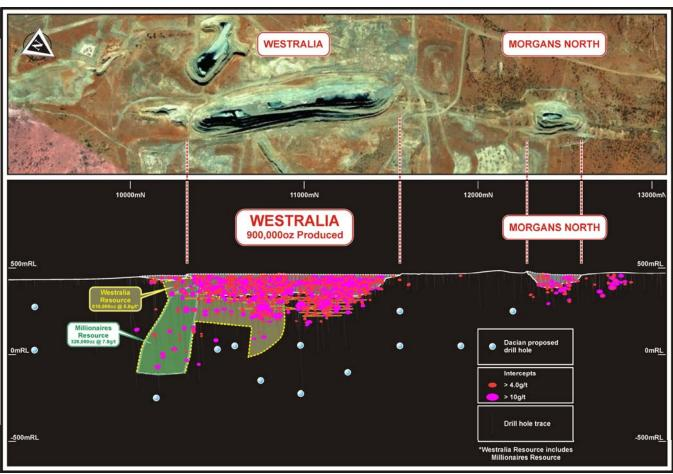




WESTRALIA DEPOSIT

DACIAN FY2015

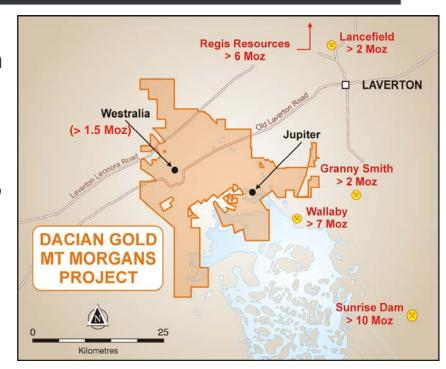
- 900,000 oz produced at Westralia.
- Some deeper old intersections.
- defined including high grade Millionaires.
- How big is the Westralia system?





SYENITE HOSTED GOLD, A WALLABY LOOK-A-LIKE

- Jupiter discovered & mined 1994-1996.
- +7 Moz Wallaby discovered in 1998, 8km to SE of Jupiter. Wallaby target described as "Jupiter look-a-like."
- Jupiter and Wallaby belong to a localised and unusual mineralisation style: syenite, magnetic anomalies and repetitive flatlying lode structures.
- Wallaby: 1km long x 2km deep. Well drilled and understood. Large mine.
- Jupiter: 2km long x >600m deep. Poorly tested over 30 years. Opportunity??



A LARGE MINERALISED GOLD SYSTEM

- Extensive near surface mineralisation defined from +30 years of intermittent exploration. Negligible focus on large scale Jupiter ore system, until now. Dacian success in 2013.
- Gold is located in syenite intrusives & proximal basalt (similar to Wallaby) over 2km strike:
 - High grade lode structures
 - Very thick lower grade haloes to structures
- No resources south of Jupiter pit (250,000oz produced + resource) to 220m depth. New estimate in Dec 2014.

refer ASX release 14 November 2013



500N **Drill Collars** (Max Au ppm) 1-5 5 - 10 10 - 50 www.dacic

500E

1000E

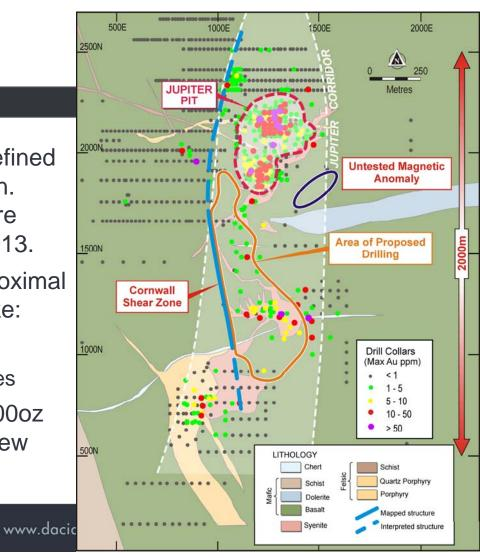
JUPITER PIT 10.0 @ 2.6 (24) 3.7 @ 5.8 (147) and LITHOLOGY Dolerite


2000E

4.0m @ 11.0g/t from 8m depti

A LARGE MINERALISED GOLD SYSTEM

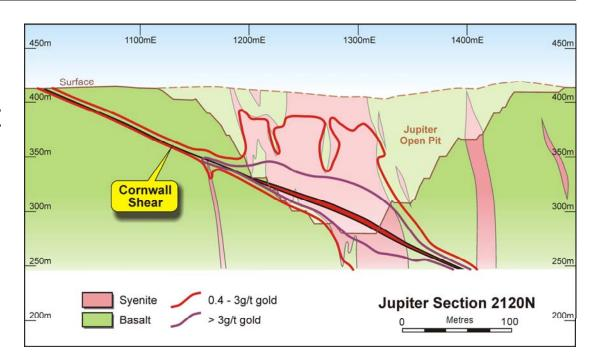
- Fxtensive near surface mineralisation defined from +30 years of intermittent exploration. Negligible focus on large scale Jupiter ore system, until now. Dacian success in 2013.
- Gold is located in syenite intrusives & proximal basalt (similar to Wallaby) over 2km strike:
 - High grade lode structures
 - Very thick lower grade haloes to structures
- No resources south of Jupiter pit (250,000oz produced + resource) to 220m depth. New estimate in Dec 2014.





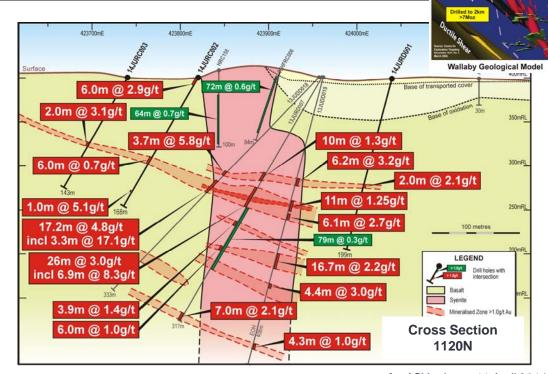
CORNWALL SHEAR ZONE CONTROLS JUPITER MINERALISATION

- CSZ mined in Jupiter pit.
- Increased thickness of mineralisation along CSZ within syenite.
- Opportunity for multiple CSZ-like structures at depth, as suggested by deeper intersections



SYENITE HOSTED GOLD, A WALLABY LOOKALIKE

- Multiple flat-gently dipping structures.
- Near-surface mineralisation and persistent at depth.
- Combination of high grade and broad low grade.
- No intersections on 1120N are in current resources.
- Remains open at depth (deepest intersection >580m)



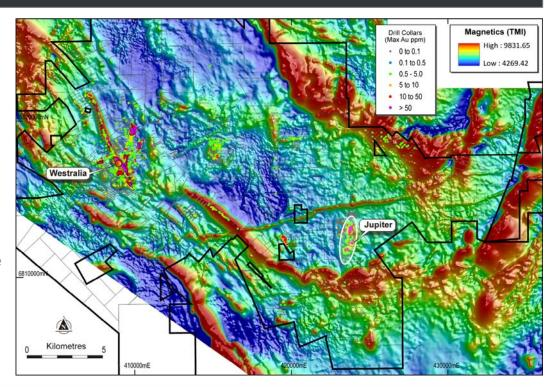
refer ASX release 11 April 2014



REGIONAL OPPORTUNITIES

MULTIPLE TARGETS OF DIFFERENT MINERALISATION STYLES

- TEM programs planned over BIF Ridge associated with Westralia deposit.
- Searching for the nextJupiter and Wallabyproximal to these deposits.
- Other opportunities remain in this varied and high grade gold field. Need smart, systematic exploration.



SUMMARY

BELIEF, HARD WORK & FOCUS

- Strong belief in growing Mt Morgans into significant stand-alone gold operation.
- 2013 drilling confirmed our view that high grade discoveries are able to be made (Millionaires and high grade lodes at Jupiter).
- Company remains well funded (\$12M) to continue growing 4 g/t +1Moz resource base.
- Focused on hard work and creating value for shareholders.



APPENDIX 1

MINERAL RESOURCES AND ORE RESERVES

Mount Morgans Gold Project Mineral Resources as at 31 December 2013										
Deposit	Measi	Measured		Indicated		Inferred		Total		
	Tonnes	Au g/t	Tonnes	Au g/t	Tonnes	Au g/t	Tonnes	Au g/t	Au Oz	
King Street					532,000	2.0	532,000	2.0	33,000	
Jupiter					811,000	2.8	811,000	2.8	73,000	
Westralia	150,000	5.0	951,000	5.2	2,112,000	6.3	3,213,000	5.9	610,000	
Craic			69,000	8.2	120,000	7.1	189,000	7.5	46,000	
Transvaal	1,549,000	3.2	1,176,000	2.7	926,000	2.2	3,650,000	2.8	327,000	
Ramornie			189,000	3.6	138,000	2.8	326,000	3.3	34,000	
Morgans North			290,000	2.6	169,000	3.8	459,000	3.1	45,000	
Total	1,699,000	3.4	2,674,000	3.8	4,808,000	4.3	9,180,000	4.0	1,168,000	

Westralia reported at 2.0g/t cut-off grade. Jupiter reported at 1.5g/t Au cut-off grade. All other deposits reported at 0.5g/t Au cut-off. JORC 2012, refer ASX release 19 December 2013

Mount Morgans Gold Project Ore Reserves as at 30 March 2013							
Deposit	Proved		Probable		Total		
	Tonnes	Au g/t	Tonnes	Au g/t	Tonnes	Au g/t	Au Oz
Craic (3.9g/t cutoff)			28,000	9.2	28,000	9.2	8,000
Transvaal (3.4g/t cut-off)	380,000	6.2	271,000	6.0	651,000	6.1	128,000
Total	380,000	6.2	299,000	6.3	679,000	6.2	136,000

