

"Silver's Rare Golden Cross Shows Rally Has Further to Run: Chart"

Silver's 32 percent surge this year has taken its 100-day moving average above the 500-day measure for just the third time this century. When the so-called golden cross occurred in 2002 and 2009, prices advanced at least 66 percent before the phenomenon was reversed.

John Lee, CFA Executive Chairman, Prophecy Development Corp.

#206, Elite Complex B, Chinggis Avenue 14, 1st khoroo Sukhbaatar district Ulaanbaatar, Mongolia

Any inquiries for more information, any feedback, suggestions or comments that you would like share with us are welcomed as always. Please contact us at:

Email: staff@frontier.mn
(T) 976-7011-9999
(F) 976-7011-1991

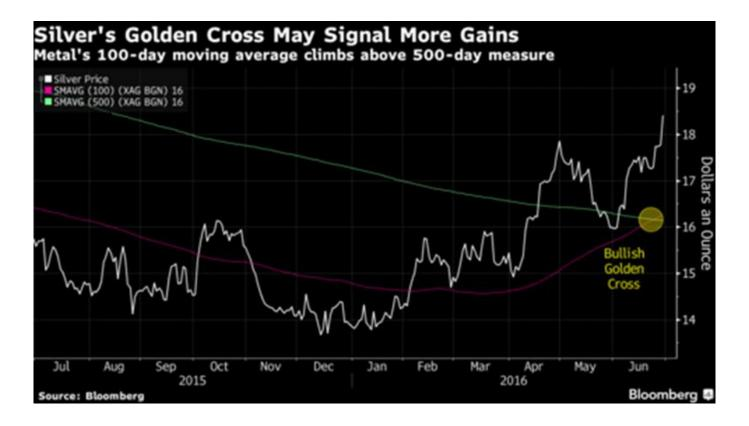
For further information and key updates please logon to:

www.frontier.mn www.frontier-conference.com



Silver's Rare Golden Cross Shows Rally Has Further to Run: Chart

Silver's 32 percent surge this year has taken its 100-day moving average above the 500-day measure for just the third time this century. When the so-called golden cross occurred in 2002 and 2009, prices advanced at least 66 percent before the phenomenon was reversed. "It tells us the bull market in silver could have further to run," said Jonathan Butler, a precious metals strategist at Mitsubishi Corp. in London.



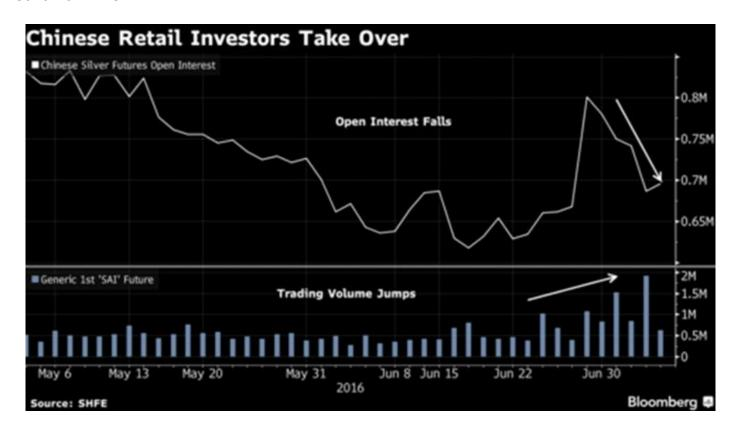
07/15/2016



Chinese Day Traders Are Behind Silver Frenzy Moving Prices

- Retail trade behind rising volume as open interest falls: Saxo
- Moves reminiscent of China commodity frenzy earlier this year Chinese day traders are moving the silver market.

The metal posted its biggest two-day rally in five years on Monday, with a two-year high being set in Asian trading hours. In recent days, open interest in Chinese silver futures has declined while trading volume surged. That's a clear sign that day traders are behind much of the rally, according to Saxo Bank A/S.

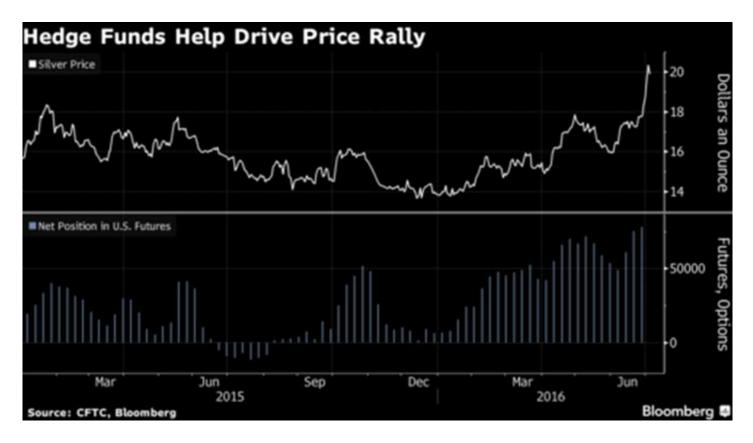


A weaker yuan and "strong momentum has attracted Chinese day traders to silver as the next big thing," Ole Hansen, an analyst at Saxo Bank, said by e-mail on Tuesday. "While it is unlikely to dictate the overall direction of the market we should be getting used to higher volatility, especially during Asian hours, as long as this interest to trade remains elevated."

While hedge funds have been partly behind silver's surge in 2016, the recent jump is reminiscent of China's speculative frenzy in commodities earlier this year, Hansen said. After retail investors drove up prices of iron ore to steel rebar, a trading clampdown by regulators sent them falling again. A similar collapse probably won't happen to silver as it's more globally traded commodity, he said.

Aggregate open interest in silver futures, or the number of outstanding contracts, has dropped 13 percent since June 29 on the Shanghai Futures Exchange. At the same time, trading volume increased, reaching the highest since August on Tuesday.

07/15/2016



Investors have <u>poured</u> money into precious metals this year as concerns about the U.K.'s decision to leave the European Union and low U.S. interest rates boosted demand for a haven. Money managers are holding a record bullish bet on Comex silver futures, U.S. government data show.

John Lee, CFA Executive Chairman, Prophecy Development Corp. jlee@prophecydev.com

John Lee, CFA is an accredited investor with over 2 decades of investing experience in metals and mining equities. Mr. Lee joined Prophecy Development Corp (www.prophecydev.com) in 2009 as the Company's Chairman. Under John Lee's leadership, Prophecy raised over \$100 million through the Toronto Stock Exchange and acquired a portfolio of silver assets in Bolivia, coal assets in Mongolia, and a Titanium project in Canada. John Lee is a Rice University graduate with degrees in economics and engineering.



About Prophecy Development Corp.

Prophecy Development Corp. is a Toronto Stock Exchange-listed (TSX: PCY) Canadian company focusing on mining and energy projects in Mongolia, Bolivia and Canada. Further information on Prophecy can be found at www.prophecydev.com.

07/15/2016 4

Disclaimer

Information in this report does not constitute invitation or application or investment advice or service provision for sale and purchase of any stock, future, option or other financial product by Frontier Securities and its related company. This report is not the recommendation to make a specific trade and guarantee for a specific product whether it is appropriate or adequate for buyers. Also, although this presentation is prepared from the various information sources we deem reliable, we shall not guarantee their accuracies and rightness. Moreover, past performances do not suggest or guarantee for the future results. Thus, the Company shall not take responsibility for the loss out of the decision based on its content. When making a contract on trades using the information in this presentation, please consult with your business advisor, lawyer, tax & accounting advisor about investment product prices, compatibility, value or other items beforehand. Information and services in this presentation and its provision or usage shall not contradict to the applied laws and work guidelines or regulations of self regulating organization or shall not be provided in the legal frame which does not admit such information and its provision; in the legal frame natural person or legal body shall not use those information and service. Some of the products and services in this presentation may not be applied for all the legal frames or not all customers may not use. Also, the Company may change or delete information or other items in this presentation without previous notice.

FRONTIER Securities

#206, Elite Complex B, Chinggis Avenue 14, 1st khoroo Sukhbaatar district Ulaanbaatar, Mongolia

Tel: +976 7011 9999 Fax: +976 7011 1991 Email: staff@frontier.mn Web site: www.frontier.mn